


infrastructure Overview Dashboard

This dashboard shows metrics and events from the infrastructure Service on the Full Stack Observability Platform (FSO)

[Dive deeper into Infrastructure Health and Performance](#)

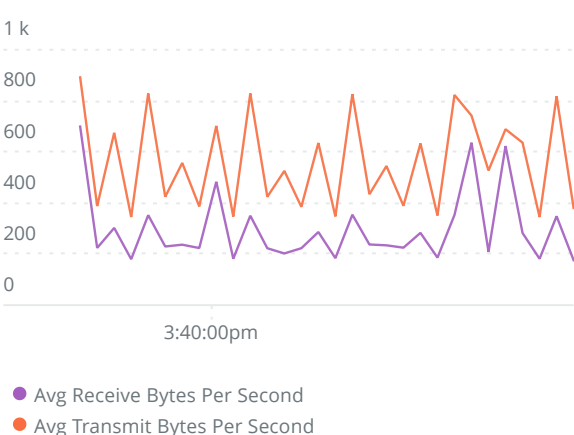
Server CPU

Since 5 minutes ago



Network I/O

Since 5 minutes ago



Memory Usage

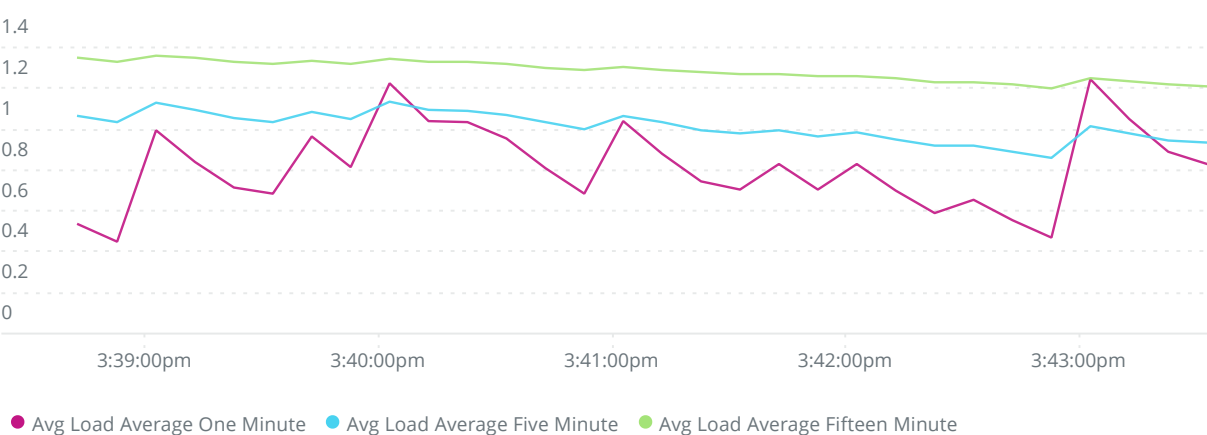
Since 5 minutes ago

888
Avg MB Used

3.17 k
Avg MB Free

System Load

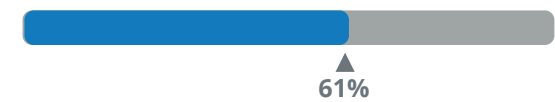
Since 5 minutes ago



Disk Utilization


Since 5 minutes ago

60.973 / 100
Percent Full

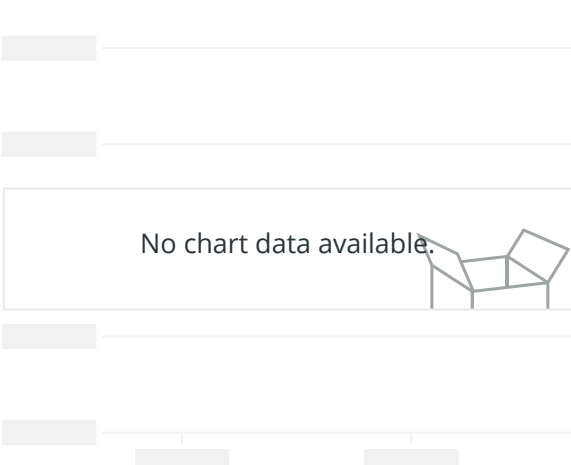


Disk I/O

Since 5 minutes ago



Critical Violations grouped by Hosts



What is the IPv6 Address of the Host

Since 5 minutes ago

IPv6 Address	Hostname	H
fe80::20c:29ff:febf...	srvmon	1
fe80::42:bbff:fe8a:b...	srvmon	1
	4053d0f1a8b4	1

5 minute Load Average grouped by Host

Since 5 minutes ago



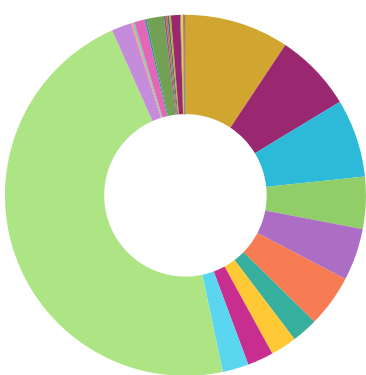
What is the IPv4 Address of the Host

Since 5 minutes ago

IPv4 Address	Hostname	H
172.17.0.1/16	srvmon	1
172.17.0.5/16	4053d0f1a8b4	1
192.168.72.142/24	srvmon	1

Process Breakdown

Since 5 minutes ago

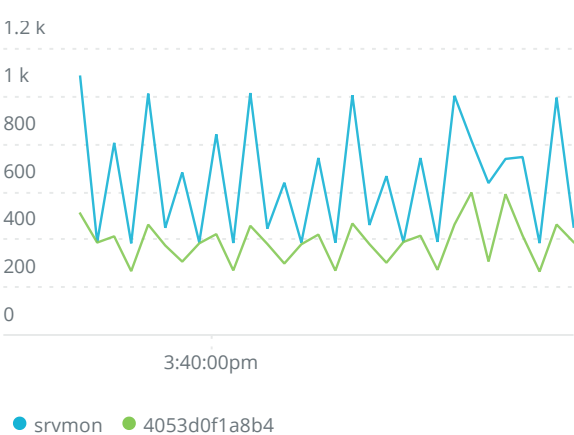


ProcessSamples (643)

Other, Count	300	46.67 %
containerd-shim, Count	60	9.33 %
sh, Count	45	7 %
sshd, Count	45	7 %
newrelic-infra-, Count	30	4.67 %
systemd, Count	30	4.67 %
newrelic-infra, Count	30	4.67 %

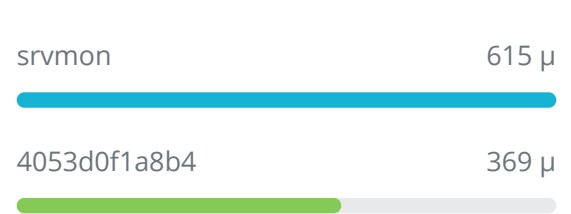
Top 5 Network Transmitters Timeseries

Since 5 minutes ago




MB/sec transmitted grouped by Hostname

Since 5 minutes ago




Top 5 CPU Average

Since 5 minutes ago



Server System Percent

Since 5 minutes ago



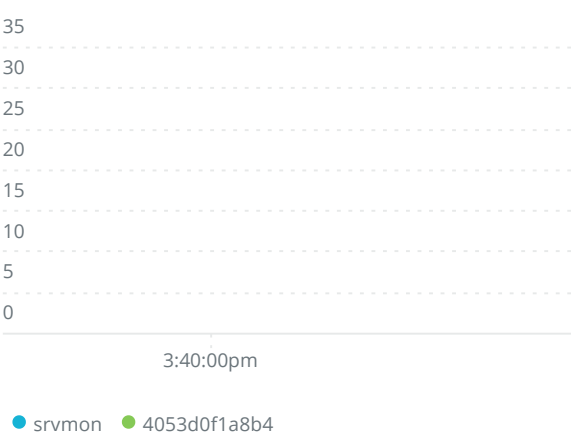
Received Packets

Since 5 minutes ago compared with 1 hour ago

177 ▲ 17700 %
Packets Per Second


Top 5 Disk Consumers Timeseries

Since 5 minutes ago



Infrastructure Events by Hosts

Since 5 minutes ago



Top 5 Memory Utilization

Since 5 minutes ago

Hostname	Pct Used
srvmon	21.899
4053d0f1a8b4	21.898

Top 5 CPU Timeseries

Since 5 minutes ago

