

PALMORA GROUP HR DASHBOARD

Total Number of Employees

946

Total Salary

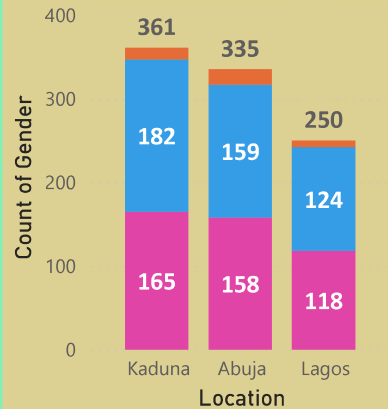
\$69.72M

Average Salary

\$73.7K

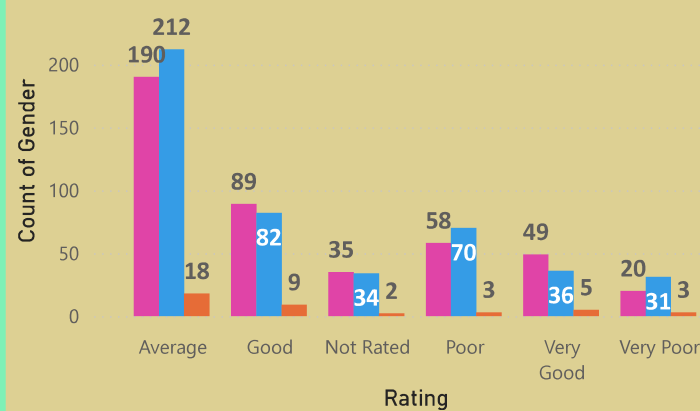
Gender Distribution by Region

Gender Female Male Undisclose

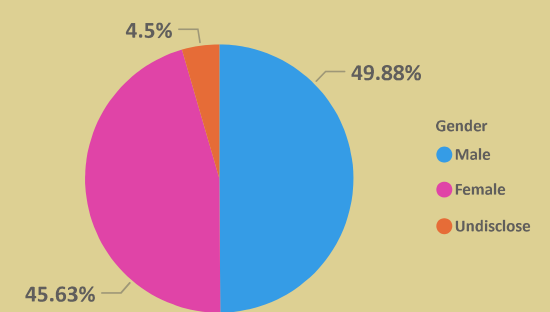


Rating By Gender

Gender Female Male Undisclose

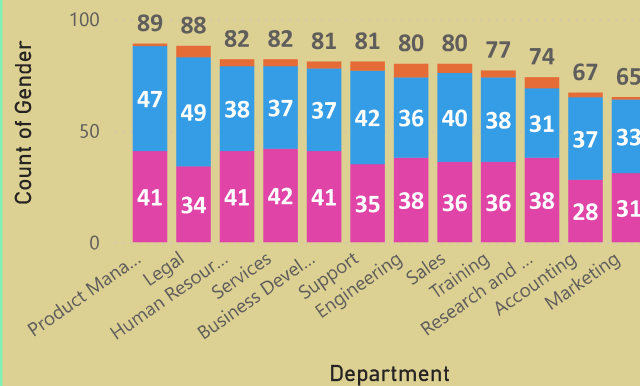


Salary by Gender



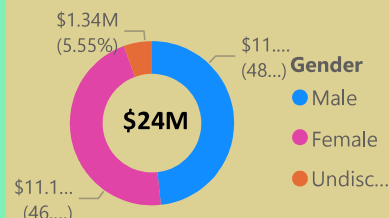
Gender Distribution by Department

Gender Female Male Undisclose

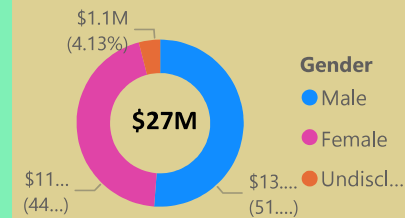


Sum of Salary by Gender Across different Regions

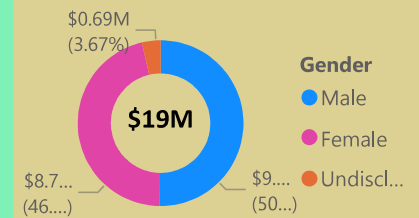
Abuja

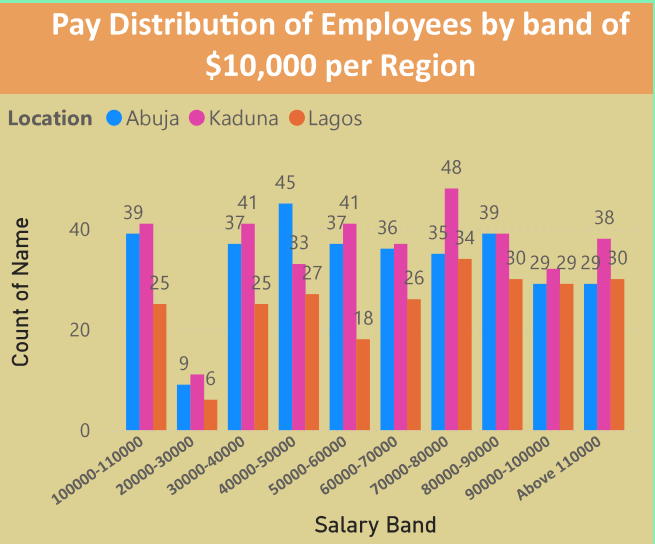
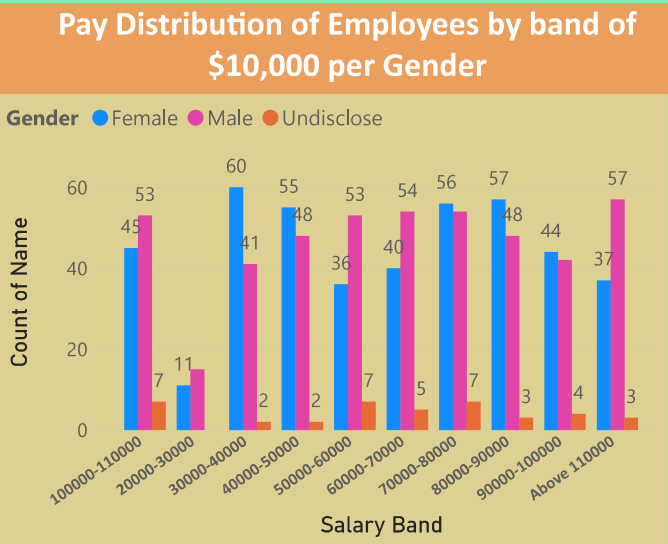
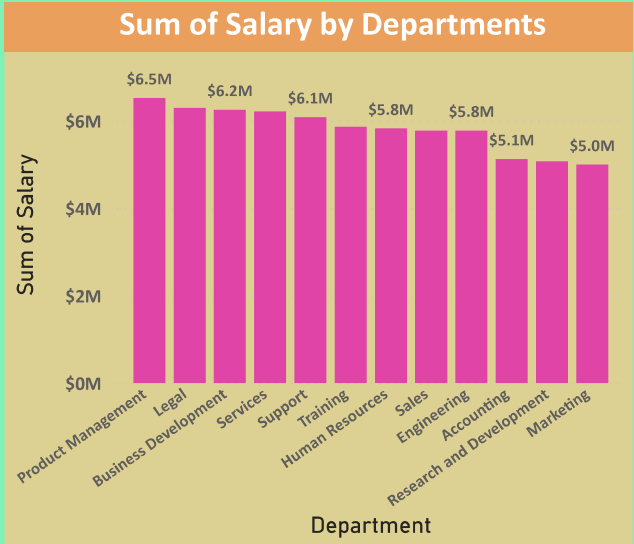


Kaduna



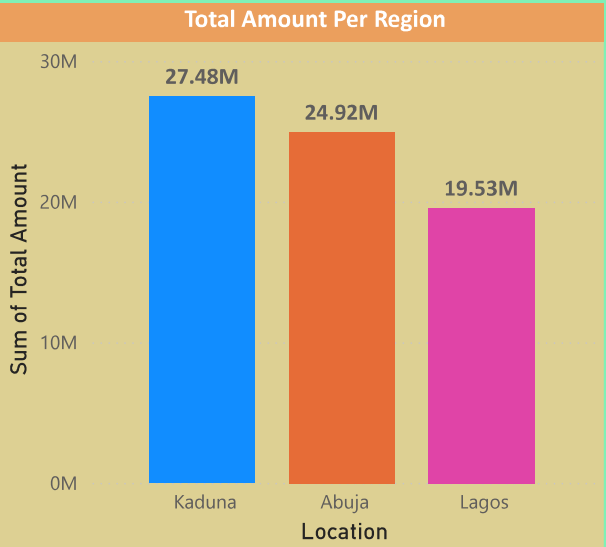
Lagos





Matrix Showing Bonus Amounts and Total Amount per Employee

Name	Sum of Salary	Sum of Bonus Amount	Sum of Total Amount
Abbie Tann	116520	5,826.00	122,346.00
Abigael Basire	123240	2,834.52	126,074.52
Abramo Labbez	77000	2,541.00	79,541.00
Abran Danielsky	32720	1,145.20	33,865.20
Addi Studdeard	145000	1,087.50	146,087.50
Addia Penwright	28130	562.60	28,692.60
Addy Pimblett	66460	2,126.72	68,586.72
Adela Dowsett	95020	2,660.56	97,680.56
Adelina Cheeseman	45510	3,458.76	48,968.76
Adella Hartshorne	82320	3,333.96	85,653.96
Adey Ryal	32500	682.50	33,182.50
Adi Seawright	48590	242.95	48,832.95
Total	69723670	2,199,279.30	71,922,949.30



Company-wide total Amount (\$)

71.92M

Employees Average Amount (\$)

76.03K