



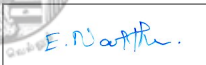



TAMIL NADU PUBLIC SERVICE COMMISSION

TNPSC Road, Park Town, Chennai – 600 003.

MEMORANDUM OF ADMISSION (HALL TICKET)

You are provisionally admitted to the Preliminary Examination (Objective Type)(OMR Mode) to the posts included in Combined Civil Services Examination-I (Group-I Services)

Name of the Candidate	NARMATHA E		 NARMATHA E 27-04-2024
Register Number	3401002102		
Application Number	2404213833		
Father's Name	P ELUMALAI		
Address of the Candidate	SAKTHI NAGAR, EMAPPER, KALLAKURICHI, PIN - 606202		
Examination Centre	Kallakurichi (3401)		
Name and address of the Examination Centre and venue	Hall No: 002 AKT ACADEMY MATRIC HR SEC SCHOOL, NEELAMANGALAM KALLAKURICHI, Kallakurichi Taluk & District, Landmark: AKT PETROL BUNK OPPOSITE Pincode: 606213 Phone No: 04151-223963 223964		
Subject (Objective Type)		Date and Time of Examination	Signature of the Room Invigilator (**)
General Studies (Code No.003) (Degree Standard) and Aptitude & Mental Ability Test (SSLC Standard)		13.07.2024 FN 09.30 A.M. to 12.30 P.M.	
<p>Note:</p> <p>(*) Scan the above QR code with any QR code reader app to help you to locate the examination venue in Google map The venue QR code is solely for the purpose of providing supportive information regarding venue location. The candidate is therefore advised to verify and ensure the correctness of the location from the address mentioned in the Hall Ticket.</p> <p>(**) The Room Invigilator shall sign in the space above duly certifying that the Room Invigilator has personally verified the identity of the candidate and confirm that the individual appearing for the examination is the one whose photograph is printed in this Memorandum of Admission (Hall Ticket).</p>			 (K.Pandiyan) Under Secretary

READ THE FOLLOWING IMPORTANT INSTRUCTIONS CAREFULLY FOR STRICT COMPLIANCE:

I. The candidate should use only **BLACK INK Ball Point pen**.

II. TIME SCHEDULE

Reporting Time	08.30 AM
Grace time up to	09.00 AM
Exam Commencement Time	09.30 AM

1. The candidate is advised to be present in the examination venue at **08.30 AM** without fail. The Candidate must sit in the place allotted to him/her after checking the name, register number and photo as pasted on the table. **The OMR Answer Sheet will be**

supplied to the candidate at 9.00 AM. Instructions regarding filling up of OMR answer sheets will be given in the examination hall at 9.00 AM.

2. No candidate will be allowed to enter into the examination hall after 09.00 AM and leave the Examination Hall before 12.45 PM.
3. The Candidate shall be present at the examination venue with the memorandum of admission (hall ticket) downloaded from the Commission's website, failing which, he/she shall not be allowed to write the examination. The Candidate shall also bring a original / photocopy of his/her Aadhaar card / Passport / Driving Licence / Permanent Account Number (PAN) card / Voter ID card.

III. SIGNATURE AND PHOTO

1. The Candidate shall affix his/her signature at two designated places in the OMR answer sheet. One signature shall be affixed after having read the instructions therein, before the commencement of the examination and the other signature shall be affixed, after the conclusion of the examination.
2. The Candidate shall affix his/her left hand thumb impression in the appropriate box provided in the OMR answer sheet, after the examination is over. In respect of Differently Abled Candidates, if they are unable to affix thumb impression, the column may be left blank. (Refer para 16 C to F of the instructions to Applicants).
3. If the photograph of the candidate in the memorandum of admission (hall ticket) is not printed or not clear or does not match with candidate's appearance, he/she should furnish a separate photograph affixed on a plain paper, along with his/her name, address, register number and signature along with a copy of the memorandum of admission (hall ticket) and a copy of Aadhaar card / Passport / Driving Licence / Permanent Account Number (PAN) card / Voter ID card, to the Chief Invigilator, who shall endorse it, on verification of identity of the candidate.
4. **After checking the OMR answer sheet, and the Question Booklet for discrepancies, candidates must sign in the attendance sheet, after verifying his / her name and register number therein, duly mentioning the Question Booklet number.**
5. **Candidates must ensure that the Room Invigilator signs in the memorandum of admission (hall ticket).**

IV. QUESTION BOOKLET

1. The candidate will be supplied with Question Booklet 15 minutes before the commencement of the Examination. Before writing and shading the Question Booklet series Number in the OMR Answer Sheet, the candidate shall verify whether all the questions are printed without any omission. In case, any defect is found, it shall immediately be reported to the Room Invigilator and a replacement shall be obtained which is complete in all aspects. Correct Question Booklet series Number which is used by the candidate shall be written in the OMR answer sheet. If any defect is noticed in the Question Booklet or OMR answer sheet after the examination is started it will not be replaced.
2. Candidates must write and shade the Question Booklet series Number correctly in the bubbles provided in the OMR answer sheet. The OMR answer sheets will be evaluated based on the Question Booklet series Number shaded by the candidates in the bubbles.
3. Candidates must not tick / mark the answers in the Question Booklet. Failure to comply with this instruction will result in rejection of candidature.

V. OMR ANSWER SHEET

1. Pre-printed personalized OMR answer sheets containing photograph, name, register number, subject and examination centre and venue, date and session as mentioned in the memorandum of admission (hall ticket) will be issued in the examination room. Before using the OMR answer sheet, the photograph and the details printed on it shall be verified by the candidates. It shall be ensured that the OMR answer sheet pertains to the candidate only. If any of the details are found to be incorrect or defective in any way, it should be immediately reported to the room invigilator for replacement. **No OMR answer sheet will be replaced once started answering.**
2. Candidates must shade only one of the answer bubbles in the OMR answer sheet, for each question. In case more than one bubble is shaded for a particular question, that answer shall be treated as wrong answer even if one of the bubbles shaded happens to be correct.
3. All the answer bubbles should be correctly shaded as illustrated on page 2 of the OMR answer sheet. Option **[E]** should be shaded mandatorily, if the answer is not known to the candidate. The total number of [A]s, [B]s, [C]s, [D]s and [E]s shaded as answers should be written in the boxes and the corresponding bubbles should be shaded by the candidate against Section III of Part II of the OMR answer sheet. The total number of [A]s + [B]s + [C]s + [D]s + [E]s shaded should be equal to the total number of questions printed in the Question Booklet.
4. The room invigilator shall fill in Section IV of Part II, the number of As, Bs, Cs, Ds and Es, as shaded by the candidate in Section III (b) of the OMR answer sheet. Both the Invigilator and the candidate must sign below this entry after the examination is over. Fifteen

(15) minutes extra time shall be given after the examination exclusively for this activity. Only upon completion of these procedures, candidates shall be permitted to leave the examination room.

VI. INVALIDATION OF OMR ANSWER SHEET (Penalty for violation of Commission's Instructions in the Objective type examination):

1. Answer sheet will be invalidated if other than black ink ball point pen is used for shading.
2. In case of non-personalized OMR answer sheet, if the register number is not written in the space provided for it.
3. The answers are not shaded as per the correct method illustrated on page 2 of the OMR answer sheet.
4. If the Barcode / OMR-track printed on page 1 of the OMR answer sheet is tampered with.
5. OMR answer sheet is not signed by the candidate at all the required places.
6. Required particulars in the OMR answer sheet have not been filled up.
7. Wrongly seated in the place of other candidates and/or written the examination using the OMR answer sheet of other candidates.
8. If any irrelevant / impertinent remarks amounting to disclosure of identity is found in the OMR answer sheet upon physical verification.
9. The Question Booklet number should be written and the corresponding bubbles should be shaded. The Question Booklet number shaded by the candidate in the bubble will be treated as final. The OMR answer sheet will be invalidated even if correct Question Booklet number is written but the bubbles for question booklet number are either not shaded or shaded -
 - Incorrectly
 - Improperly
 - In-multiple
 - Out of Question Booklet number series printed (i.e not in range of Question Booklet number series)
 - One or more bubbles left blank
 - Other number than the one printed in Question Booklet supplied to the candidate
10. If either part I or part II or both of OMR answer sheet is crossed out.

VII. DEDUCTION OF MARKS

1. In case of non-personalised OMR answer sheet, two marks (2) will be deducted for writing the register number incorrectly.
2. In case number of [A]s, [B]s, [C]s, [D]s and [E]s count wrongly mentioned/not shaded/ incorrectly shaded by the candidate in the Part-II of the OMR answer sheet, two (2) marks will be deducted from the total marks obtained by the candidate.
3. If the Question Booklet Number is not written or partially written in the space provided, **FIVE (5) MARKS** will be deducted from the total marks obtained by the candidate.
4. Two (2) marks will be deducted from the total marks obtained by the candidates for not affixing their left hand Thumb Impression in the space provided. **Hence, the candidate must ensure that the Thumb Impression is clearly visible** (Differently Abled candidates who are unable to affix the Thumb Impression are exempted.)
5. If none of the answer bubbles is shaded for even one question, 2 marks will be deducted from the total marks obtained by the candidates.

VIII. INVALIDATION OF THE OMR ANSWER SHEET AND DEBARMENT (Penalty for violation of Commission's Instructions in the Objective type examination):

1. Consulting with / copying from another candidate(s) in the examination hall.
2. Permitting others to copy from his/her OMR answer sheet.
3. Copying from books or notes which are printed / typewritten / hand written, etc.
4. Seeking the help / assistance of any official / hall supervisor in answering questions in examination hall.
5. Possession of electronic devices such as cellular phones, smart watches and rings with in-built memory notes, all forms of Bluetooth devices, communication chip, other electronic devices and non-electronic devices such as P&G Design Data Book, books, notes, handbags, other non-permitted materials, etc.
6. Taking away the whole or part of any used / unused OMR answer sheet from the examination hall without handing it over to the room invigilator.
7. Tampering with the Barcode / OMR-track printed on page 1 of the OMR answer sheet.

IX. CRIMINAL ACTION (Penalty for violation of Commission's Instructions in the Objective type examination):

1. Misbehaviour and indiscipline in the examination hall. (Refer Para 17[A](XV) of Instructions to Applicants)
2. Indulging in any type of malpractice, including impersonation and resorting to unfair means within the examination hall or outside will lead to debarment for any period deemed fit by the Commission, besides initiation of criminal action.

X. OTHER INSTRUCTIONS

1. Candidates must appear for the examination at the venue he/she has been allotted and mentioned in this memorandum of admission (hall ticket). Change of venue will not be permitted.
2. Candidates should read and follow the instructions given under paragraph No.17 of the **INSTRUCTIONS TO APPLICANTS** (Instructions to candidates to be followed while appearing for written examinations conducted by the Commission), which is available on the Commission's website, viz, www.tnpsc.gov.in / www.tnpscexams.in and the instructions given on page 2 of the OMR Answer sheet. These instructions should be followed scrupulously.
3. Parents and others who accompany the candidates will not be permitted inside the examination venue.
4. **Violation of instructions given in the "Instructions to Applicants" made available on the Commission's website / Question Booklet / OMR Answer Sheet / Memorandum of Admission (Hall Ticket) / Notification shall result in Rejection of Application / Invalidation of OMR answer Sheet / Debarment or any other penalty as to be decided by the Commission.**
5. **The memorandum of admission(Hall Ticket) should be preserved carefully and retained permanently. The memorandum of admission (Hall Ticket) should be produced if shortlisted for the next stage of selection / whenever sought for by the Commission. The memorandum of admission(Hall Ticket) may also be photocopied, as a precaution, after the exam is over. No duplicate memorandum of admission (hall ticket) will be issued later.**
6. **Mere issuance of the Memorandum of Admission (Hall Ticket) does not confer any right to be eligible for this recruitment. The candidature is purely provisional and is liable to be cancelled at any stage of recruitment by the Commission if a wrong claim or violation of rules or instructions is confirmed.**
7. **If the instructions given in Notification / Memorandum of admission (Hall Ticket) / Instructions to Applicants is contrary, with reference to instructions to candidate for attending Written examination the instructions given in notification is final.**
8. **The candidates are instructed to cooperate with the videographer and display clear visuals of their Face and Register Number either on table or through Hall Ticket as and when the videographer comes to the table for taking visuals.**

WARNING

- All the recruitments conducted by The Tamil Nadu Public Service Commission are purely merit based.
- The Tamil Nadu Public Service Commission hereby cautions the candidates against touts and agents who may cheat by making false promises of securing job through unfair means.
- The Tamil Nadu Public Service Commission shall not be responsible or liable for any loss that may be caused to any applicant on account of indulging in any sort of dealing with such unscrupulous elements.

CONTROLLER OF EXAMINATIONS**Contact Numbers:**

Grievance Redressal Call Center: 044-69097777, 044-25300338, 044-25300339, 044-25300340.

Toll free No: 1800 419 0958.