

RANK OF > THAN 1MONTH LDR

RANK 01 MDI HO	
1	HO_CLAIMS
2	SAIL
3	CRM

RANK 02 Main	
1	IBA
2	KOLKATA
3	SURAT
4	BARODA
5	CHENNAI
6	DELHI
7	MUMBAI
8	AHMEDABAD
9	PUNE
10	NAGPUR

RANK 03 Other	
1	ASANSOL
2	AMRAVATI
3	NANDED
4	KOLHAPUR
5	CA POLICIES
6	AURANGABAD
7	BANGALORE
8	BHOPAL
9	INDORE
10	KOCHI
11	COIMBATORE
12	PATNA
13	NASHIK
14	HYDERABAD
15	MOHALI
16	GOA
17	LUCKNOW
18	DEHRADUN

RANK OF > 1 MONTH DOA

RANK 01 MDI HO	
1	SAIL
2	HO_CLAIMS
3	CRM

RANK 02 Main	
1	IBA
2	SURAT
3	KOLKATA
4	CHENNAI
5	BARODA
6	AHMEDABAD
7	MUMBAI
8	PUNE
9	DELHI
10	NAGPUR

RANK 03 Other	
1	CA POLICIES
2	PATNA
3	COIMBATORE
4	SATARA
5	BANGALORE
6	INDORE
7	BHOPAL
8	KOLHAPUR
9	AURANGABAD
10	KOCHI
11	NASHIK
12	HYDERABAD
13	NANDED
14	MOHALI
15	GOA
16	AMRAVATI
17	ASANSOL
18	RAIPUR
19	DEHRADUN

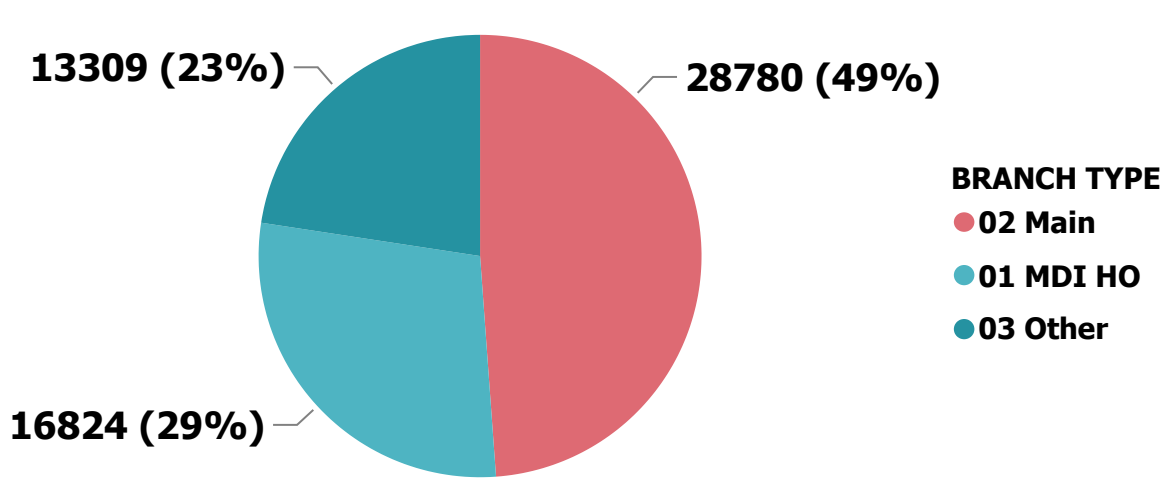
RANK OF > 3 MONTH FIRST INTIMATION

RANK 01 MDI HO	
1	SAIL
2	HO_CLAIMS
3	CRM

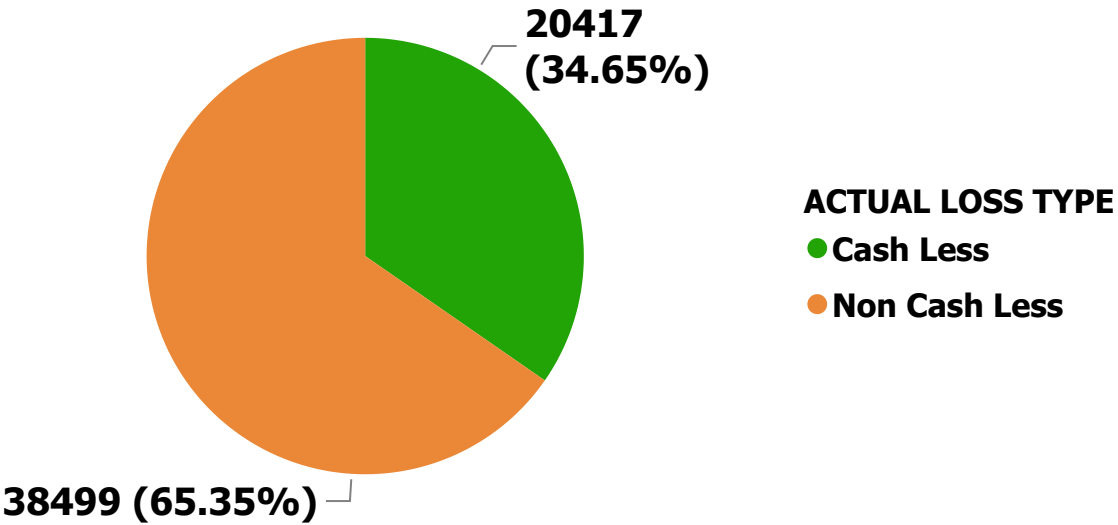
RANK 02 Main	
1	IBA
2	SURAT
3	BARODA
4	AHMEDABAD
5	KOLKATA
6	CHENNAI
7	DELHI
8	MUMBAI
9	PUNE
10	NAGPUR

RANK 03 Other	
1	AMRAVATI
2	BANGALORE
3	KOLHAPUR
4	AURANGABAD
5	BHOPAL
6	CA POLICIES
7	NANDED
8	COIMBATORE
9	KOCHI
10	GOA
11	HYDERABAD
12	INDORE
13	PATNA
14	ASANSOL
15	NASHIK
16	RAIPUR
17	JAIPUR
18	DEHRADUN
19	RANCHI

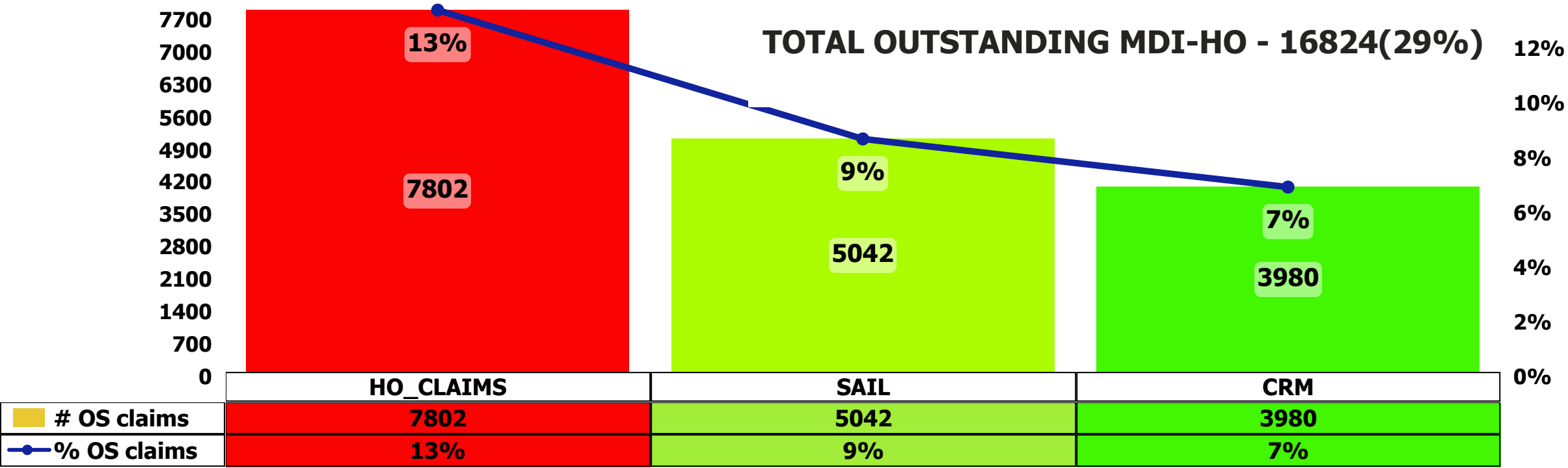
TOTAL OS OF SERVICING BRANCHES



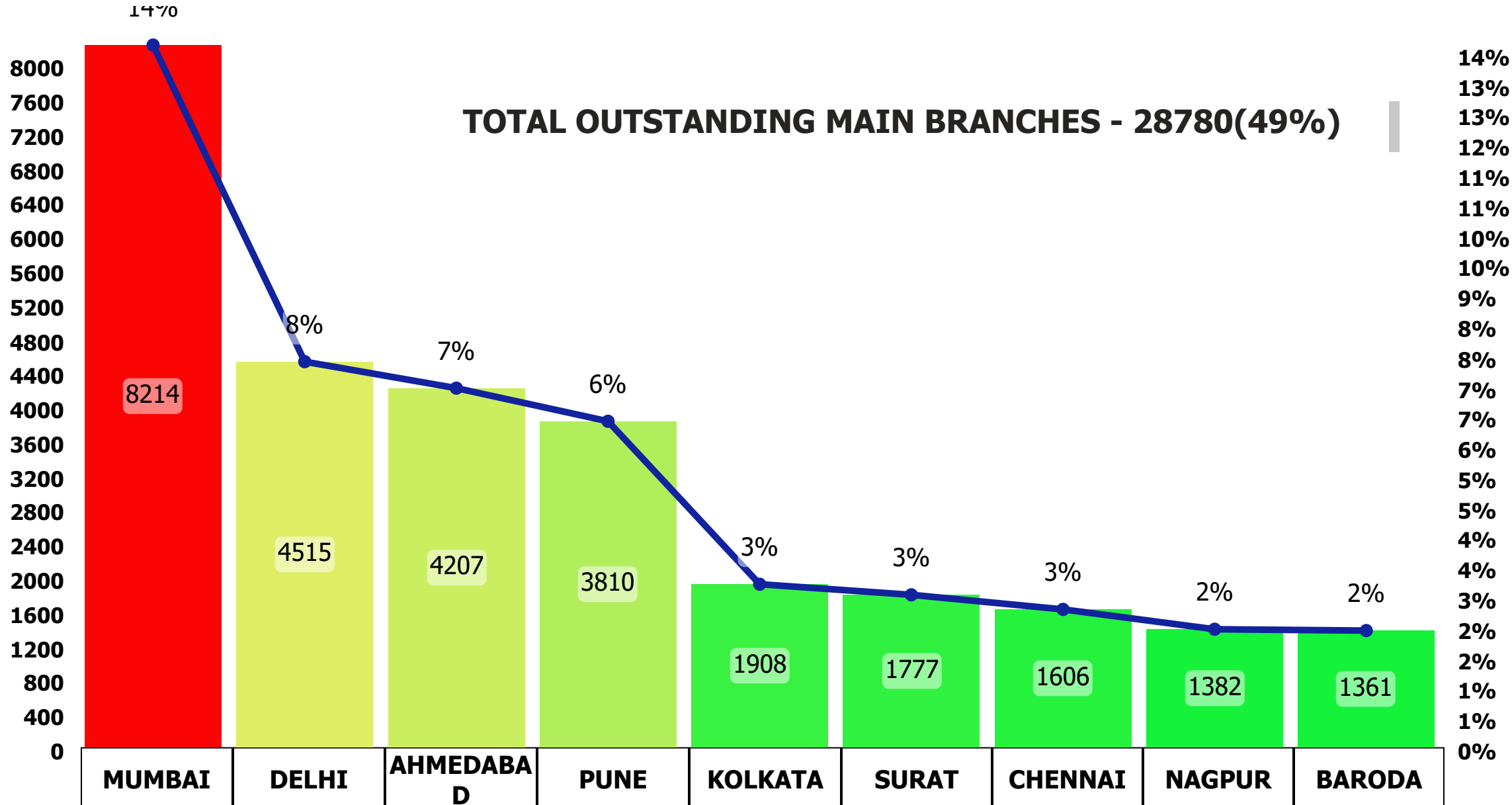
OUTSTANDING CLAIMS BY ACTUAL LOSS TYPE



TOTAL OS OF MDI-HO



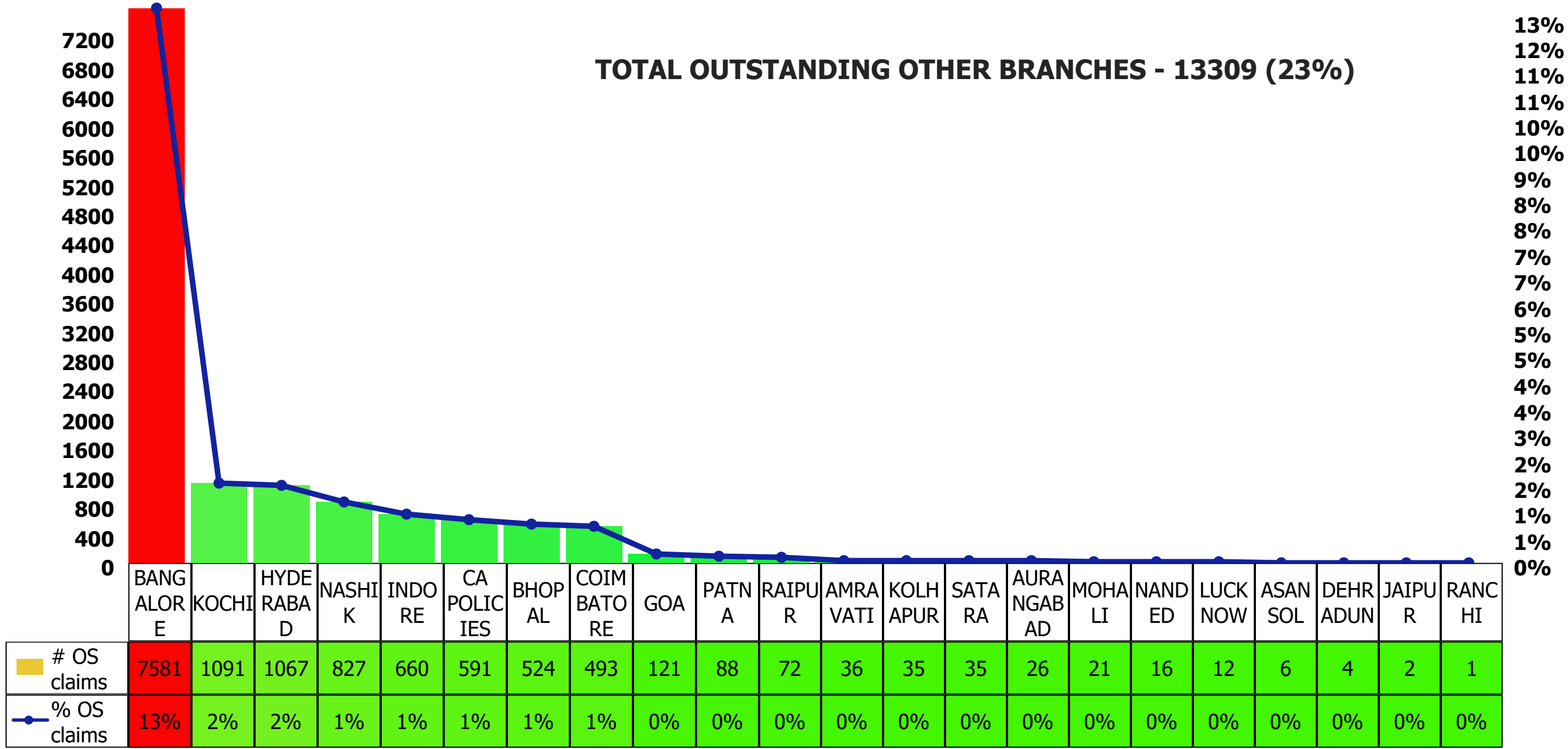
# TOTAL OS OF MAIN BRANCH



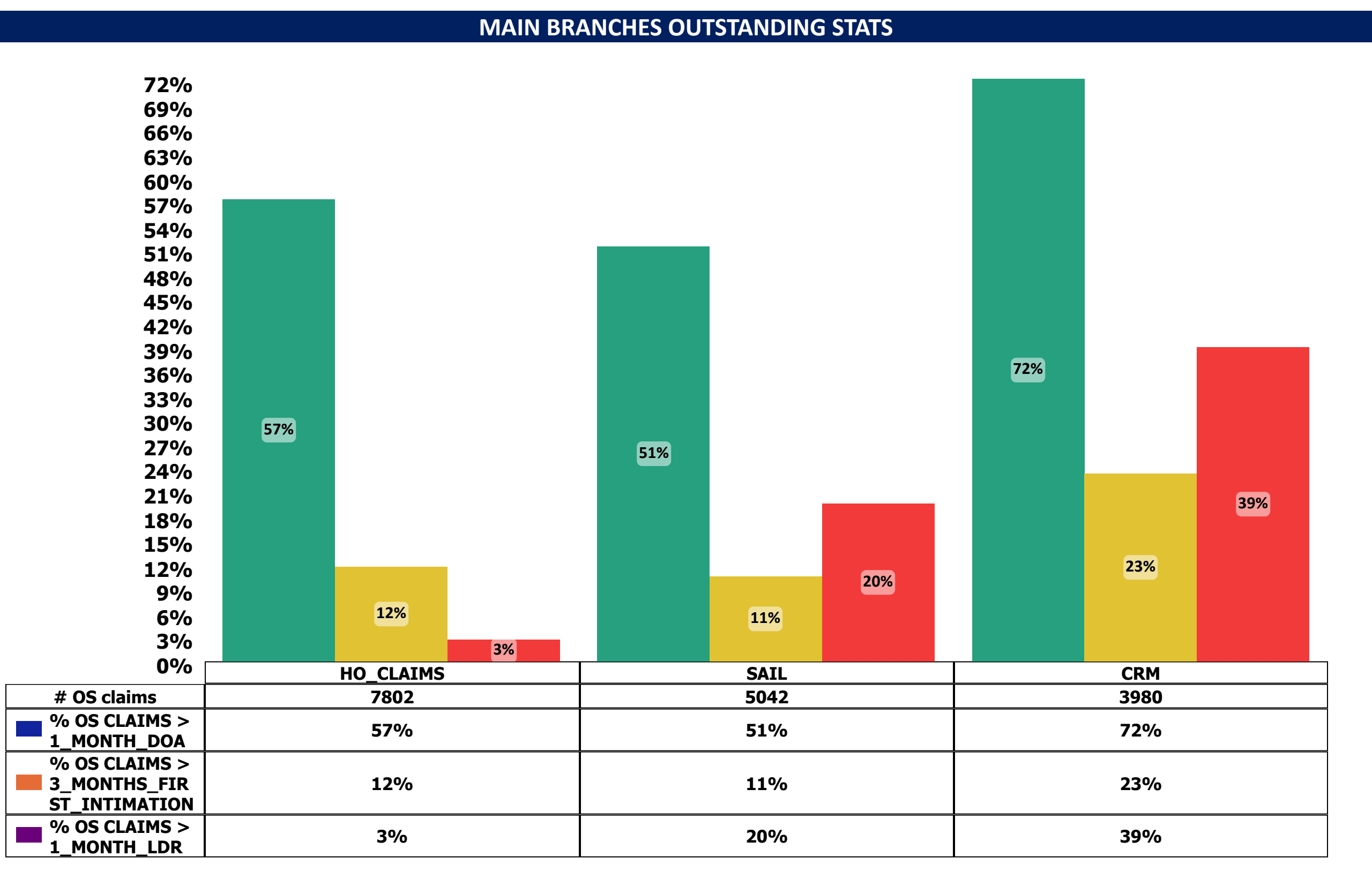
# OS claims	8214	4515	4207	3810	1908	1777	1606	1382	1361
% OS claims	14%	8%	7%	6%	3%	3%	3%	2%	2%

TOTAL OS OF OTHER BRANCHES

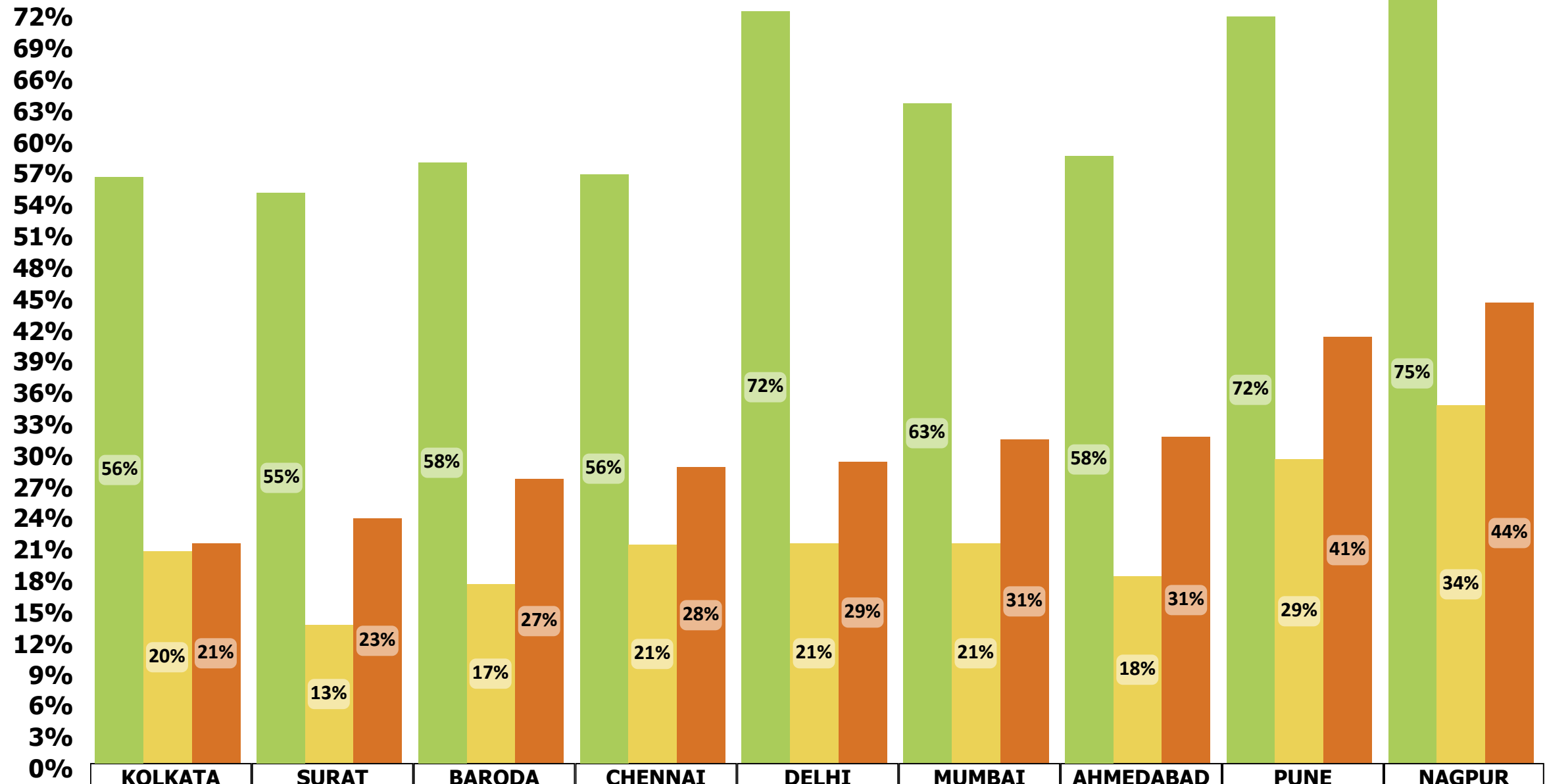
TOTAL OUTSTANDING OTHER BRANCHES - 13309 (23%)



Branch Type	# OS Claims	% OS Claims	% Cumulative OS Claims	# OS Claims > 1_Month_DOA	% OS Claims > 1_Month_DOA	Rank on % OS Claims > 1_Month_DOA	# OS Claims > 1_Month_LDR	% OS Claims > 1_Month_LDR	Rank on % OS Claims > 1_Month_LDR	# OS Claims > 3_Months_First_Intimation	% OS Claims > 3_Months_First_Intimation	Rank on % OS Claims > 3_Months_First_Intimation
01 MDI HO	16824	28.5...	28.56%	9928	60%	3	2747	20%	3	2371	15%	3
01-HO_CLAIMS	7802	13.24...	13.24%	4466	57%	2	207	3%	1	916	12%	2
02-SAIL	5042	8.56%	21.80%	2592	51%	1	988	20%	2	530	11%	1
03-CRM	3980	6.76%	28.56%	2870	72%	3	1552	39%	3	925	23%	3
02 Main	28780	48.8...	77.41%	18384	63%	10	8974	31%	10	6196	22%	10
01-MUMBAI	8214	13.94...	42.50%	5190	63%	7	2546	31%	7	1723	21%	8
02-DELHI	4515	7.66%	50.16%	3254	72%	9	1304	29%	6	947	21%	7
03-AHMEDABAD	4207	7.14%	57.30%	2448	58%	6	1315	31%	8	753	18%	4
04-PUNE	3810	6.47%	63.77%	2727	72%	8	1555	41%	9	1108	29%	9
05-KOLKATA	1908	3.24%	67.01%	1071	56%	3	401	21%	2	386	20%	5
06-SURAT	1777	3.02%	70.03%	972	55%	2	417	23%	3	235	13%	2
07-CHENNAI	1606	2.73%	72.75%	906	56%	4	456	28%	5	336	21%	6
08-NAGPUR	1382	2.35%	75.10%	1033	75%	10	609	44%	10	474	34%	10
09-BARODA	1361	2.31%	77.41%	783	58%	5	371	27%	4	234	17%	3
10-IBA			77.41%			1			1			1
03 Other	13309	22.5...	100.00%	8948	76%	19	4204	39%	18	2211	30%	19
01-BANGALORE	7581	12.87...	90.28%	5034	66%	5	2119	28%	7	801	11%	2
02-KOCHI	1091	1.85%	92.13%	777	71%	10	397	36%	10	258	24%	9
03-HYDERABAD	1067	1.81%	93.94%	790	74%	12	442	41%	14	263	25%	11
04-NASHIK	827	1.40%	95.34%	589	71%	11	339	41%	13	283	34%	15
05-INDORE	660	1.12%	96.46%	440	67%	6	214	32%	9	198	30%	12
06-CA POLICIES	591	1.00%	97.47%	299	51%	1	156	26%	5	94	16%	6
07-BHOPAL	524	0.89%	98.36%	358	68%	7	168	32%	8	83	16%	5
08-COIMBATORE	493	0.84%	99.19%	308	62%	3	184	37%	11	108	22%	8
09-GOA	121	0.21%	99.40%	96	79%	15	53	44%	16	29	24%	10
10-PATNA	88	0.15%	99.55%	51	58%	2	36	41%	12	29	33%	13
11-RAIPUR	72	0.12%	99.67%	61	85%	18	42	58%	17	27	38%	16
12-AMRAVATI	36	0.06%	99.73%	29	81%	16	5	14%	2	3	8%	1
13-KOLHAPUR	35	0.06%	99.79%	24	69%	8	9	26%	4	5	14%	3
13-SATARA	35	0.06%	99.85%	22	63%	4	9	26%	4	5	14%	3
14-AURANGABAD	26	0.04%	99.89%	18	69%	9	7	27%	6	4	15%	4
15-MOHALI	21	0.04%	99.93%	16	76%	14	9	43%	15	7	33%	14
16-NANDED	16	0.03%	99.96%	12	75%	13	4	25%	3	3	19%	7
17-LUCKNOW	12	0.02%	99.98%	12	100%	19	7	58%	17	4	33%	14
18-ASANSOL	6	0.01%	99.99%	5	83%	17			1	2	33%	14
19-DEHRADUN	4	0.01%	99.99%	4	100%	19	4	100%	18	3	75%	18
20-JAIPUR	2	0.00%	100.00%	2	100%	19			1	1	50%	17
21-RANCHI	1	0.00%	100.00%	1	100%	19			1	1	100%	19
Total	58913	100....	100.00%	37260	71%	19	15925	35%	18	10778	27%	19



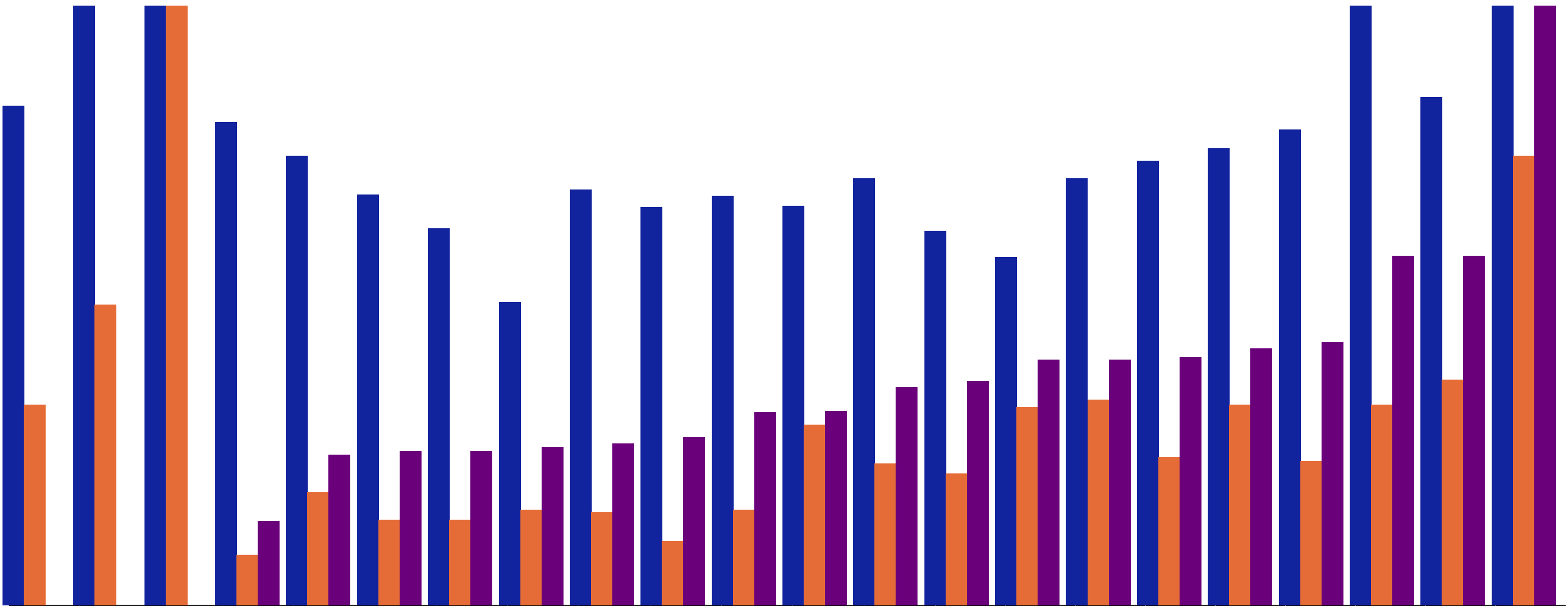
MAIN BRANCHES OUTSTANDING STATS



	KOLKATA	SURAT	BARODA	CHENNAI	DELHI	MUMBAI	AHMEDABAD	PUNE	NAGPUR
# OS claims	1908	1777	1361	1606	4515	8214	4207	3810	1382
% OS CLAIMS > 1_MONTH_DOA	56%	55%	58%	56%	72%	63%	58%	72%	75%
% OS CLAIMS > 3_MONTHS_FIRST_INTIMATION	20%	13%	17%	21%	21%	21%	18%	29%	34%
% OS CLAIMS > 1_MONTH_LDR	21%	23%	27%	28%	29%	31%	31%	41%	44%

OTHER BRANCHES OUTSTANDING STATS

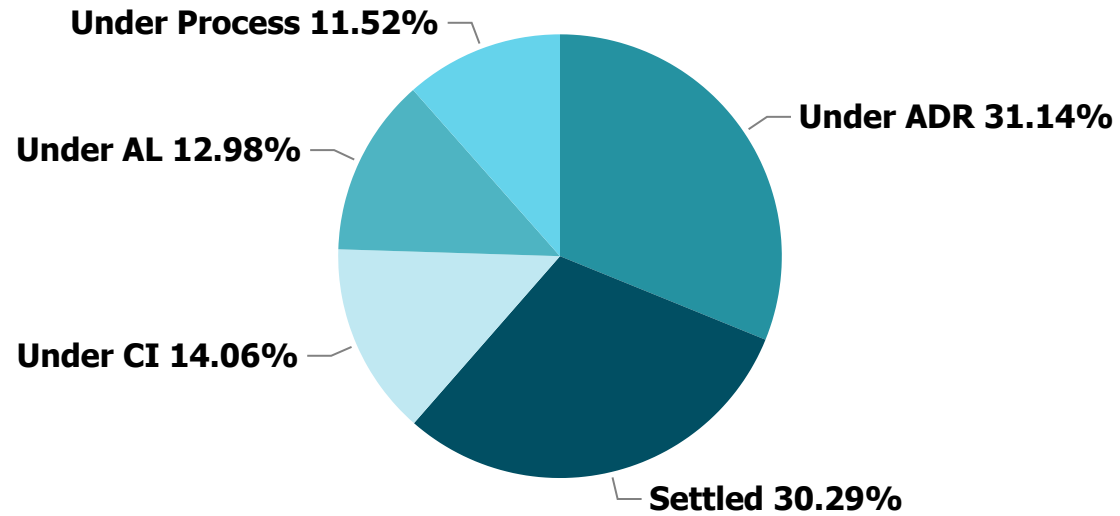
95%  
90%  
85%  
80%  
75%  
70%  
65%  
60%  
55%  
50%  
45%  
40%  
35%  
30%  
25%  
20%  
15%  
10%  
5%  
0%



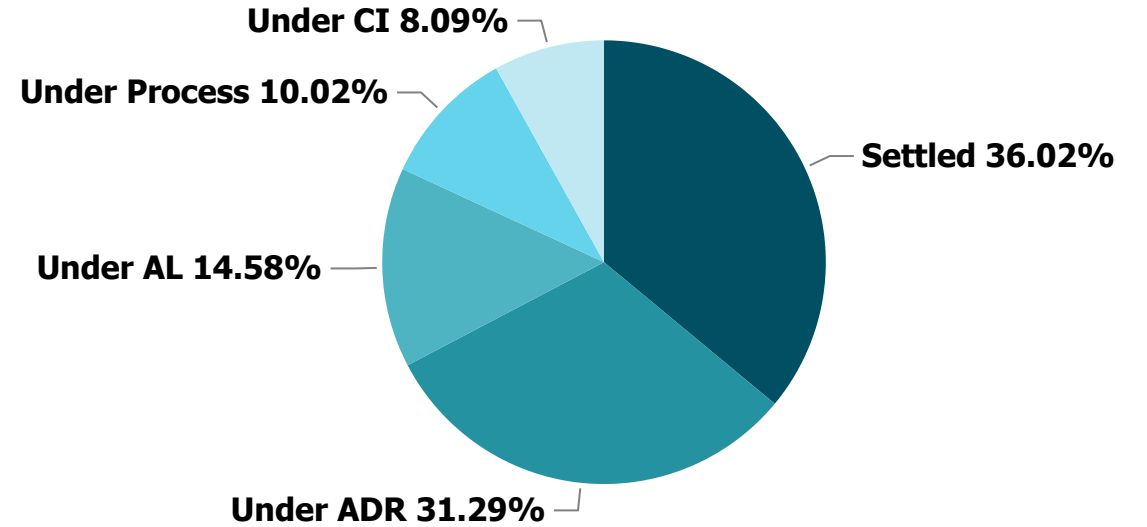
	ASAN SOL	JAIPUR	RANCHI	AMRAVATI	NANDED	KOLHAPUR	SATARA	CAPOLICIES	AURANGABAD	BANGALORE	BHOPAL	INDORE	KOCHI	COIMBATORE	PATNA	NASHIK	HYDERABAD	MOHALI	GOA	LUCKNOW	RAIPUR	DEHRADUN
# OS claims	6	2	1	36	16	35	35	591	26	7581	524	660	1091	493	88	827	1067	21	121	12	72	4
% OS CLAIMS > 1_MONTH_DOA	83%	100%	100%	81%	75%	69%	63%	51%	69%	66%	68%	67%	71%	62%	58%	71%	74%	76%	79%	100%	85%	100%
% OS CLAIMS > 3_MONTHS_FIRST_INTIMATION	33%	50%	100%	8%	19%	14%	14%	16%	15%	11%	16%	30%	24%	22%	33%	34%	25%	33%	24%	33%	38%	75%
% OS CLAIMS > 1_MONTH_LDR	-	-	-	14%	25%	26%	26%	26%	27%	28%	32%	32%	36%	37%	41%	41%	41%	43%	44%	58%	58%	100%



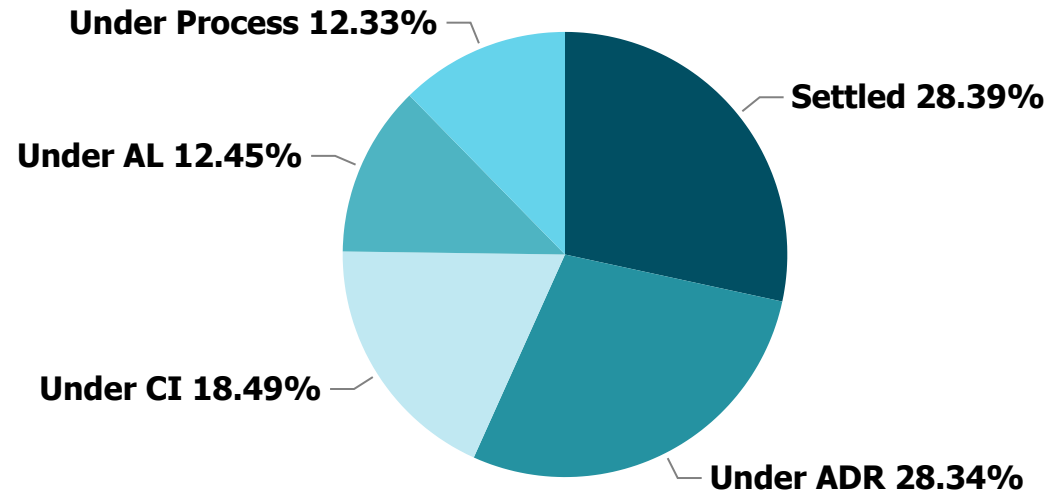
**Total Outstanding Claims by Head**



**MDI\_HO Outstanding Claims by Head**



**Main Branches Outstanding Claims by Head**



**Other Branches Outstanding Claims by Head**

