

Credit Card Transaction Report

Week_Start_Date

All

Average of Client_Num by Gender

F

M

Revenue

55.32M

Total Interest

7.84M

Amount

45M

Count

656K

Average of Client_Num by Qtr

Q4

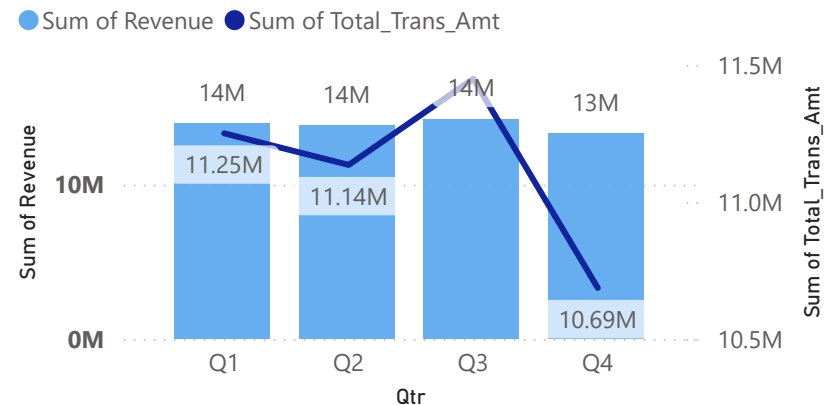
Q3

Q2

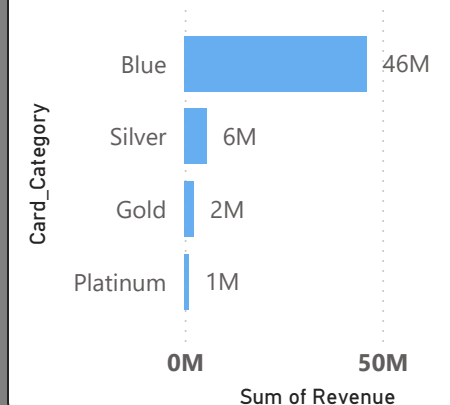
Q1

Card_Category	Sum of Revenue	Sum of Total_Trans_Amt	Sum of Interest_Earned
Blue	4,61,39,397.74	36957875	64,95,887.74
Gold	24,54,072.16	2024078	3,73,784.16
Platinum	11,35,608.05	953314	1,61,629.05
Silver	55,86,332.28	4586746	8,12,081.28
Total	5,53,15,410.23	44522013	78,43,382.23

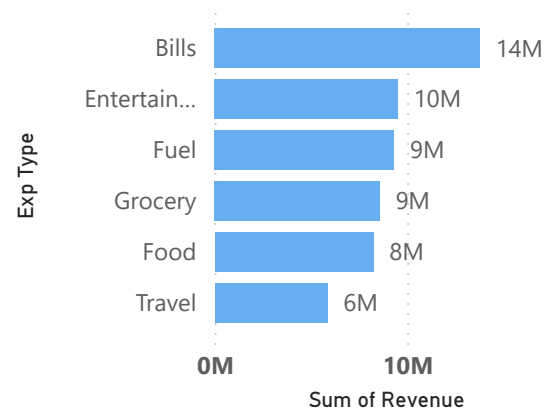
Sum of Revenue and Sum of Total_Trans_Amt by Qtr



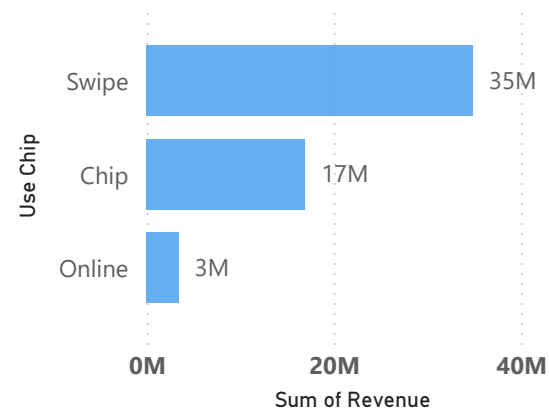
Revenue by Card Category



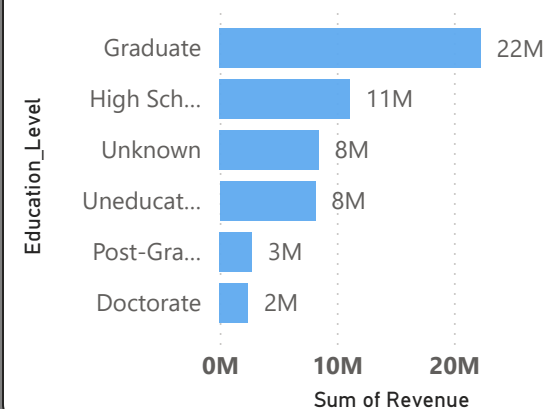
Revenue by Expenditure type



Revenue by Customer Job



Revenue by Education level



Revenue by Customer Job

