



KodeGo

WD80 Mini Project 1

ExMachina Mini Project 1 Presentation

Apply your creativity and problem solving skills in implementing the concepts in building and styling your website.

Choose from the following topics

Recipe Blog: Build a recipe blog where users can browse and search for recipes, view step-by-step instructions, and even submit their own recipes.

Personal Blog: Develop a personal blog where you can share your thoughts, stories, and interests through articles and multimedia content.

Choose from the following topics

Photography Portfolio: Showcase your photography skills by creating a portfolio website with different galleries or albums for various types of photography.

Real Estate Listings: Design a real estate website to display property listings, including details, photos, pricing, and contact information.

Choose from the following topics

Technology Review Site: Build a website where you review and rate different types of technology products, such as gadgets, apps, or software.

Art Gallery: Design an online art gallery where artists can display their artwork, along with descriptions and prices for potential buyers.

Choose from the following topics

News or Magazine Site: Develop a news or magazine-style website with different sections for various topics, articles, and multimedia content.

Online Learning Platform: Design a simple online learning platform where instructors can upload courses and students can enroll. Students can use Bootstrap to create a user-friendly interface for course listings and registration.

Choose from the following topics

Music Band Website: Create a website for a fictional music band, showcasing their albums, upcoming concerts, and band member profiles.


Charity or Nonprofit Organization: Design a website for a charity or nonprofit organization, highlighting their mission, projects, donation options, and volunteer opportunities.

Mini Project 1 Presentation -

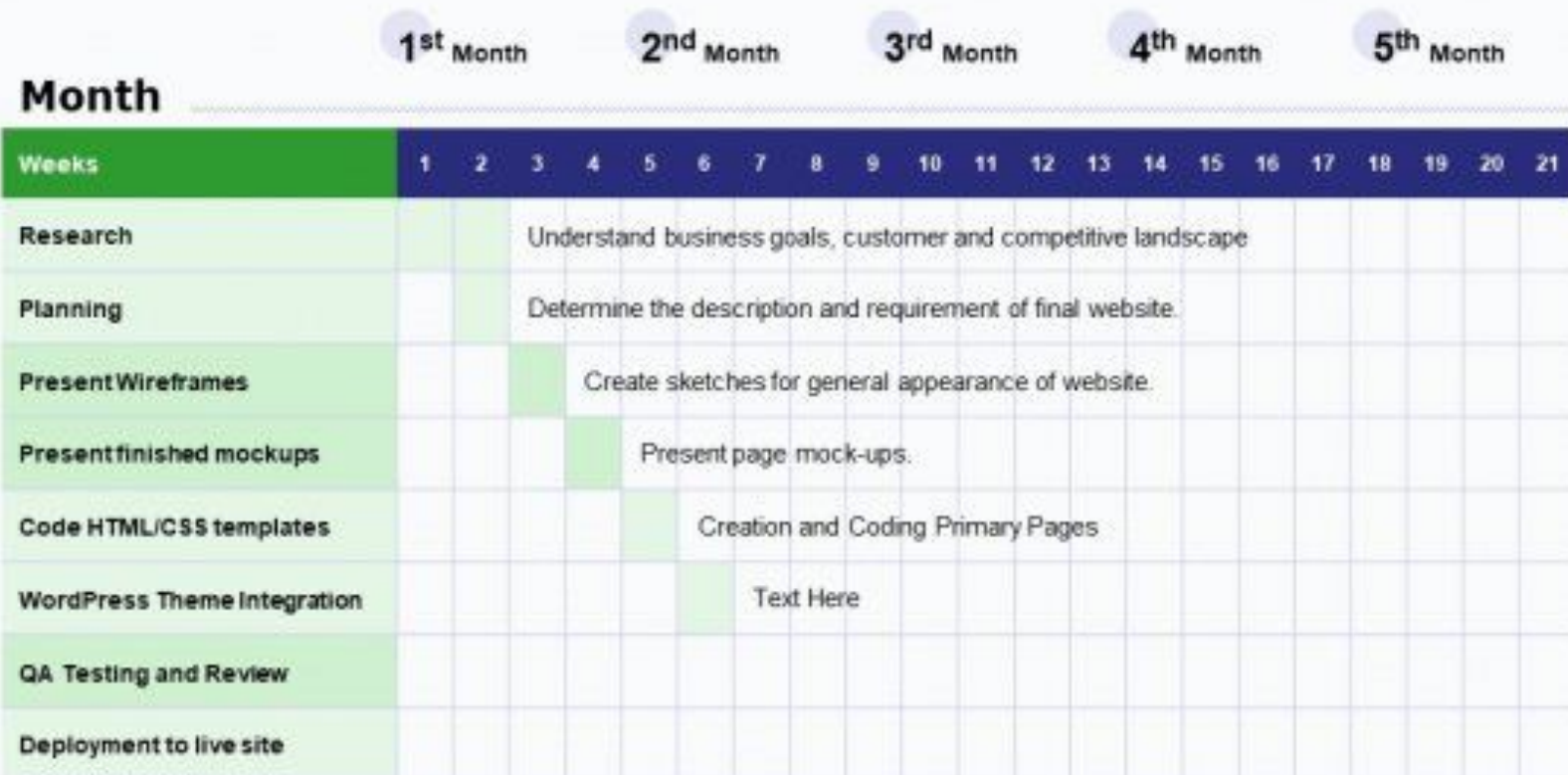
Objectives:

1. Discuss Your Website's Purpose and Target Users.
2. Create and Explain Your Website Project Development Plan.
3. Explain Your Sitemap, Wireframe, or Mockup.
4. Demonstrate How to Navigate Your Website
5. Explain the Functionality of Each Button, Link, or Feature
6. Present Your Website's Responsiveness
7. Present Your Code
8. Share the Link to Your Website

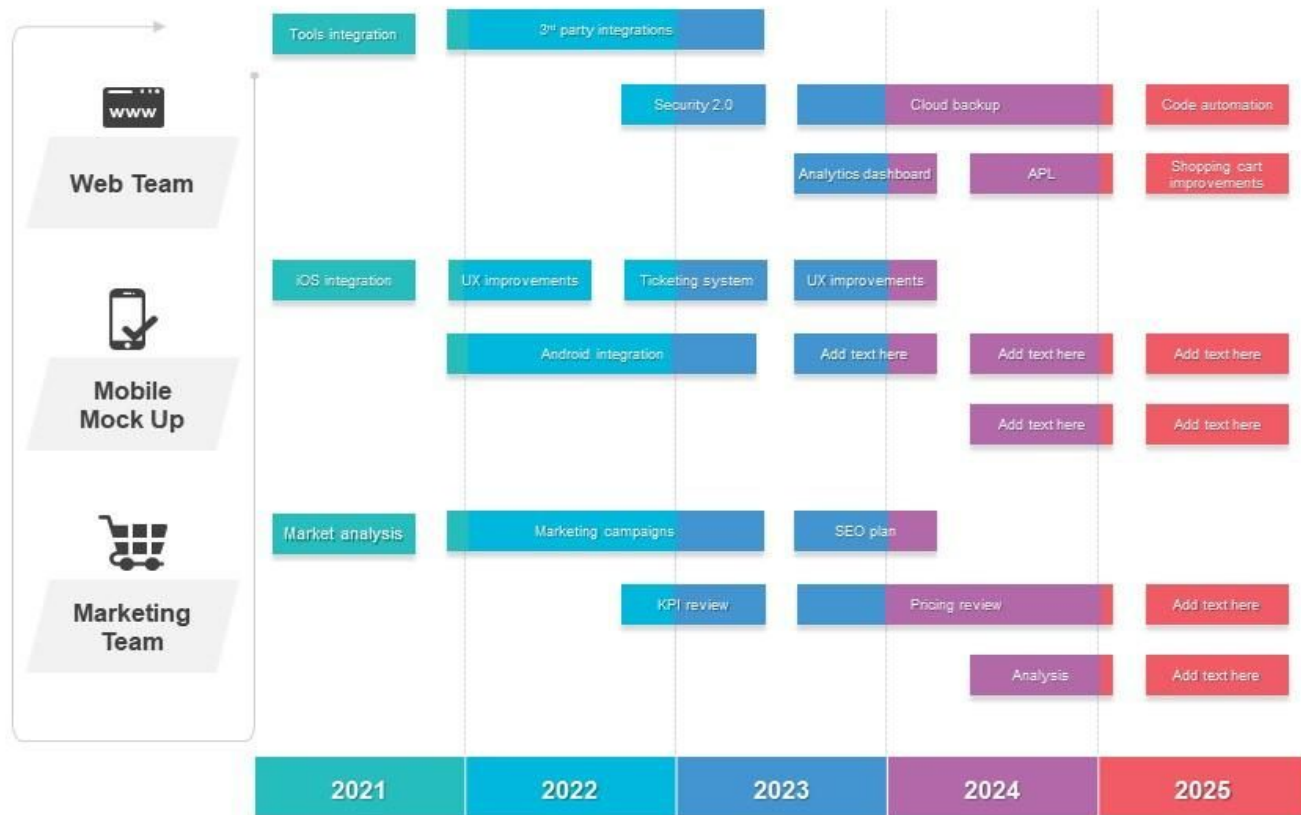
Believe in Yourself, Smile, and Relax:



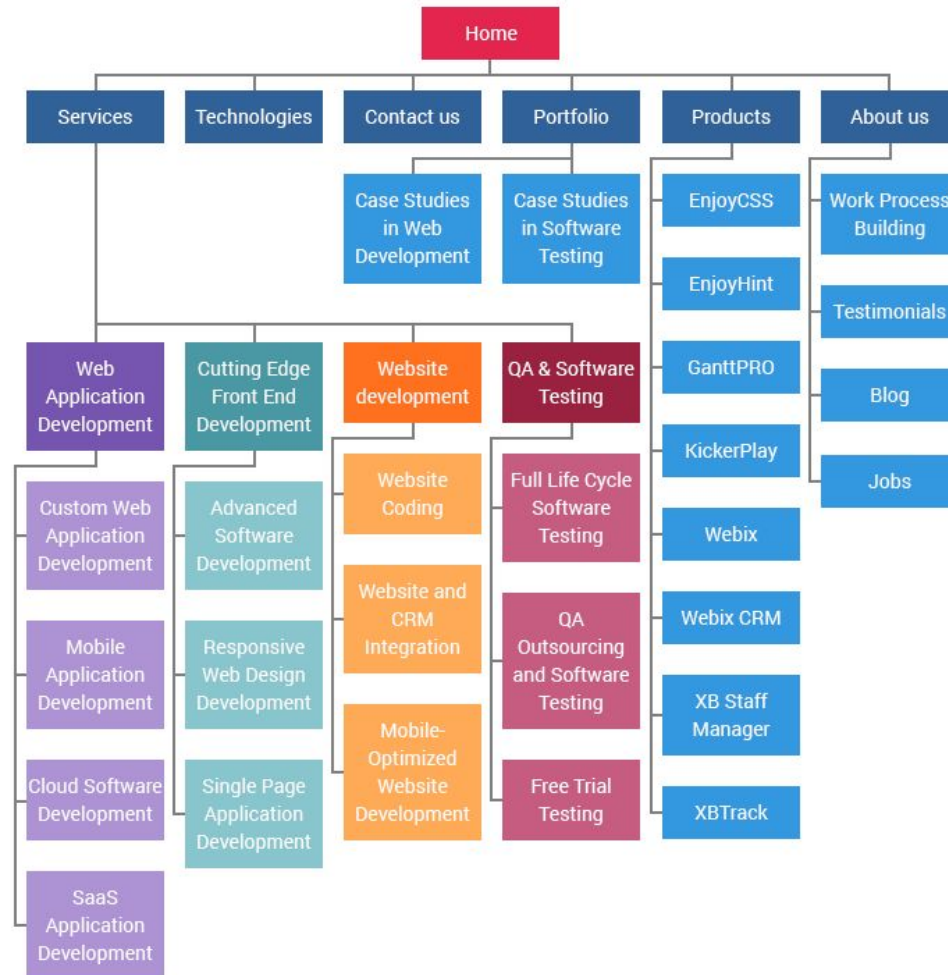
Web Design and Development Project Timeframe 2/2



Website Development Five Years Roadmap Timeline



A sitemap is **a file where you provide information about the pages, videos, and other files on your site, and the relationships between them.** Search engines like Google read this file to crawl your site more efficiently.





The Stockton Cafe

SITE MAP



WWW.STOCKTONCAFE.COM

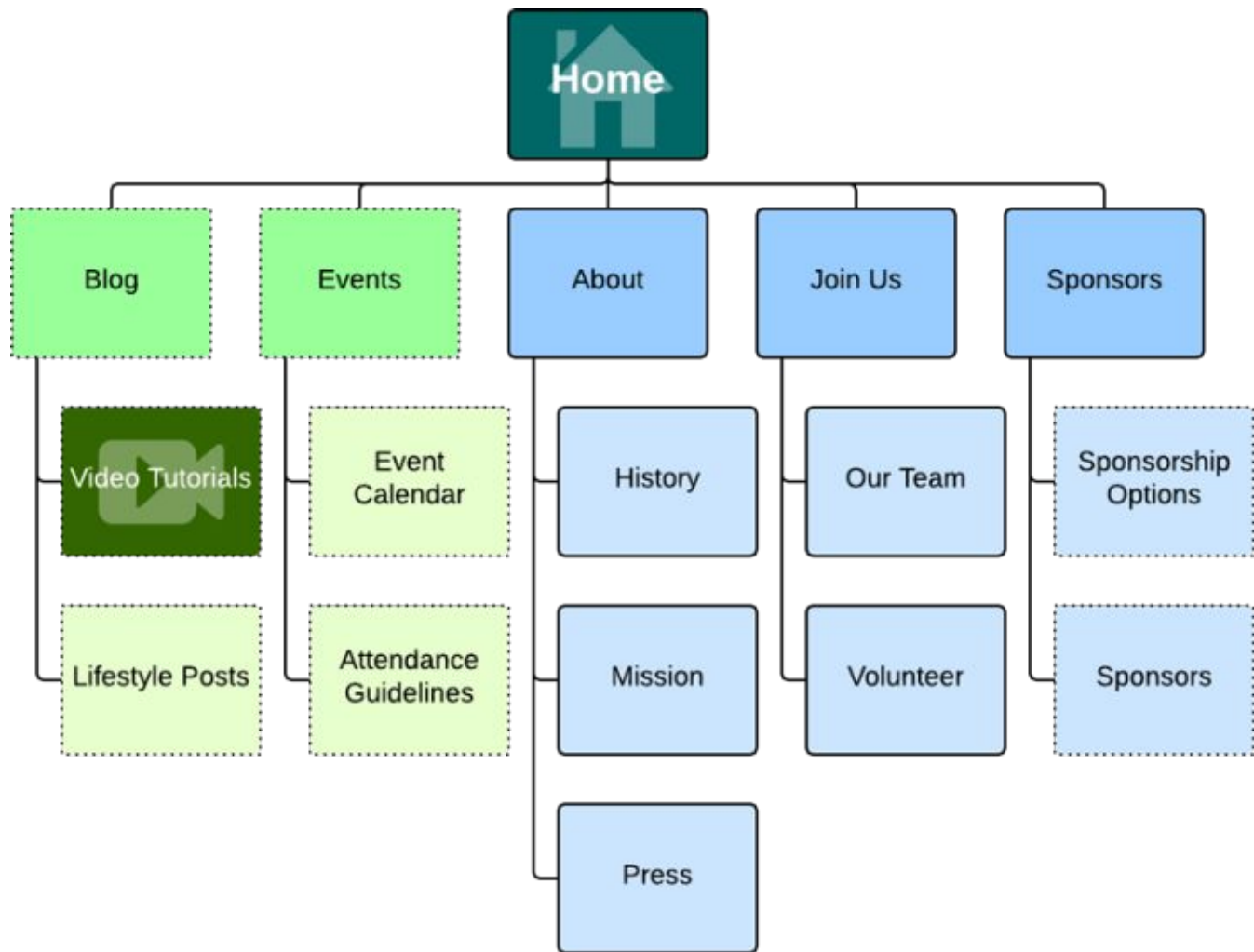


<https://docs.google.com/document/d/>

Apply

You can link to external websites.





Lorem ipsum dolor

Lorem ipsum dolor sit amet, consectetur adipiscing elit, sed do eiusmod tempor incididunt ut labore et dolore magna aliqua. Quis ipsum suspendisse ultrices gravida.

**SEARCH****Lorem Ipsum**

LOREM IPSUM

Lorem Ipsum

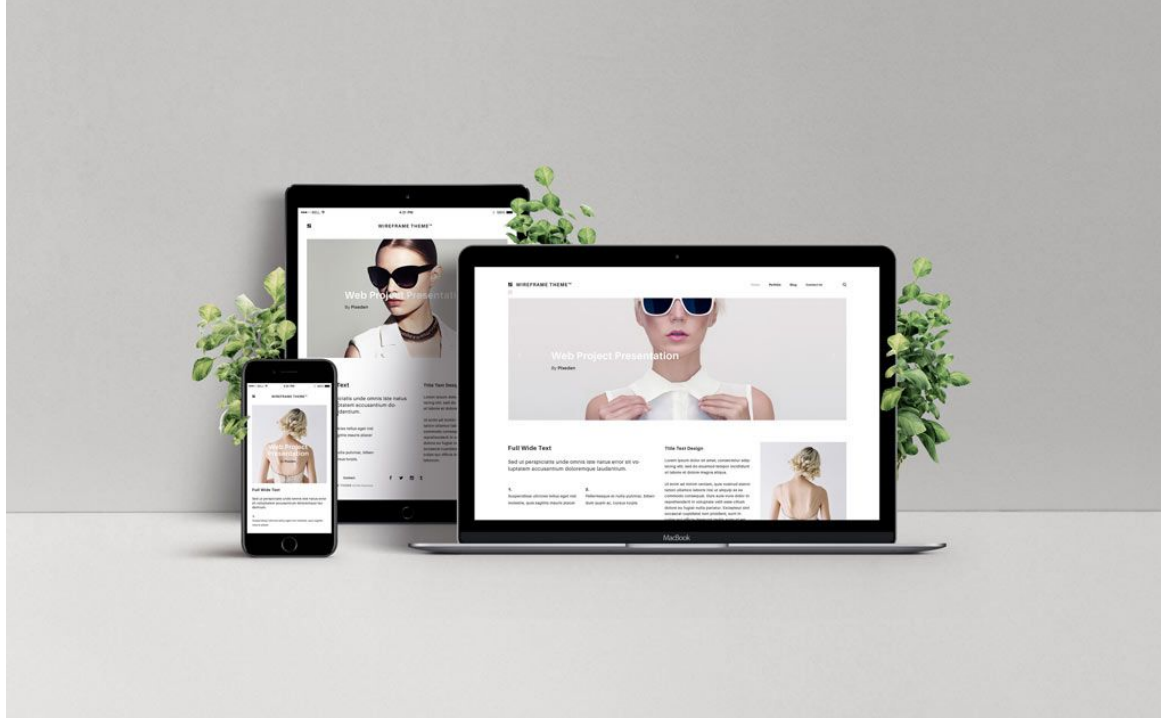
LOREM IPSUM

Lorem Ipsum

LOREM IPSUM

Lorem Ipsum**Lorem Ipsum****Lorem Ipsum**

Website Mockup - simulation of how a website will look.



Criteria:

| | | | | |
|--|--|--|--|---|
| Development execution Coding standards were followed, security, code quality, did bugs appear during the presentation, were they able to finish the | | | | |
| 1 | 2 | 3 | 4 | 5 |
| | | | | |
| Brief not followed. Incomplete. No effort put forth. | Project is Incomplete. Inadequate execution Effort is apparent | Complete. Instructions followed. Basic technique Executed adequately. | Complete. Instructions followed. Professionally done Basic technique Code is clean. | Complete. Instructions followed. Professionally done Advance techniques Code is clean. |

Design**User experience, easy to use and navigate, color combination**

| 1 | 2 | 3 | 4 | 5 |
|---|---|--|--|--|
| | | | | |
| Clashing color combination. Confusing user experience. Hard to navigate | Color combination not executed well. unintuitive user experience. Unintuitive to navigate | Complementary Color combination. Adequate student-level user experience and navigation | Sophisticated color combination. Professional grade user experience and navigation | Sophisticated color combination. Expert grade-user experience and navigation |
| | | | | |

Demo presentation**Did the team present clearly, easily understood, on time, good flow**

| 1 | 2 | 3 | 4 | 5 |
|---|--|---|--|--|
| | | | | |
| Unintelligible Disorganized Unsatisfactory Q&A Unprepared Technical delay Overtime by 5 min. | Telligible but soft Disorganized Unsatisfactory Q&A Adequate preparation Technical delay Overtime by 3 min. | Adequate delivery Organized Precise details satisfactory Q&A Adequate preparation No Technical delay | Loud delivery Well organized Precise details Good Q&A Good preparation No Technical delay Exact time (+/- 1 min) | Loud delivery Well organized Precise details excellent Q&A Great preparation No Technical delay Exact time |
| | | | | |

Solution**Did the proposed solution answer the problem they raised****1****2****3****4****5**Completely counter to
solving initial problemHonest effort but miss the
mark. Did not solve problemSolved the problem but
execution was just adequate.Solved the problem. Professional
level execution

Solved the problem. Expert level execution

Thank you!