



# Wavecon Telecom Analysis



₹ 31.9bn

Revenue



₹ 200.7

ARPU



161.7M

TAU



12.6M

TUsU

₹ 4.0bn  
MA

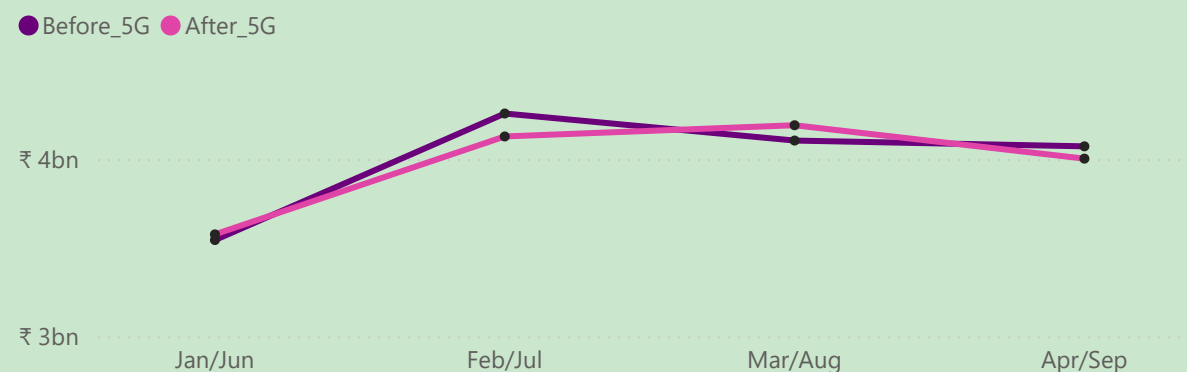
₹ 16.0bn  
Before 5G

₹ 15.9bn  
After 5G

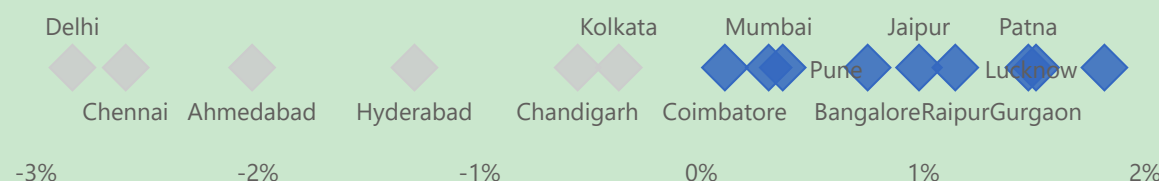
-0.50%  
Chg%

City Name	Total Revenue	Before_5G	After_5G	Chg%
Mumbai	₹ 4,896M	₹ 2,444M	₹ 2,452M	0.31%
Delhi	₹ 3,872M	₹ 1,964M	₹ 1,908M	-2.83%
Kolkata	₹ 3,844M	₹ 1,926M	₹ 1,918M	-0.37%
Bangalore	₹ 3,386M	₹ 1,687M	₹ 1,699M	0.75%
Chennai	₹ 2,964M	₹ 1,501M	₹ 1,462M	-2.59%
Pune	₹ 2,598M	₹ 1,296M	₹ 1,301M	0.37%
Hyderabad	₹ 2,357M	₹ 1,186M	₹ 1,171M	-1.29%
Ahmedabad	₹ 1,871M	₹ 945M	₹ 926M	-2.02%
Jaipur	₹ 1,409M	₹ 701M	₹ 708M	0.98%
Lucknow	₹ 1,308M	₹ 648M	₹ 660M	1.82%
Patna	₹ 982M	₹ 487M	₹ 495M	1.48%
Coimbatore	₹ 914M	₹ 457M	₹ 457M	0.11%
Chandigarh	₹ 612M	₹ 307M	₹ 305M	-0.55%
Gurgaon	₹ 547M	₹ 271M	₹ 275M	1.51%
Bangalore	₹ 3,154M	₹ 1,574M	₹ 1,580M	1.15%
<b>Total</b>	<b>₹ 31,874M</b>	<b>₹ 15,977M</b>	<b>₹ 15,897M</b>	<b>-0.50%</b>

## Monthly Trend



## City Chg%



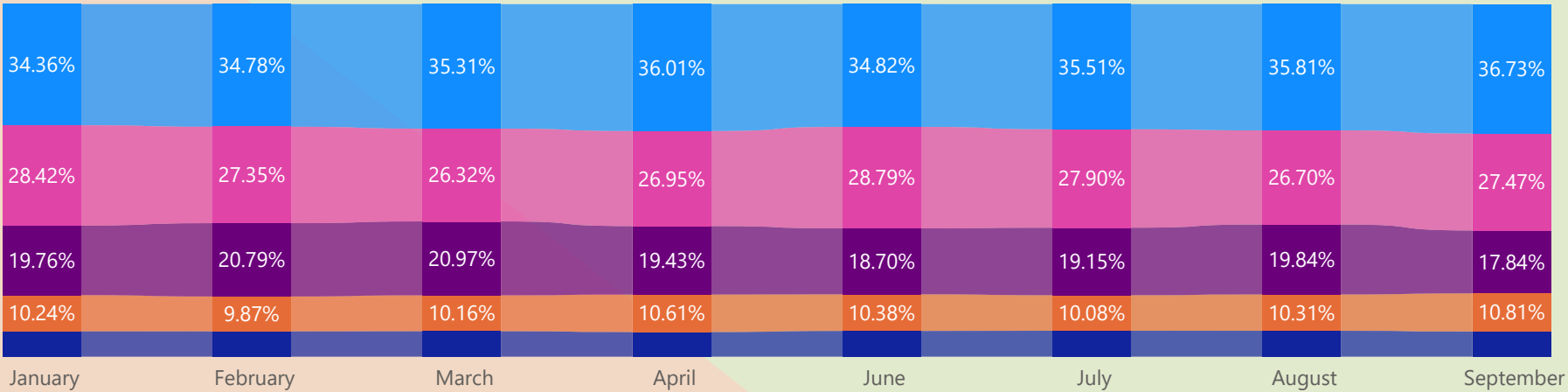
ARPU - Average Revenue Per User, TAU - Total Active Users, TUsU - Total unsubscribed Users, MA - Monthly Average

Value

%

# Market Share

PIO\_Ms Others\_Ms Dadafone\_Ms WaveCon\_Ms Britel\_Ms



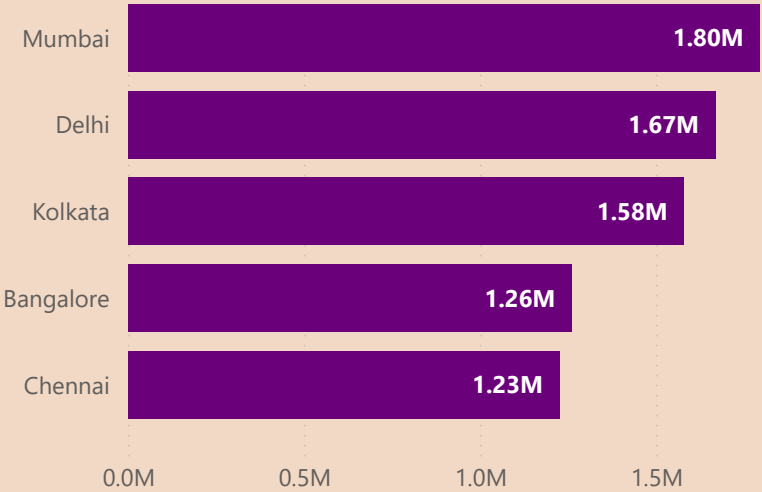
Revenue

AU

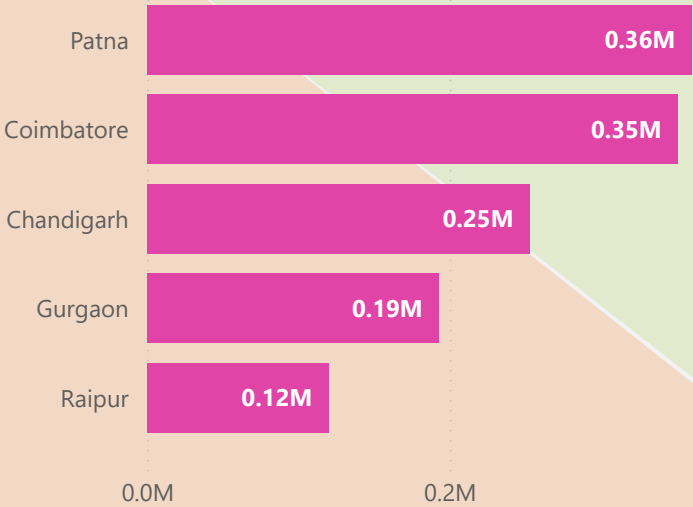
Usub

ARPU

## Top 5 Cities



## Bottom 5 Cities



before/after\_5g

city\_name

All

All

p1



# Smart Recharge Pack (2 GB / Day Combo For 3 months)

4.2bn

1.8bn

2.4bn

Total Revenue

Revenue - Before 5G

Revenue - After 5G

## Monthly Revenue

plan	January	February	March	April	June	July	August	September
p1	₹ 396M	₹ 503M	₹ 466M	₹ 448M	₹ 536M	₹ 628M	₹ 620M	₹ 603M
p2	₹ 326M	₹ 409M	₹ 386M	₹ 368M	₹ 340M	₹ 388M	₹ 392M	₹ 368M
p3	₹ 296M	₹ 349M	₹ 353M	₹ 321M	₹ 304M	₹ 341M	₹ 335M	₹ 317M
p4	₹ 243M	₹ 280M	₹ 274M	₹ 278M	₹ 200M	₹ 237M	₹ 229M	₹ 212M
p5	₹ 216M	₹ 285M	₹ 258M	₹ 246M	₹ 144M	₹ 172M	₹ 179M	₹ 157M
p6	₹ 167M	₹ 197M	₹ 199M	₹ 187M	₹ 109M	₹ 135M	₹ 126M	₹ 125M
p7	₹ 123M	₹ 158M	₹ 156M	₹ 146M	₹ 33M	₹ 35M	₹ 45M	₹ 43M
p8	₹ 94M	₹ 120M	₹ 111M	₹ 110M				
p9	₹ 52M	₹ 59M	₹ 57M	₹ 58M				
p10	₹ 23M	₹ 37M	₹ 34M	₹ 38M				
p11					₹ 414M	₹ 486M	₹ 478M	₹ 482M
p12					₹ 255M	₹ 300M	₹ 306M	₹ 300M
p13					₹ 72M	₹ 82M	₹ 82M	₹ 79M

Top



Bottom

## Cities

