



# Pizza Sales Analysis Report

Category

All

Day

All



Home



Pizza Insights



817.86K

Total revenue



50K

Total Pizzas Sold



21K

Total Orders



2.32

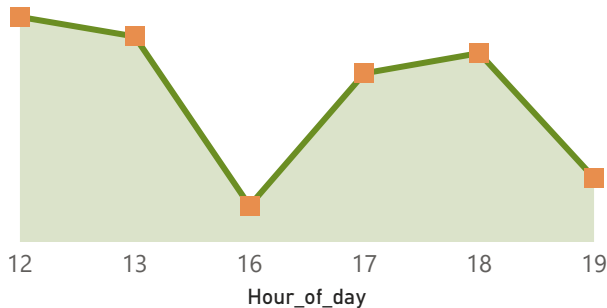
Average Pizzas Per Order



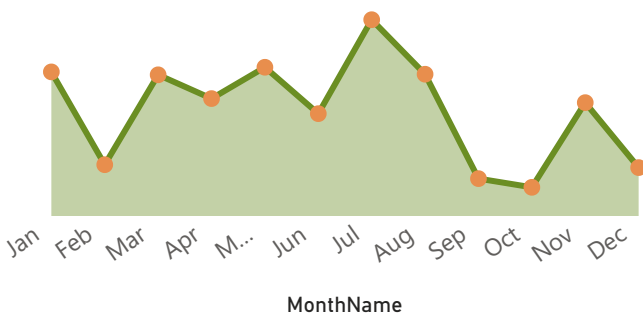
38.31

Average Order Value

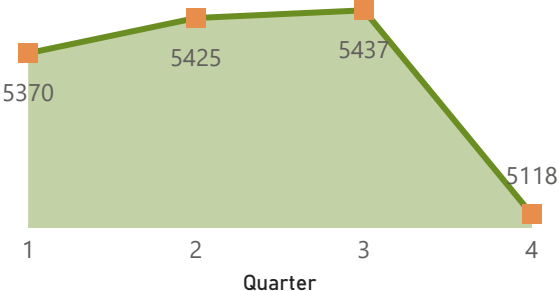
Hourly Trend For Orders



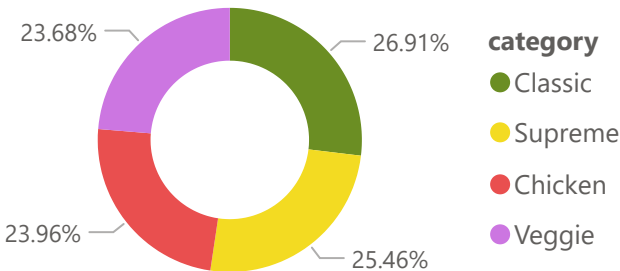
Monthly Trend For Orders



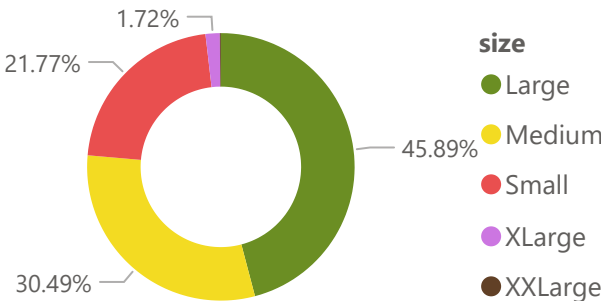
Quarterly Trend For Orders



Percentage Sales by Category



Percentage Sales by Size



Pizzas Sold by Category & Size





# Pizza Sales Analysis Report

Category

All

Day

All



Pizza Insights



Home



817.86K

Total revenue



50K

Total Pizzas Sold



21K

Total Orders



2.32


Average Pizzas Per Order




38.31

Average Order Value

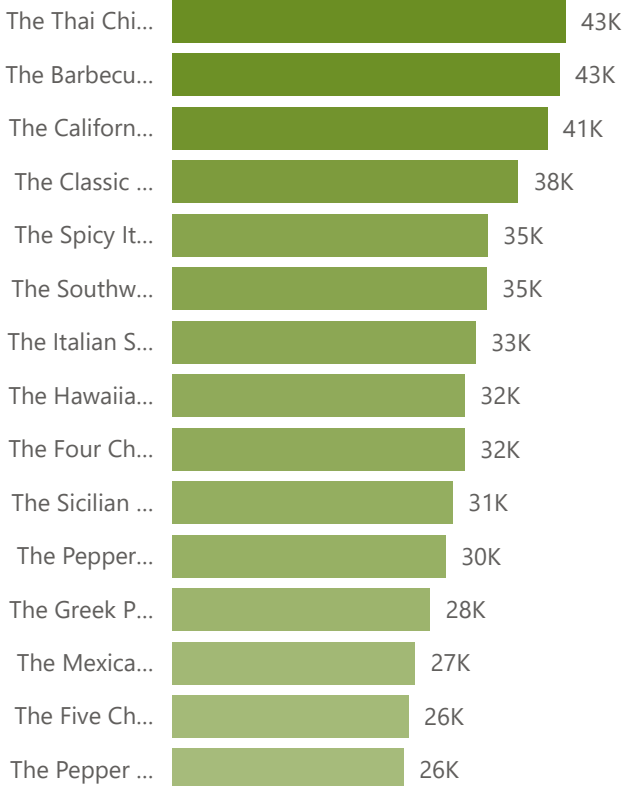
## Top 5 Pizzas w.r.t Orders



## Top 5 Pizzas w.r.t Quantity Sold




## Top Pizzas by Revenue In Each Category



## Top 3 Pizza Sizes

● Count of order\_details\_id ● Total Pizzas Sold



## Bottom 5 Pizzas w.r.t Revenue

