

Credit Card Transaction Report

Revenue

57M

Total Interest

8M

Amount

46M

Count

667K

Card_Category	Sum of Revenue	Sum of Total_Trans_Amt	Sum of Interest_Earned
---------------	----------------	------------------------	------------------------

Blue	47188612	37840749.0	6614172.6
------	----------	------------	-----------

Gold	2533682	2091362.0	384755.2
------	---------	-----------	----------

Platinum	1135608	953314.0	161629.1
----------	---------	----------	----------

Silver	5659109	4647596.0	821923.0
--------	---------	-----------	----------

Total	56517011	45533021.0	7982479.8
-------	----------	------------	-----------

Q4

Q3

Q2

Q1

Week_Start_Date

All

F

M

Low

Med

High

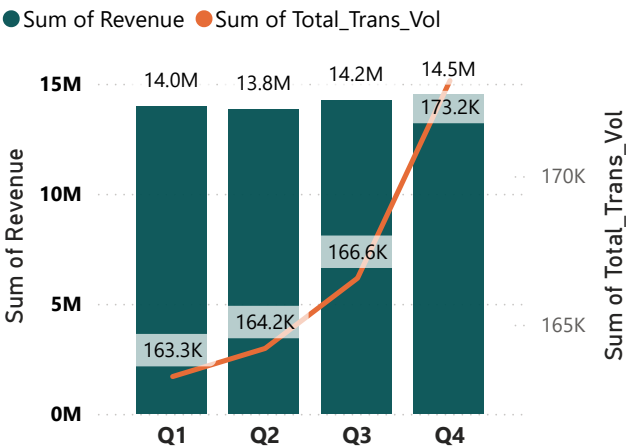
Gold

Silver

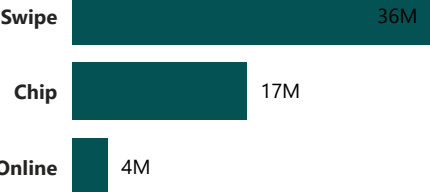
Blue

Platinum

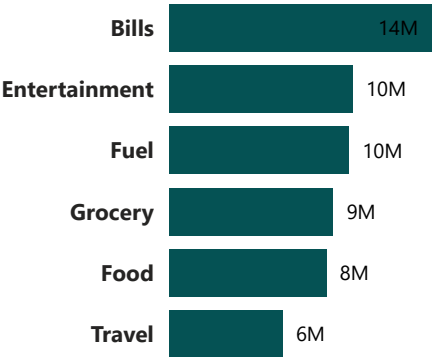
QTR Revenue and total trans count



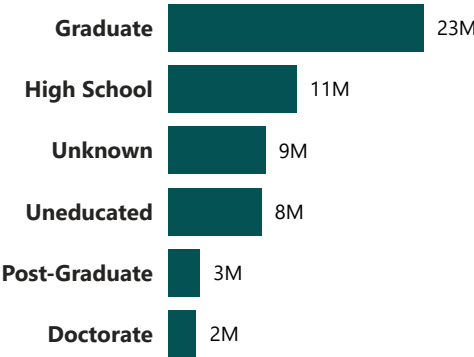
Revenue by Use Chip



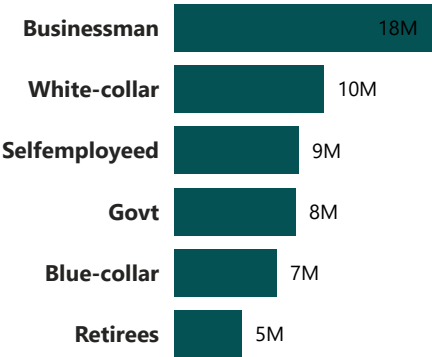
Revenue by Expenditure Type



Revenue by Education



Revenue by CustomerJob



Revenue by Card category

