

SA

SANATH AHMED

SA

Bars

Bites

Other

Australia

Canada

India

New Zealand

UK

USA

Total Sales

\$17M

This Month \$1.31M

MOM % -10.3%

Total Boxes

1M

This Month 78K

MOM % -12.3%

Total Shipments

3K

This Month 226

MOM% -15.0%

Total Cost

\$7M

This Month \$484K

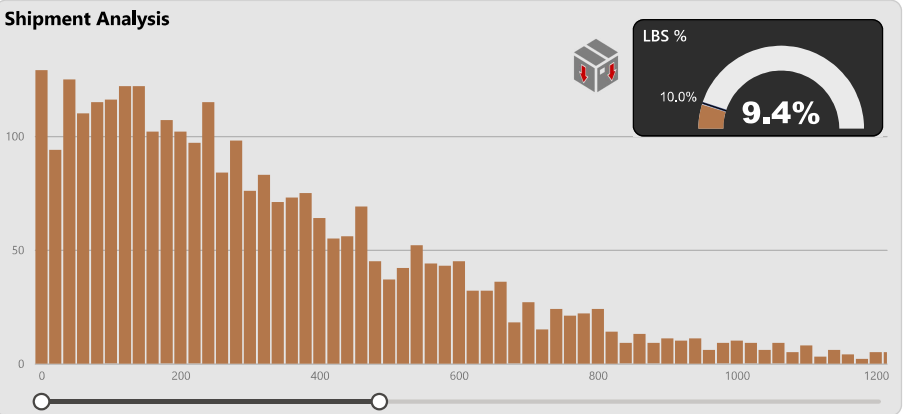
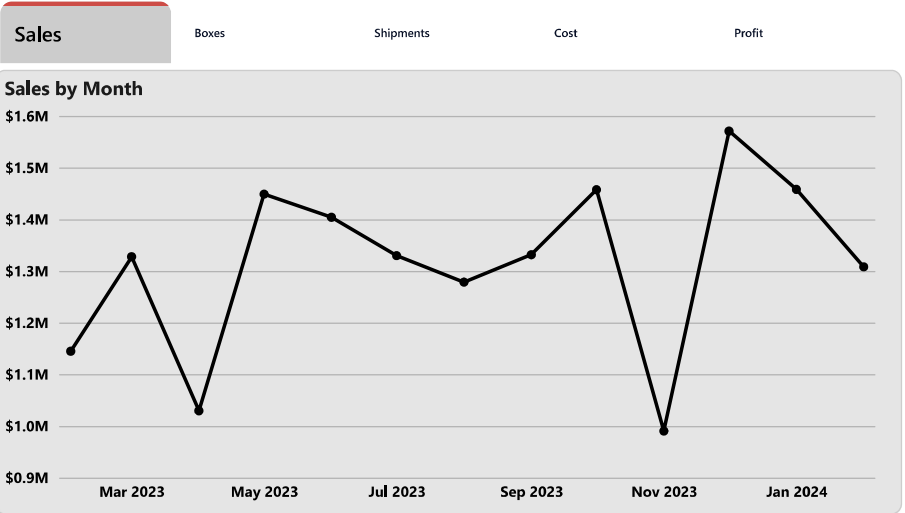
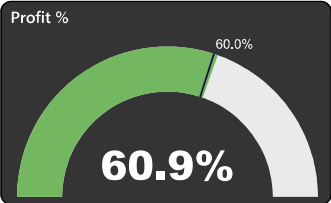
MOM % -15.3%

Total Profit

\$10M

This Month \$824K

MOM % -7.0%



Sales person	Sales	Profit	Profit %	LBS %
Andria Kimpton	\$674K	\$376K	55.8%	7.1%
Barr Faughny	\$696K	\$426K	61.2%	10.7%
Beverie Moffet	\$667K	\$349K	52.3%	10.9%
Brien Boise	\$727K	\$502K	69.1%	8.5%
Camilla Castle	\$686K	\$420K	61.3%	10.1%
Ches Bonnell	\$593K	\$295K	49.8%	8.2%
Curtice Advani	\$694K	\$412K	59.4%	8.8%
Dennison Crosswaite	\$664K	\$411K	61.9%	9.8%
Dotty Strutley	\$666K	\$386K	57.9%	5.9%
Gigi Bohling	\$667K	\$378K	56.7%	9.1%
Gunar Cockshoot	\$694K	\$447K	64.4%	12.5%
Husein Augar	\$711K	\$458K	64.5%	8.5%
Jan Morforth	\$682K	\$394K	57.8%	8.7%
Jehu Rudeforth	\$710K	\$455K	64.0%	6.5%
Kaine Padlv	\$706K	\$451K	63.9%	9.8%