

blinkit

India's Last Minute App

Outlet Size

High

Medium

Small

Outlet Location

Tier 1

Tier 2

Tier 3

Item Type

Baking Goods

Breads

Breakfast

Canned

Dairy

Frozen Foods

Fruits and Vegetables

Hard Drinks

Health and Hygiene



Regul
\$425.
K,
35.40

Tier 3

Tier 2



\$1.20M

TOTAL SALES




\$141.0

AVG SALES

8523

NUMBER OF ITEMS

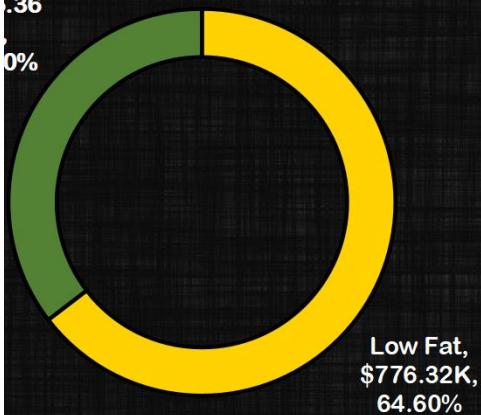


4.0

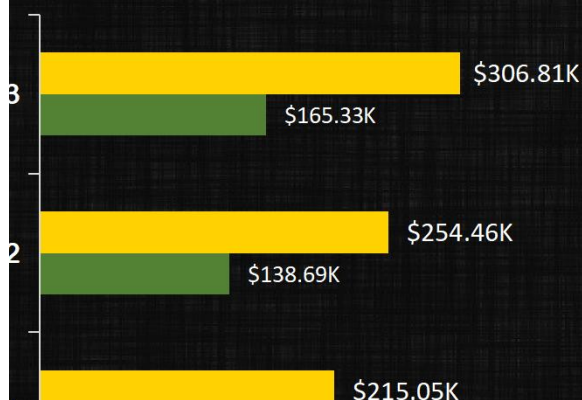
AVG RATING

FAT CONTENT

Low Fat Regular




Low Fat Regular



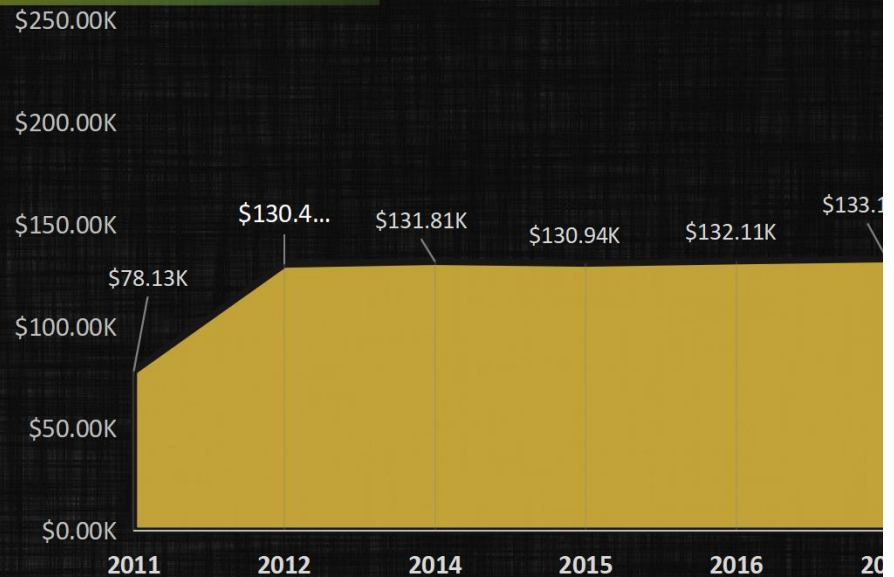
ITEM TYPE



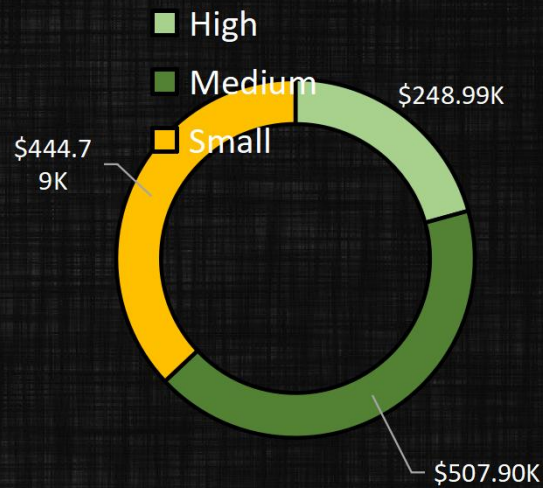




OUTLET ESTABLISHMENT



OUTLET SIZE



This chart isn't

Editing this sh
different file fo

Supermarket Type1

\$787.55
K

Supermarket Type1

Supermarket Type2

\$131.48
K

Supermarket Type2

Supermarket Type3

\$130.71
K

Supermarket Type3

\$14

Grocery Store

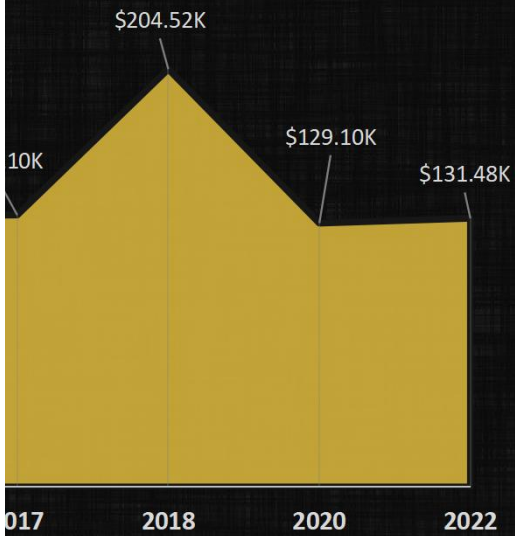
\$151.94
K

Grocery Store

\$

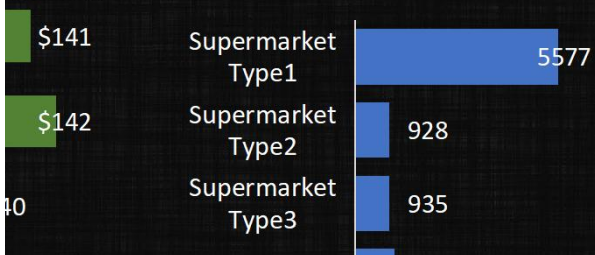
TOTAL SALES

AVG SALES



t available in your version of Excel.

ape or saving this workbook into a
ormat will permanently break the chart.



\$140

Grocery Store

1083

NO. OF ITEMS