

ASTRA ECOMMERCE SALES DASHBOARD

Quarter

Qtr 1

Qtr 2

Qtr 3

Qtr 4

State

All

438K

Sum of Amount

37K

Sum of Profit

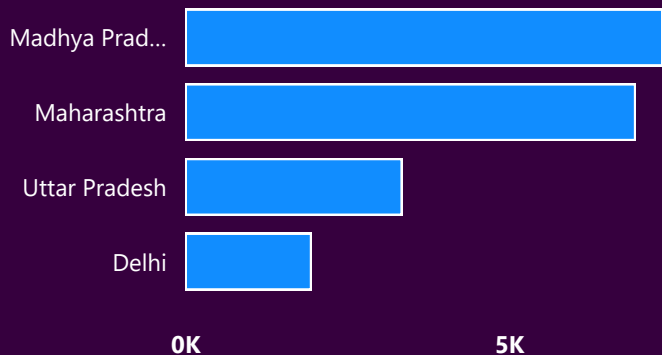
5615

Sum of Quantity

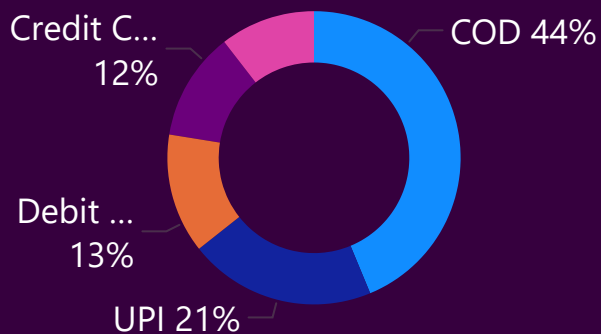
121K

Sum of AOV

Sum of Profit by State



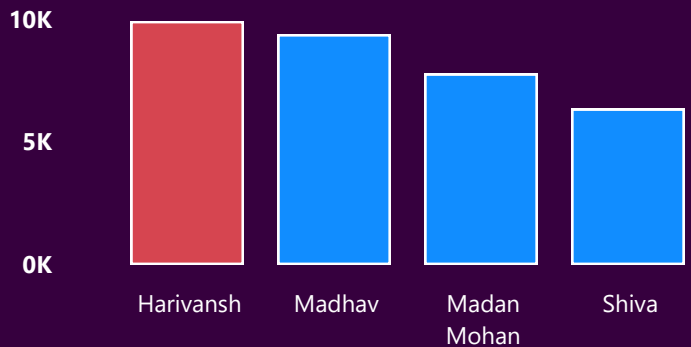
Sum of Quantity by PaymentMode



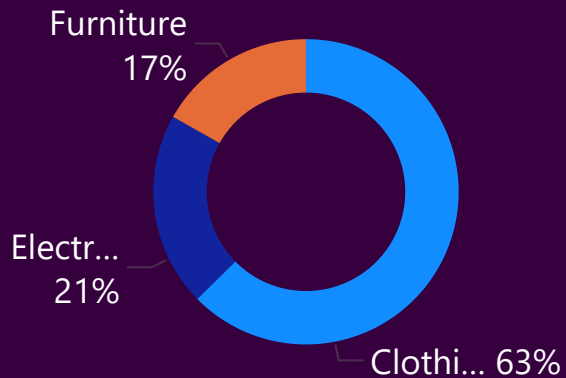
Sum of Profit by Month



Sum of Amount by CustomerName



Sum of Quantity by Category



Sum of Profit by Sub-Category

