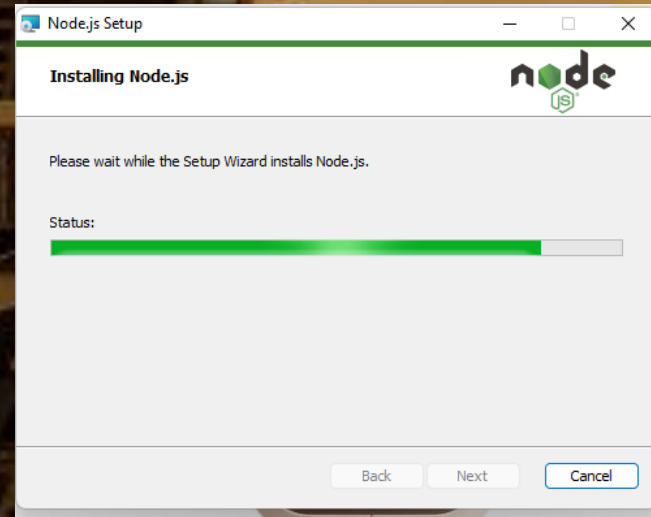
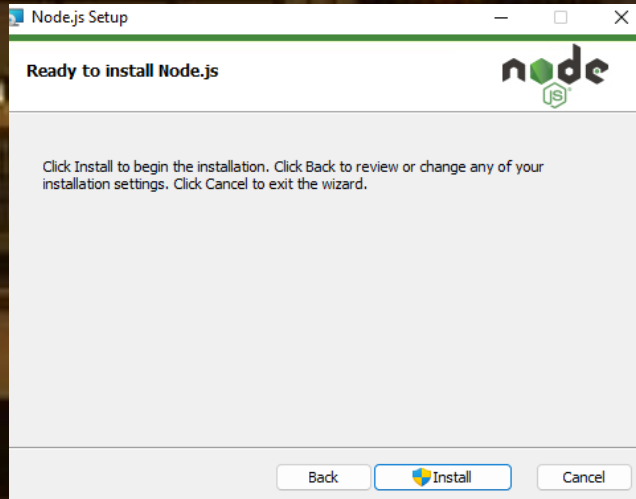
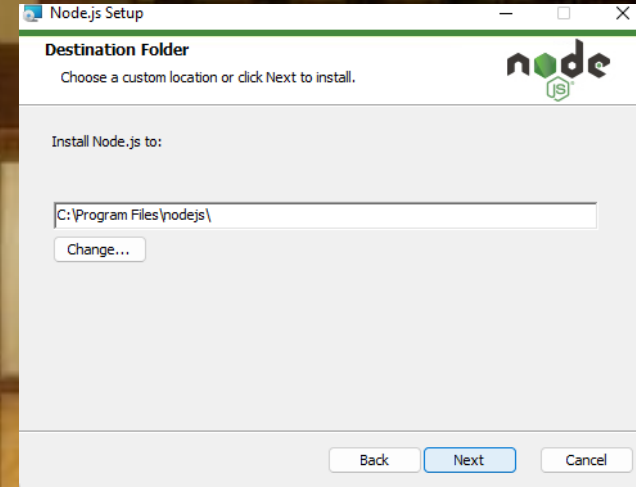
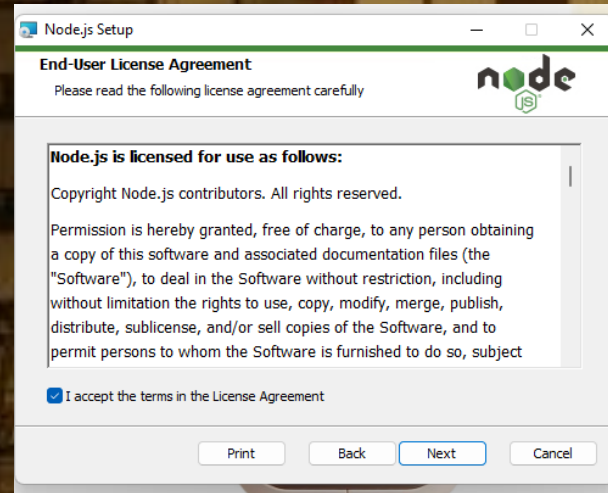





Processo De Instalação do Node e Projeto no React

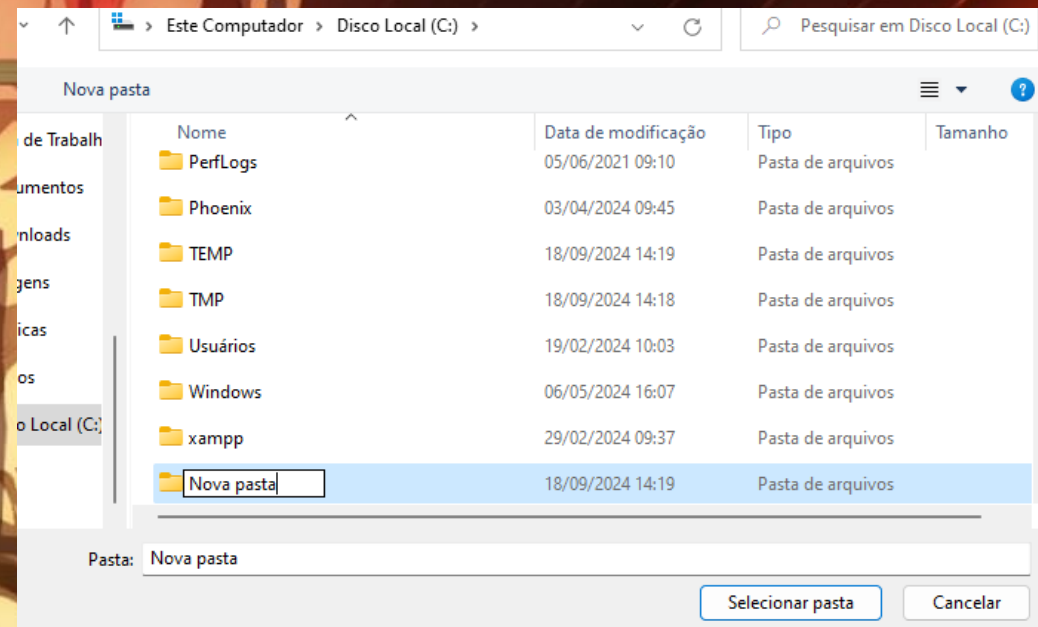
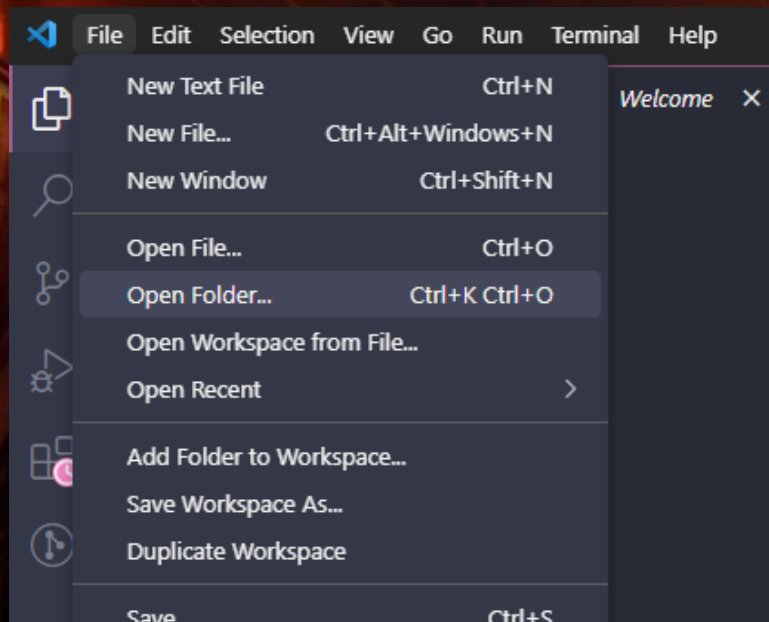
Gabriel Antonio Schultes Pereira

Processo de Atualização e Instalação do Node



Importante passo para criar seu projeto, pois é necessário que o Node esteja atualizado.

Pasta do projeto no Vscode



Importante criar a pasta do projeto em um local de fácil acesso, aonde seja lembrado, como o disco local

Checando versão Node e Acessando o React

```
PROBLEMS OUTPUT DEBUG CONSOLE TERMINAL PORTS

PS C:\teste> npm -v
10.8.2
PS C:\teste> npm create vite@latest
```

```
PROBLEMS OUTPUT DEBUG CONSOLE TERMINAL PORTS

PS C:\teste> npm create vite@latest
Need to install the following packages:
create-vite@5.5.2
Ok to proceed? (y) y

> npx
> create-vite

✓ Project name: ... react
? Select a framework: » - Use arrow-keys. Return to submit.
> Vanilla
  Vue
  React
  Preact
  Lit
  Svelte
  Solid
  Qwik
  Others
```

```
✓ P
? S Focus folder in explorer (ctrl + click) -keys. Ret
  Vanilla
  Vue
  > React
  Preact
  Lit
  Svelte
  Solid
  Qwik
  Others
```


Checando versão Node e Acessando o React

```
✓ Project name: ... react
✓ Select a framework: » React
? Select a variant: » - Use arrow-keys. Return to submit.
  TypeScript
  TypeScript + SWC
> JavaScript
  JavaScript + SWC
  Remix ↗
```

```
✓ Project name: ... react
✓ Select a framework: » React
✓ Select a variant: » JavaScript

Scaffolding project in C:\teste\react...

Done. Now run:

  cd react
  npm install
  npm run dev

npm notice
npm notice New patch version of npm available! 10.8.2 -> 10.8.3
npm notice Changelog: https://github.com/npm/cli/releases/tag/v10.8.3
npm notice To update run: npm install -g npm@10.8.3
npm notice
PS C:\teste> cd .\react\
```

```
PS C:\teste\react> npm install
```

O próprio programa te dá um passo a passo de como iniciar o seu projeto no react.

```
PROBLEMS  OUTPUT  DEBUG CONSOLE  TERMINAL  PORTS

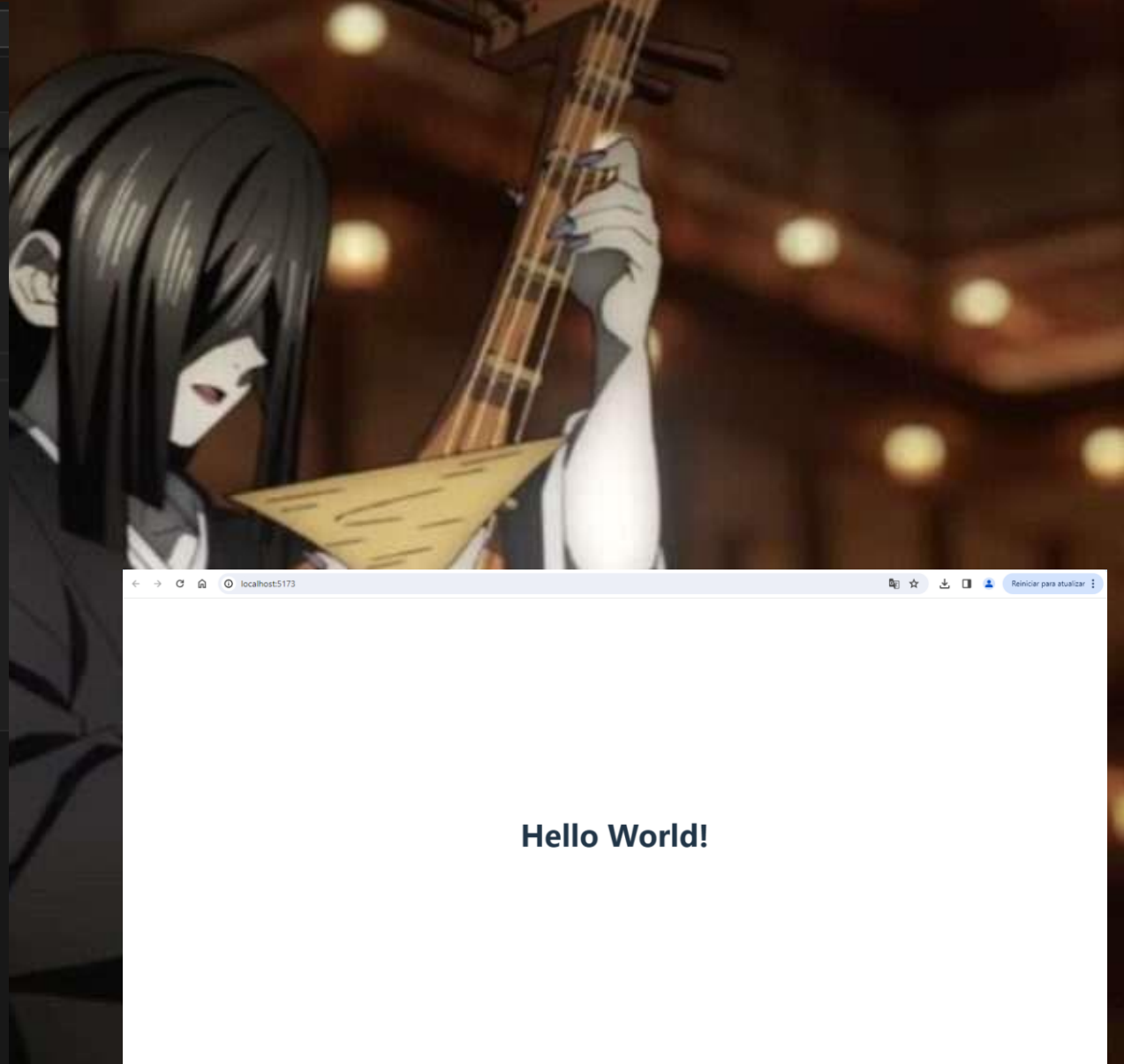
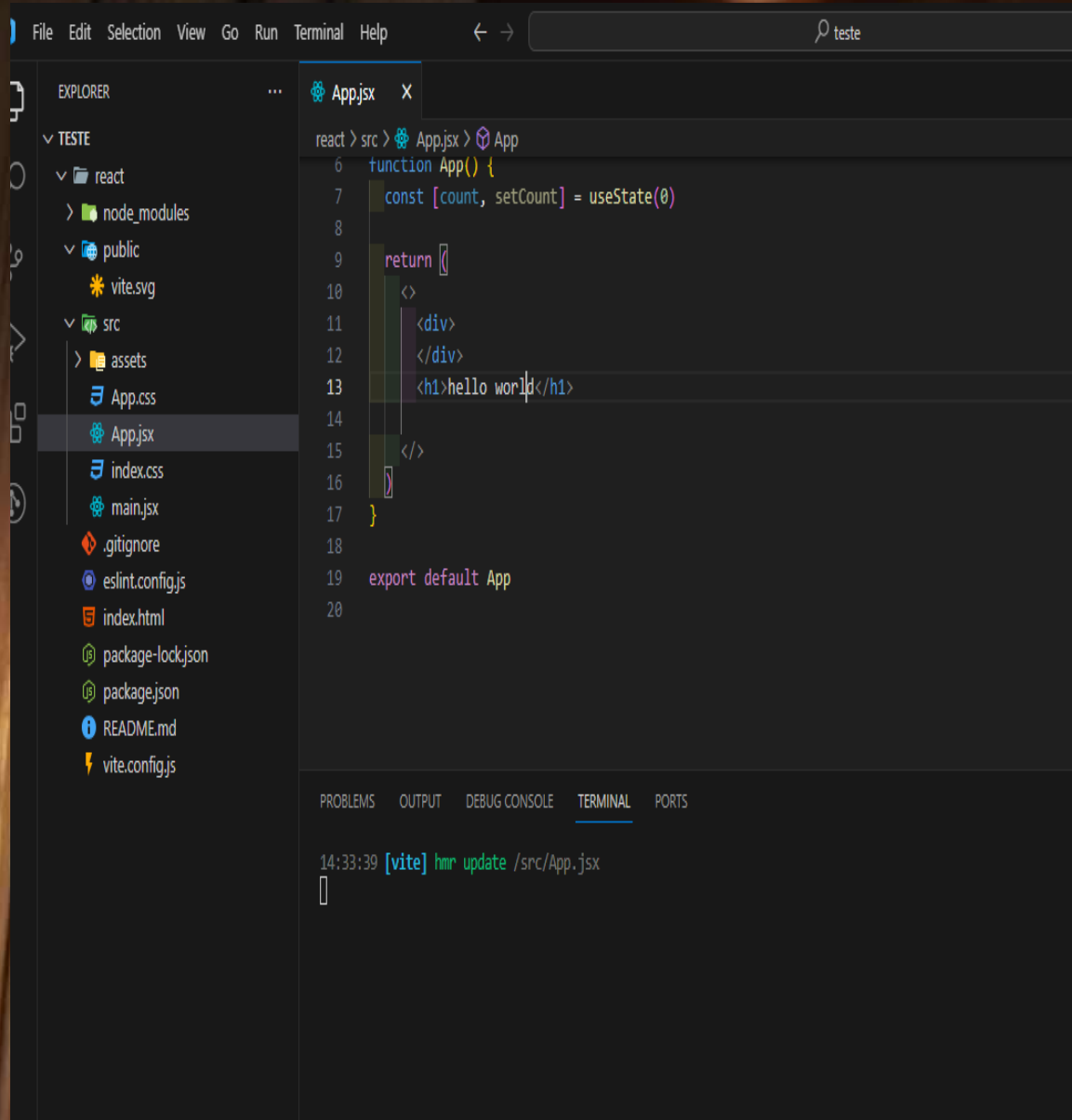
found 0 vulnerabilities
PS C:\teste\react> npm run dev

> react@0.0.0 dev
> vite

VITE v5.4.6 ready in 255 ms

→ Local:   http://localhost:5173/
→ Network: use --host to expose
→ press h + enter to show help
```

Finalmente Codando



A close-up shot of Tanjiro Kamado from the anime Demon Slayer: Kimetsu no Yaiba. He has spiky, dark red hair and large, expressive purple eyes. He is looking directly at the viewer with a slight, gentle smile. He is wearing his traditional Demon Slayer uniform, which is dark blue with a light blue collar and a green sash. His hands are clasped together in front of him, holding a green object. The background is a dark, cloudy sky at night, with some faint light sources visible. The overall mood is calm and appreciative.

Obrigado pela Atenção