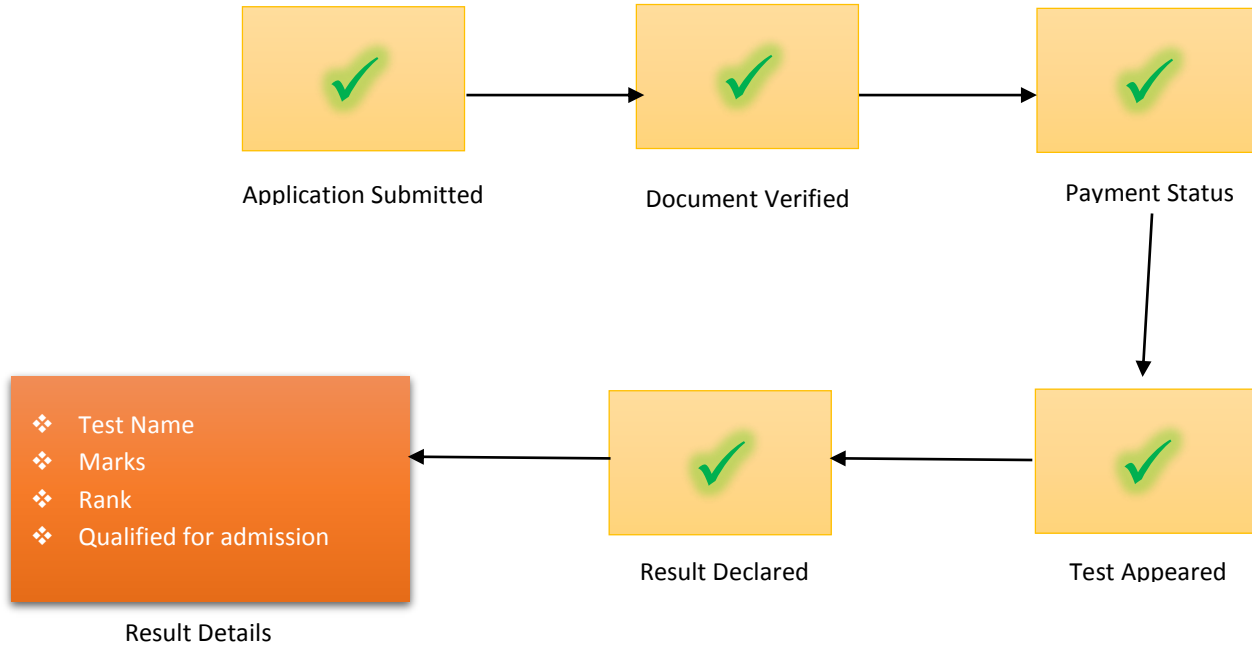


APPLICATION PROCESS FOR THE UNIVERSITY

1. **Applicant details.** (Personal ,Educational, Documents upload, Test, Fee)
2. **Analytics**
3. **Dashboard.**
 - Applicant
 - application Status (documents received and verified)
 - Status:
 - Application submitted
 - Documents verified
 - Reg. fee paid
 - Test completed
 - Result declared
 - Admin dashboard (Report)
 - Application received vs target applications





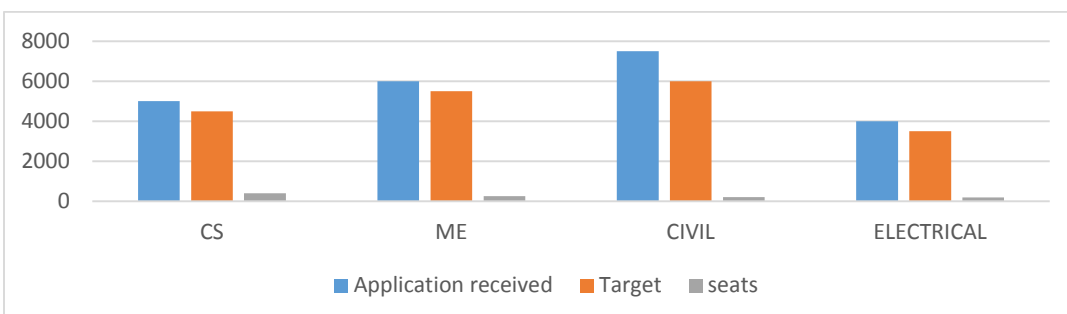
ADMIN DASHBOARD (KPI 1)

1.Applications received vs target applications

For B.tech program

Branch	Applications received	Target applications	Seat available
CS	5000	4500	400
ME	6000	5500	250
ELECTRICAL	7500	6000	200
CIVIL	4000	3500	180

NOTE: ALL VALUES ARE FOR REFERENCE PURPOSE



ADMIN DASHBOARD(KPI 2)

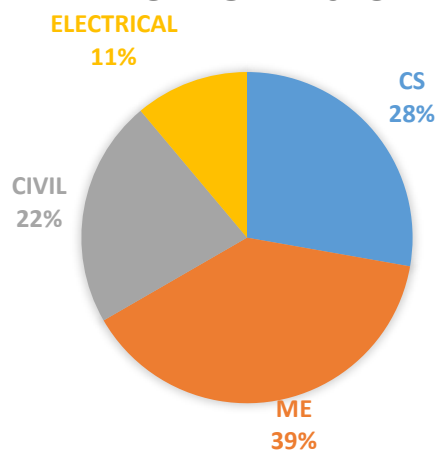
-No of application received in fulltime, part time, online

Application_id	Mode of program
App001	online
App002	Part time
App003	Full time

ADMIN STAFF DASHBOARD(KPI 3)

NO OF APPLICATION	REJECTED APPLICATION	REASON OF REJECTION

APPLICATION REJECTED



MILESTONE.

