



B.M.S COLLEGE OF ENGINEERING

(Autonomous college under VTU)

Bull Temple Rd, Basavanagudi, Bengaluru, Karnataka

560019

2023-2025

Department of Computer Applications

Report is submitted for fulfillment of weekly lab in the subject

“WEB TECHNOLOGIES”

(22MCA1PCWT)

By

Name of the Students:

Sandhya S

Sarvesh M K

Under the Guidance

Dr. V Padmapriya
(Assistant Professor)

IDEATION REPORT

Phase-1

Project Title: **Photography & Videography Webpage**

1.INTRODUCTION:

This is the webpage created for the MCA Department of BMSCE where all the Photography and videography of all the events conducted by MCA Department are displayed.

Goals:

- Creating webpage to showcase the data with all privacy and security requirements.

2. EXPECTED LIST OF FEATURES:

Homepage:

- It shows all main functions of the webpage and guides towards the necessary information available in page.

Login:

- A page that allows users to enter their login credentials to access a website with authentication.

Event:

- Where page provides list of programs which are uploaded by owner.

Gallery-photo & video:

- Quality images and videos of listed events are displayed.

Contact & support:

- To allow users to get in contact with owner or page holder if they experience problems, desire new features or want to ask queries about the

Market Survey:

1.500px (500px.com):

- **Features:**
- A platform for photographers to showcase their work and connect with a global community.
- Offers high-quality images across various genres, including landscape, portrait, and wildlife photography.
- Provides licensing options for selling images to clients or through the marketplace.
- **Comparison:**
- Similar to your application idea, 500px focuses on providing a platform for photographers to share their work and engage with a community. However, it primarily emphasizes still photography rather than videography.
- Link: [500px](https://www.500px.com/)

2. Vimeo (vimeo.com):

- **Features:**
- A video-sharing platform known for its high-quality content and creative community.
- Supports uploading, sharing, and streaming of videos in various formats and resolutions.
- Offers tools for video creators, including privacy settings, customizable player, and analytics.
- **Comparison:**
- While Vimeo is a prominent platform for videography, it primarily targets professional filmmakers, artists, and businesses. Your application idea might differentiate by catering to a broader audience, including amateur videographers and hobbyists.
- Link: [Vimeo](https://vimeo.com/)

3. Shutterstock (shutterstock.com):

Features:

- A leading stock photography and footage marketplace for creatives and businesses.
- Offers millions of royalty-free images, videos, music tracks, and editorial content for licensing.
- Provides subscription plans and on-demand purchasing options for accessing content.
- **Comparison:**
- Unlike your application idea, Shutterstock focuses on providing a marketplace for buying and selling stock images and videos rather than community-driven content creation and interaction.
- Link: [Shutterstock](https://www.shutterstock.com/)

4. Adobe Stock (stock.adobe.com):

- **Features:**
- An extensive collection of stock photos, videos, illustrations, and templates integrated with Adobe Creative Cloud.
- Allows users to license and download assets directly within Adobe applications like Photoshop and Premiere Pro.
- Offers flexible pricing options, including subscription plans and credit packs.
- **Comparison:**
- Adobe Stock primarily targets creative professionals and designers who require access to high-quality stock assets for their projects. Your application idea may offer more emphasis on community engagement and user-generated content.
- Link: [Adobe Stock](https://stock.adobe.com/)

4 References

W3school: <https://www.w3schools.com/>

Geeksforgeeks: <http://www.geeksforgeeks.org/>

Bootstrap: <https://getbootstrap.com>

Phase -2

Design and Prototyping Report Template

1.Project Title: **Photography & Videography Webpage**

2. INTRODUCTION:

This is the webpage created for the MCA Department of BMSCE where all the Photography and videography of all the events conducted by MCA Department are displayed.

Goals:

- Creating webpage to showcase the data with all privacy and security requirements.

LIST OF FEATURES:

- **Homepage**
- **Login**
- **Event**
- **Gallery-photo & video**
- **Contact & support**

Summary:

Your project aims to create a dedicated webpage for the MCA Department of BMSCE, showcasing photography and videography of departmental events while adhering to privacy and security requirements. The webpage will feature a user-friendly interface with sections like homepage, login for authentication, event listing, gallery for photos and videos, and contact/support for user inquiries. Drawing inspiration from platforms like 500px, Vimeo, Shutterstock, and Adobe

Stock, your project seeks to offer a blend of community-driven content creation and interaction, coupled with high-quality imagery and video content.

3. User Interface Design and Prototype

1. Homepage:

- Rationale: The homepage serves as the central hub for users to navigate through the website's main functions and access essential information. It provides a visually appealing layout with clear navigation options to guide users to different sections of the website.

2. Login Page:

- Rationale: The login page allows registered users to access the website securely with authentication. It features input fields for username and password, along with options for password recovery or creating a new account if necessary.

3. Event Listing Page:

- Rationale: The event listing page displays a comprehensive list of programs and events organized by the MCA Department. Each event entry includes details such as event name, date, time, and a brief description. Users can click on individual events to view more information or access related content.

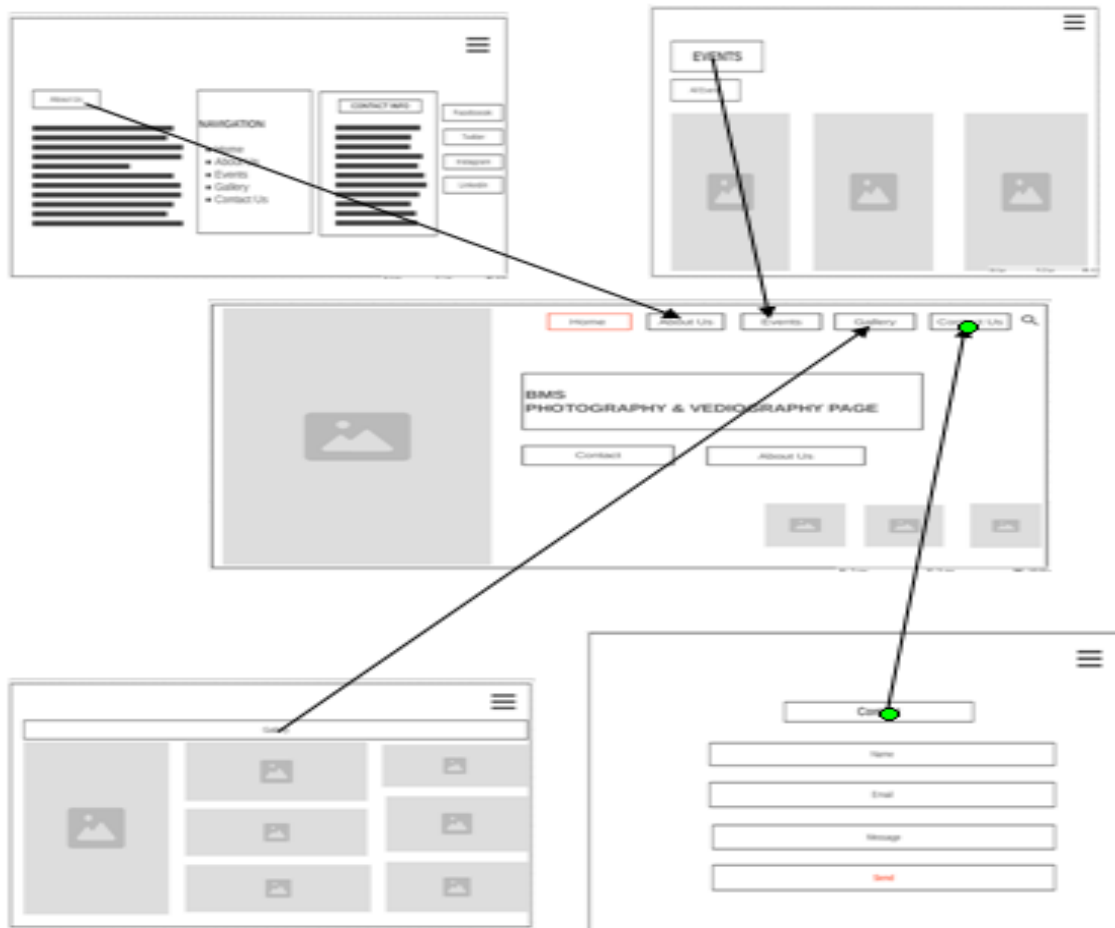
4. Gallery - Photo & Video:

- Rationale: The gallery section showcases high-quality images and videos captured during departmental events. Users can browse through different albums or categories to view specific content. Each photo or video is accompanied by a title, description, and options for sharing or downloading.

5. Contact & Support Page:

- Rationale: The contact & support page provides users with a means to get in touch with the website owner or support team for assistance, feedback, or inquiries. It features contact information such as email address, phone number, and a contact form for sending messages directly through the website

4. Navigation Structure



5. References

W3school: <https://www.w3schools.com/>

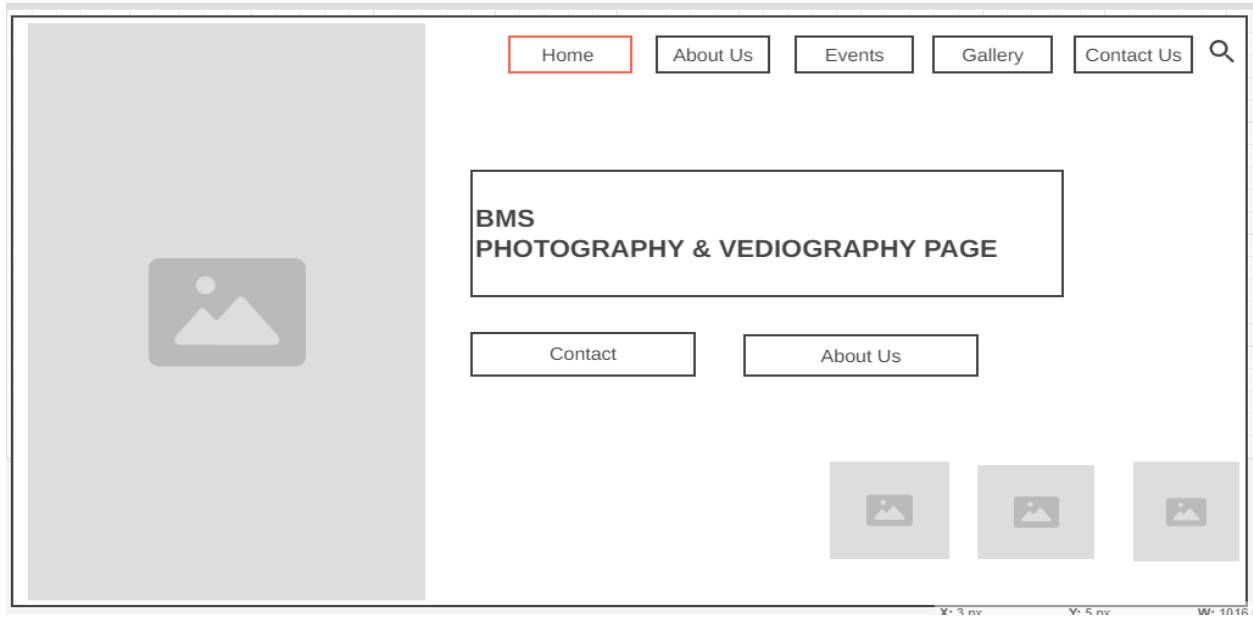
Geeksforgeeks: <http://www.geeksforgeeks.org/>

Bootstrap: <https://getbootstrap.com>

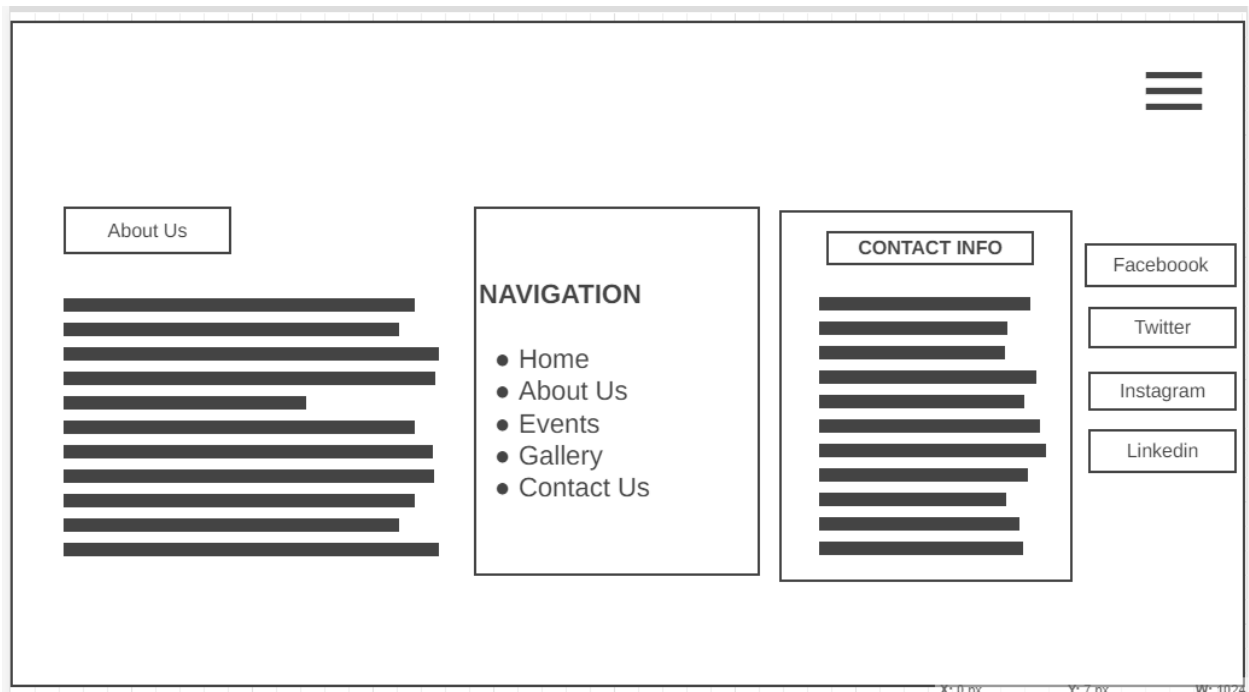
6.Additional resources

Wireframes

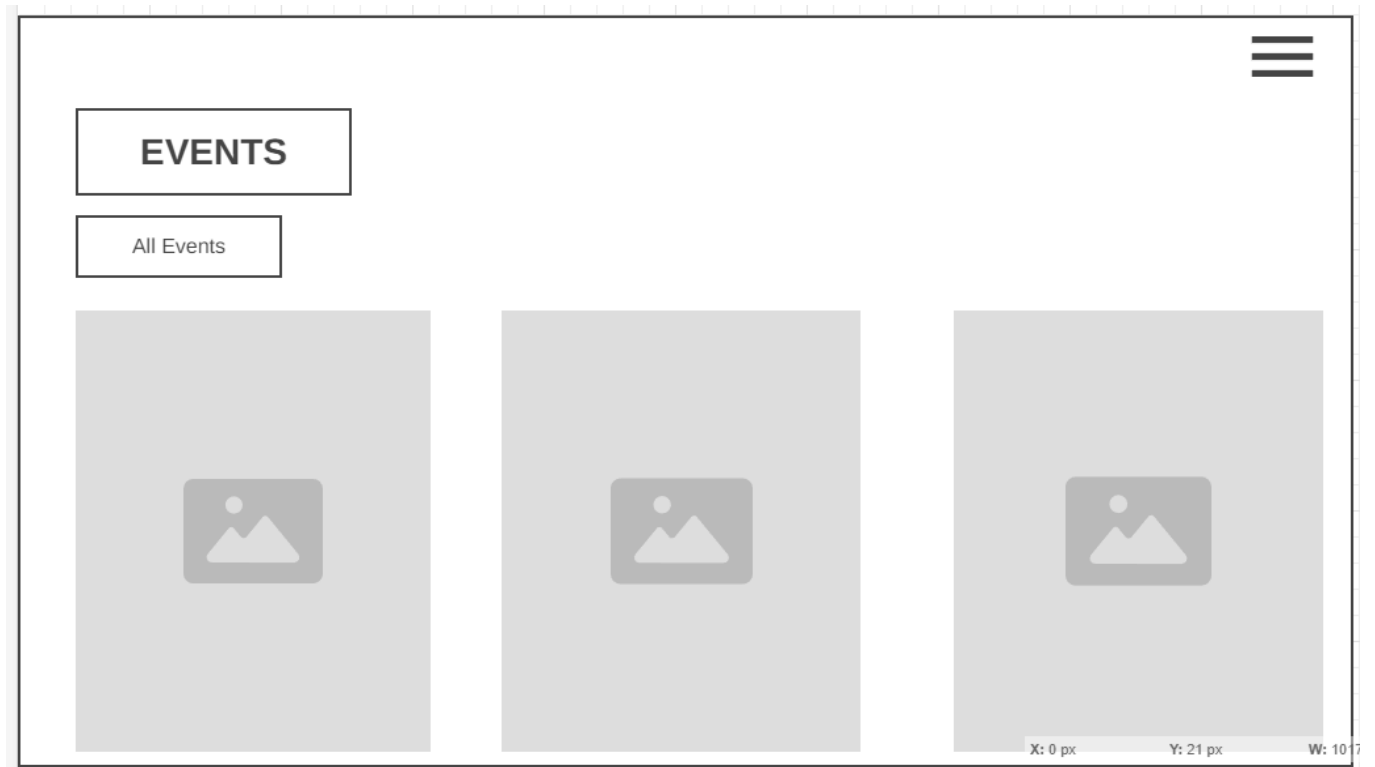
Home Page:



About Us:




Events:



Gallery:



Contact Us:

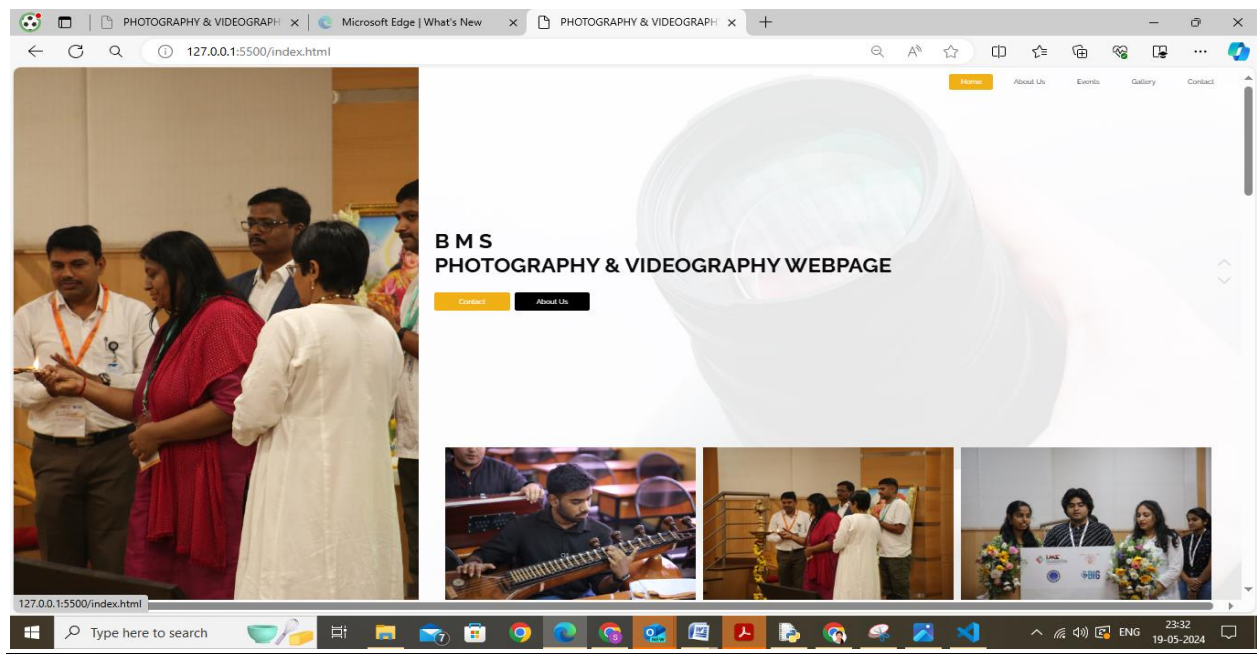
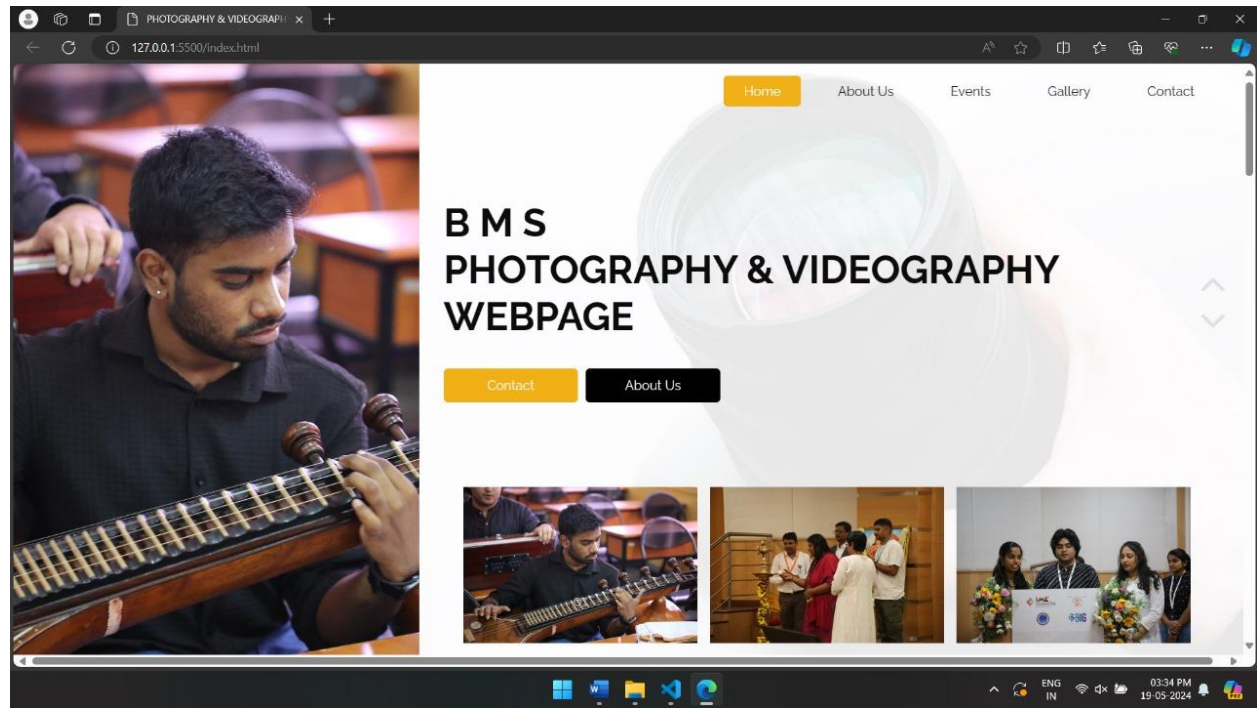


Contact

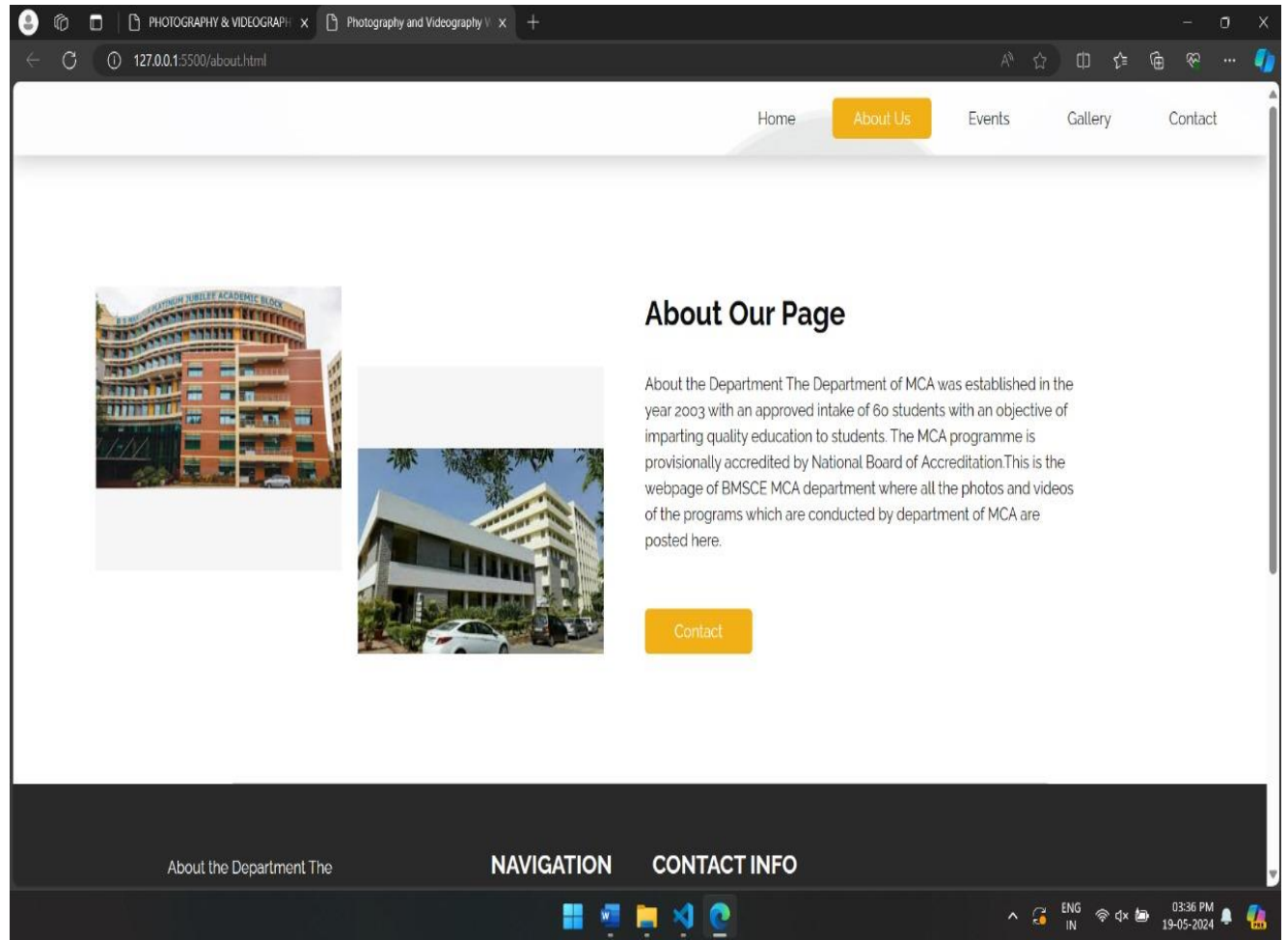
PHOTOGRAPHY AND VIDEOGRAPHY

INTERFACE DESIGN

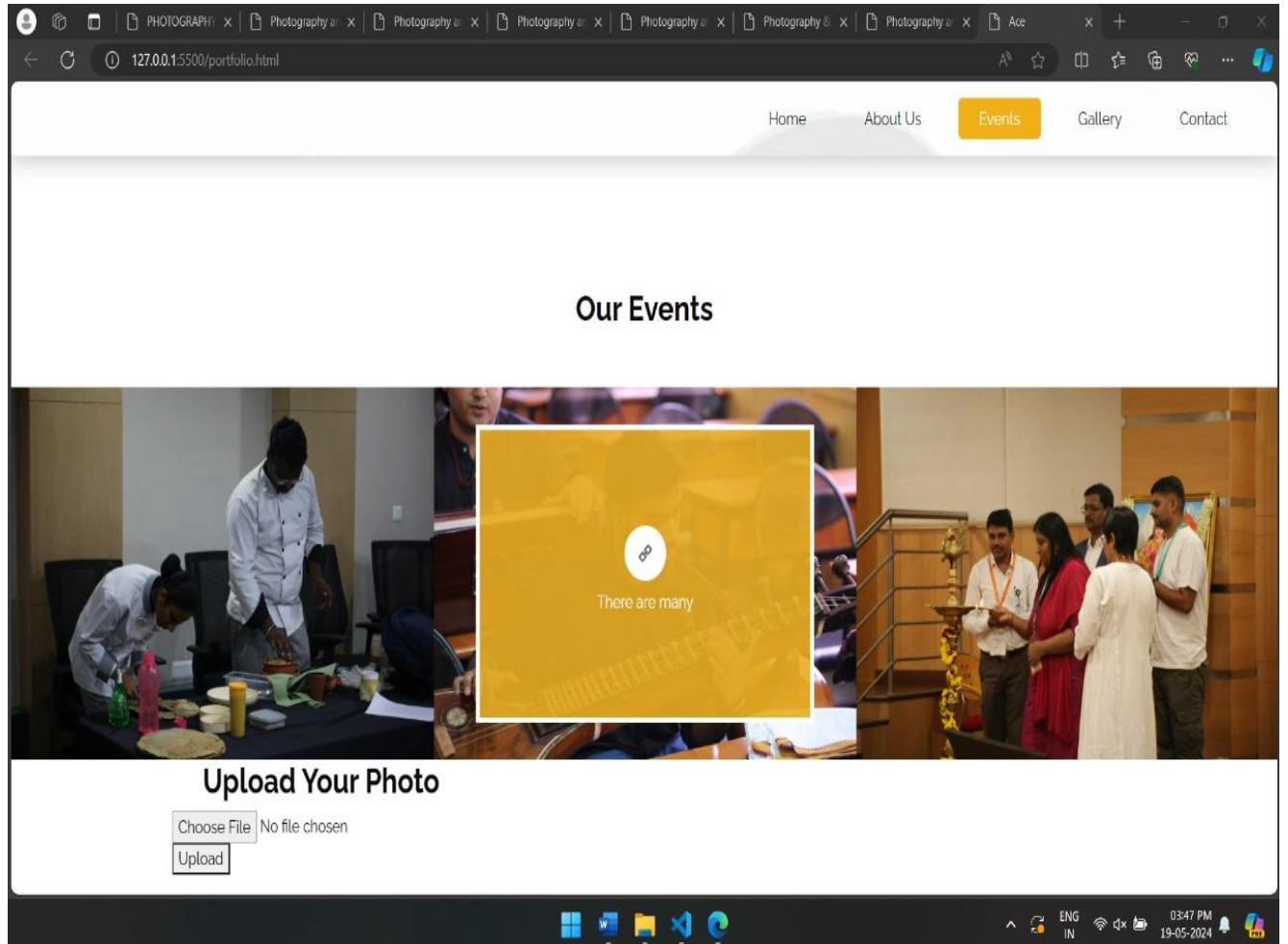
Home page



About us

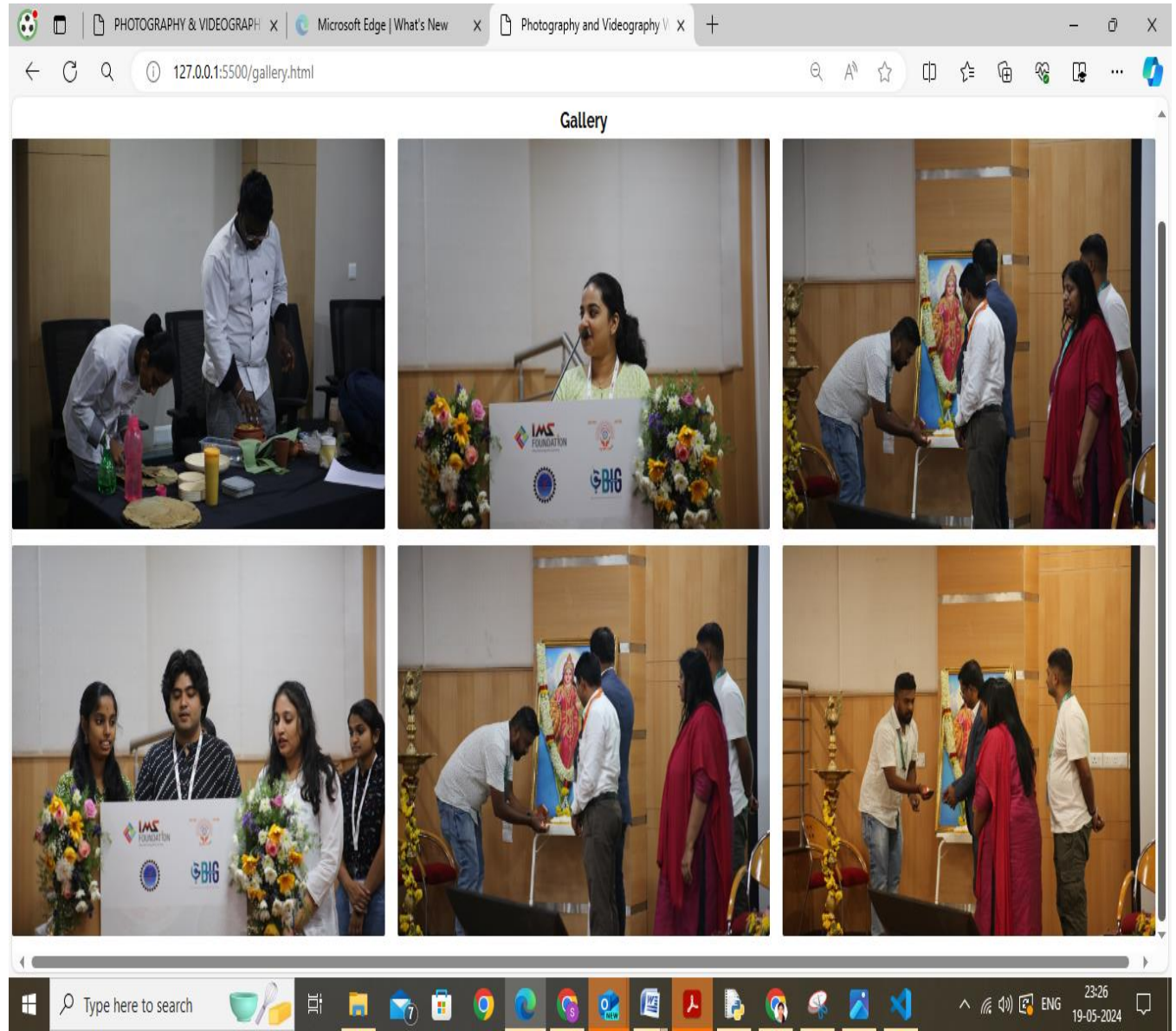


Events:



PHOTOGRAPHY AND VIDEOGRAGHY

Gallery:



Contact Us:



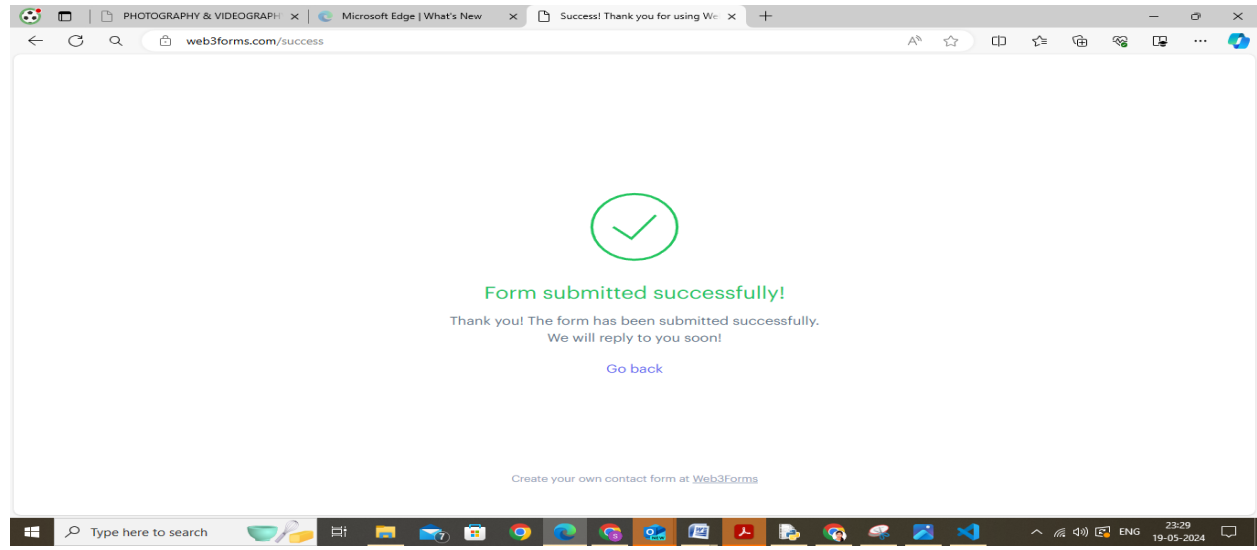
The screenshot shows a web browser window with multiple tabs open, all titled 'Photography and Video'. The address bar shows the URL '127.0.0.1:5500/contact.html'. The main content area features a contact form titled 'Get In Touch' with the following fields:

- Name
- Email
- Phone Number
- Message

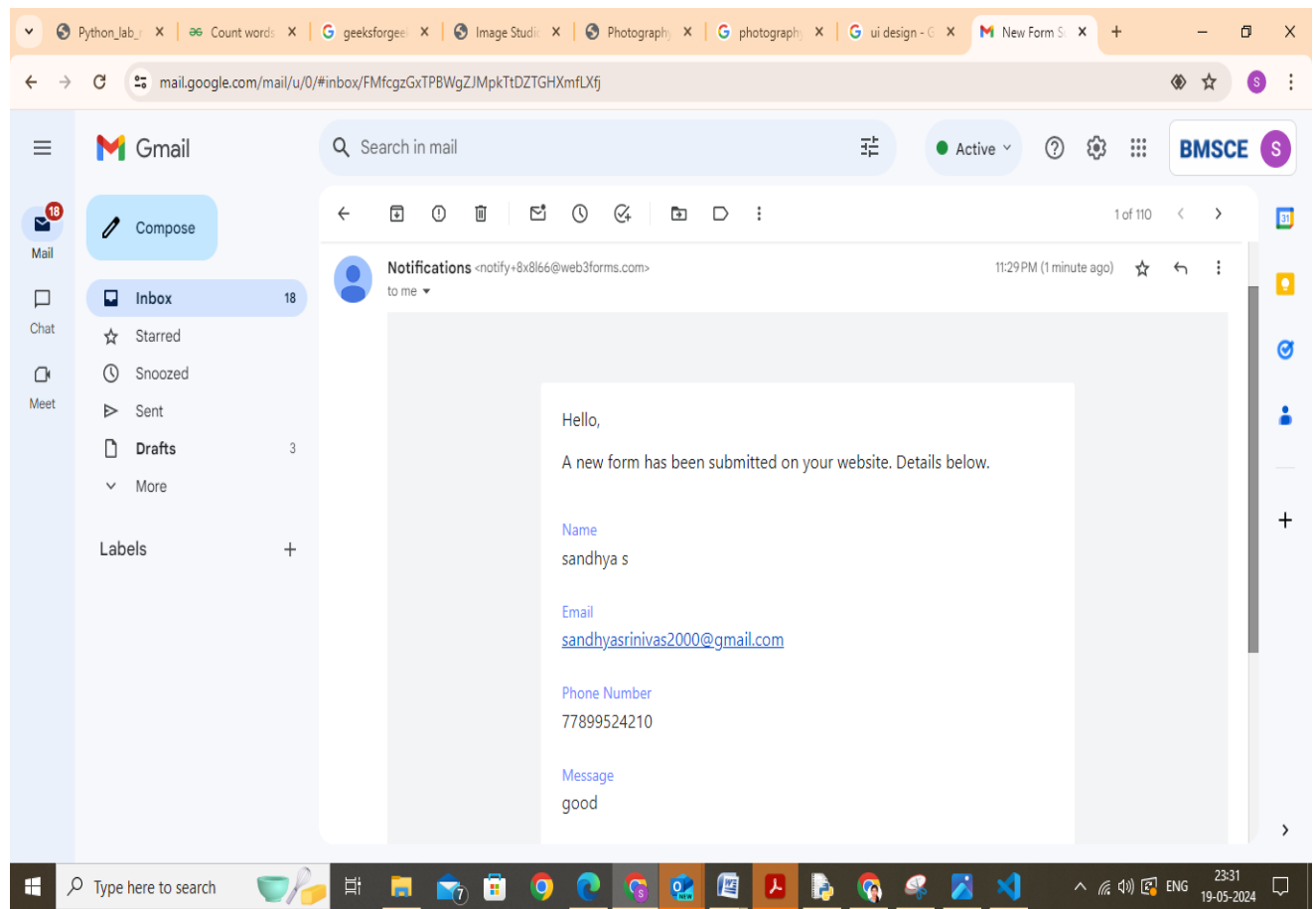
A yellow 'SEND' button is located below the message field. To the right of the form is the logo of B.M.S. College of Engineering, which is a circular gear-like emblem. The logo contains the text 'B.M.S. COLLEGE OF ENGINEERING' at the top, 'ESTD. 1946' in the center, and 'BANGALORE - 560019' at the bottom. The background of the form is a blurred image of a hand holding a camera.

PHOTOGRAPHY AND VIDEOGRAGHY

Displays email sent successfully:



Sent Email Message:



PHOTOGRAPHY AND VIDEOGRAGHY

Contact Info:

