

Results

Descriptives

Descriptives

	nominal	ordinal
N	10	10
Missing	0	0

Frequencies

Frequencies of nominal

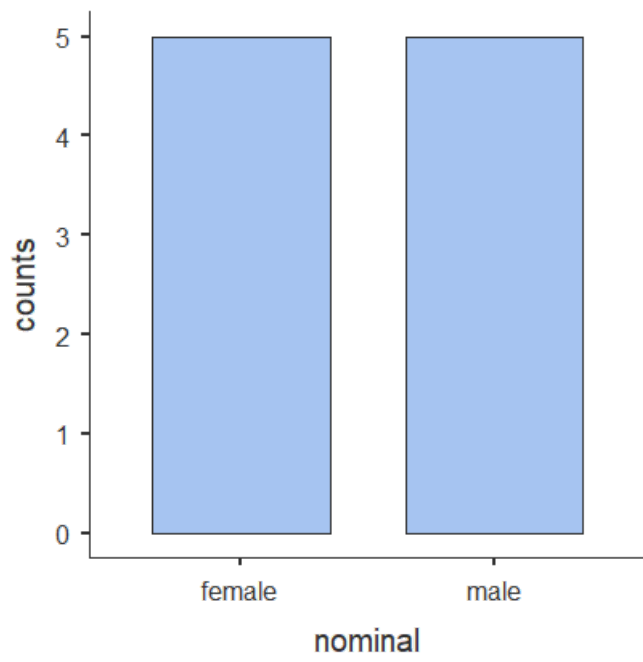
nominal	Counts	% of Total	Cumulative %
female	5	50.0 %	50.0 %
male	5	50.0 %	100.0 %

Frequencies of ordinal

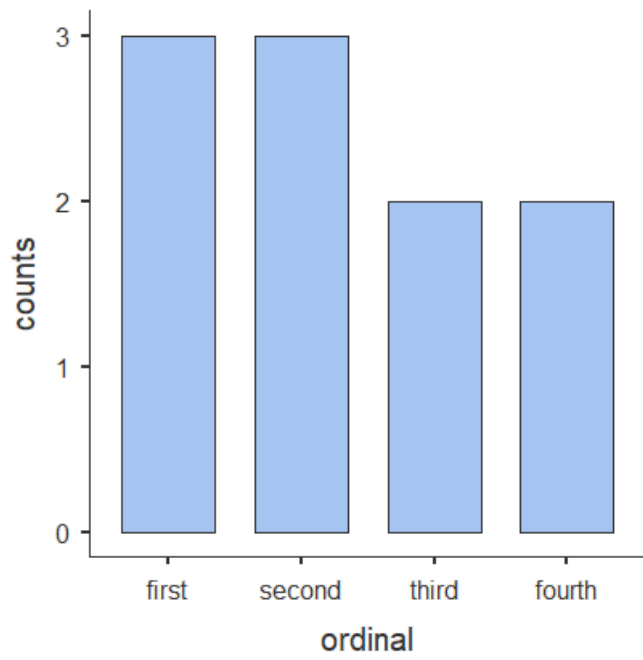
ordinal	Counts	% of Total	Cumulative %
first	3	30.0 %	30.0 %
second	3	30.0 %	60.0 %
third	2	20.0 %	80.0 %
fourth	2	20.0 %	100.0 %

Plots

nominal



ordinal



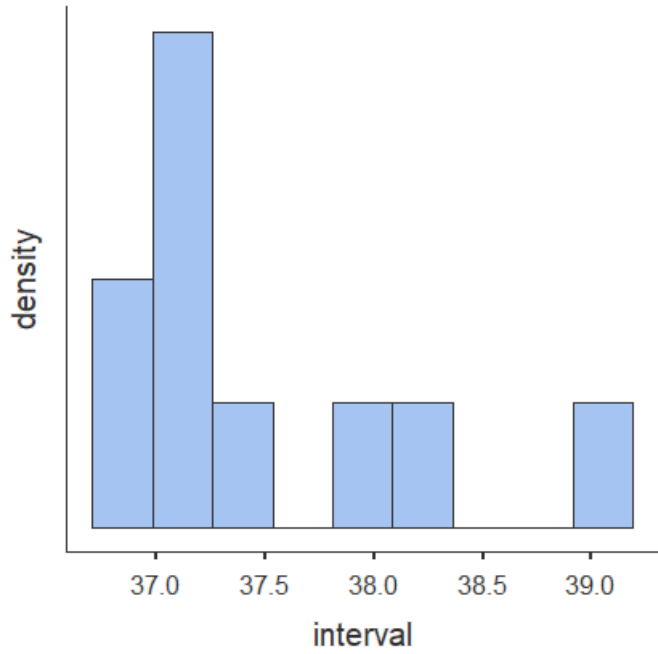
Descriptives

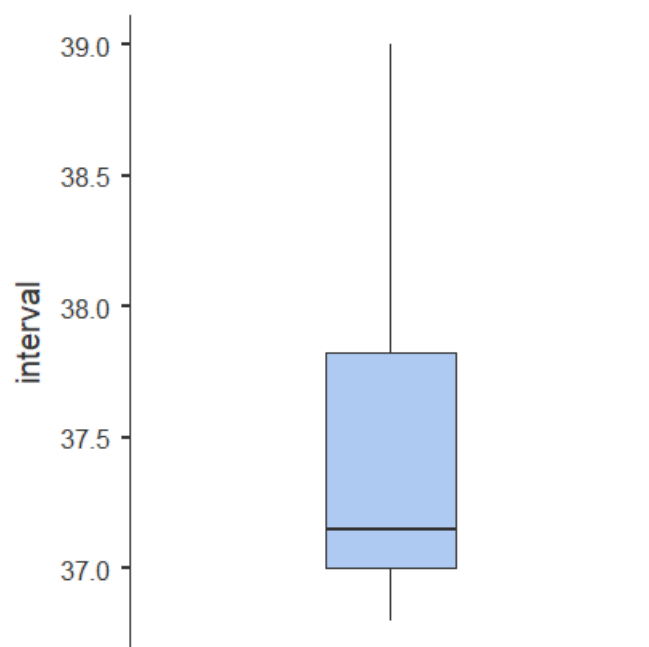
Descriptives

	interval	ratio
N	10	10
Missing	0	0
Mean	37.4	69.2
Median	37.2	69.0
Standard deviation	0.704	5.15
IQR	0.825	4.88
Range	2.20	18.0
Minimum	36.8	63.0
Maximum	39.0	81.0

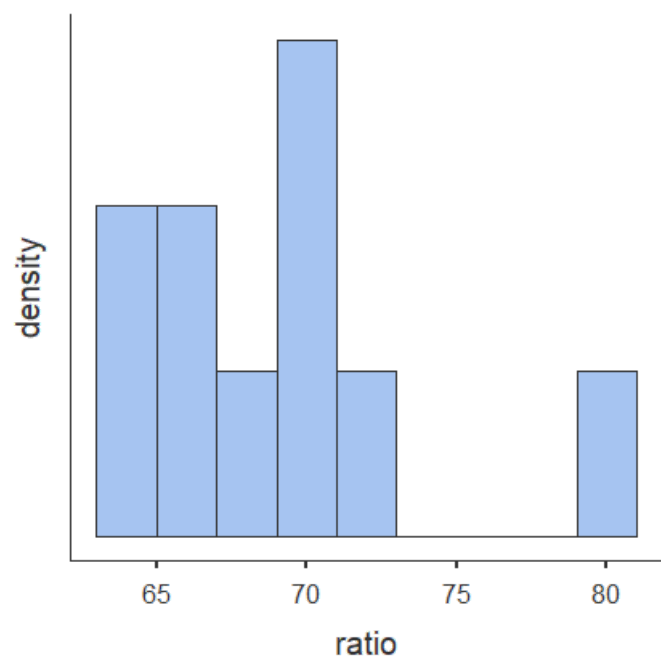
Plots

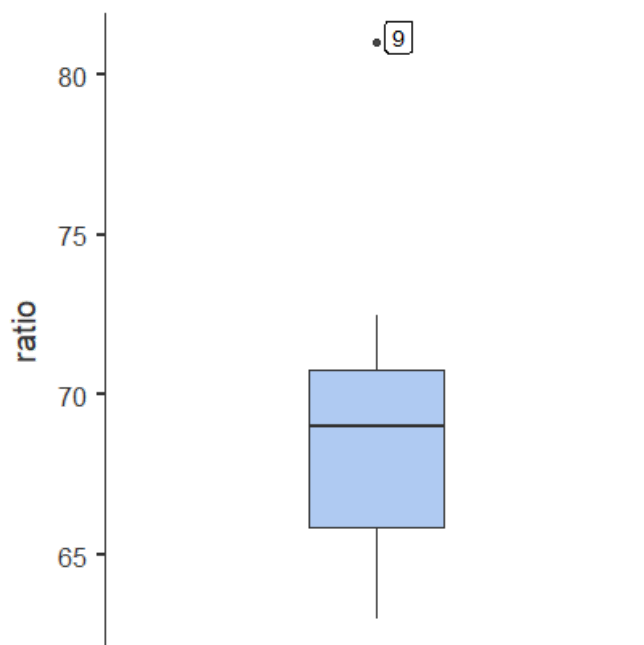
interval





ratio





References

[1] The jamovi project (2023). *jamovi*. (Version 2.4) [Computer Software]. Retrieved from <https://www.jamovi.org>.

[2] R Core Team (2022). *R: A Language and environment for statistical computing*. (Version 4.1) [Computer software]. Retrieved from <https://cran.r-project.org>. (R packages retrieved from CRAN snapshot 2023-04-07).