

VEHICLE INSURANCE INDUSTRY

Total Premiums Paid

\$21,38M

Total Vehicle Claim

\$37,93M

Fraud Risk

☐

N

☐

Y

Gender

☐

FEMALE

☐

MALE

Age Category

☐

Elderly

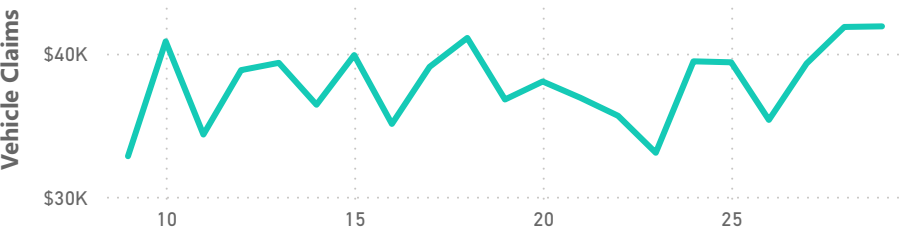
☐

Middle Aged

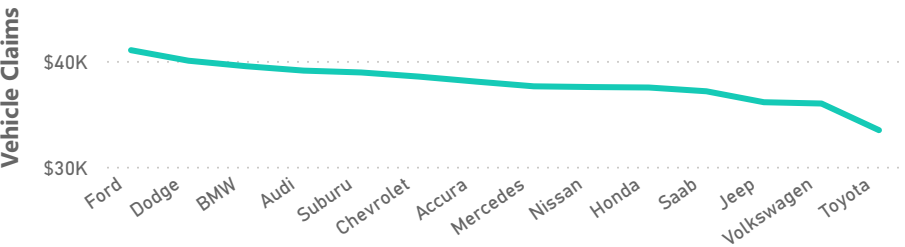
☐

Young Adult

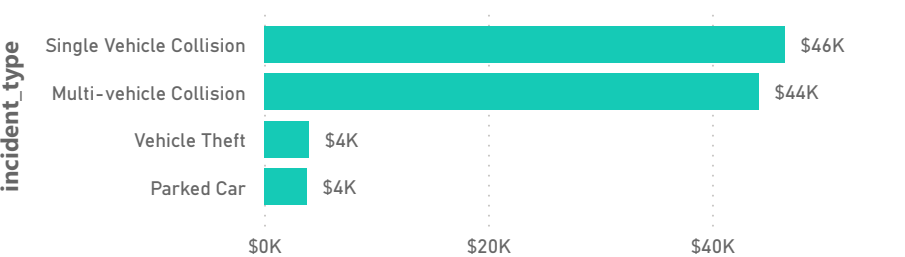
Vehicle claims by Vehicle_Age



Vehicle_claim by Auto Make



Vehicle_claim by Incident Type



insured_occupation	Average of vehicle_claim
handlers-cleaners	\$45 019,25925925926
exec-managerial	\$40 690,78947368421
transport-moving	\$40 399,30555555555
machine-op-inspct	\$39 186,55913978495
craft-repair	\$38 971,48648648649
armed-forces	\$37 814,78260869566
protective-serv	\$37 640,31746031746
prof-specialty	\$37 603,05882352941
priv-house-serv	\$37 119,15492957747
tech-support	\$36 624,10256410256
farming-fishing	\$36 058,49056603773
other-service	\$35 971,83098591549
sales	\$35 194,86842105263
adm-clerical	\$33 223,84615384616
Total	\$37 928,95

insured_education_level	Average of vehicle_claim
PhD	\$39 942,98387096774
MD	\$39 383,19444444445
Masters	\$39 212,58741258741
High School	\$37 422,625
College	\$37 345,24590163935
JD	\$36 808,88888888889
Associate	\$35 797,65517241379
Total	\$37 928,95