



# LOAN PORTFOLIO REPORT

Demographic

Loan Applications

100.0K

Total Customers

82.0K

Avg Monthly debt

18.5K

Years of Credit History

18.2

Credit Score

1.1K

FILTERS

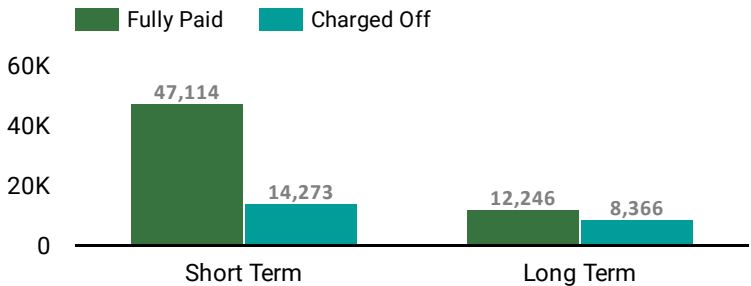
Loan ID

Loan Status

Purpose

Bankruptc...

Period and Loan Status

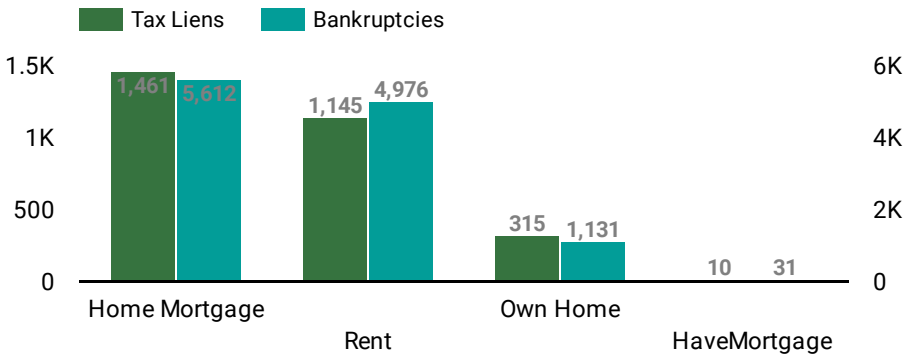


Loan Report Table

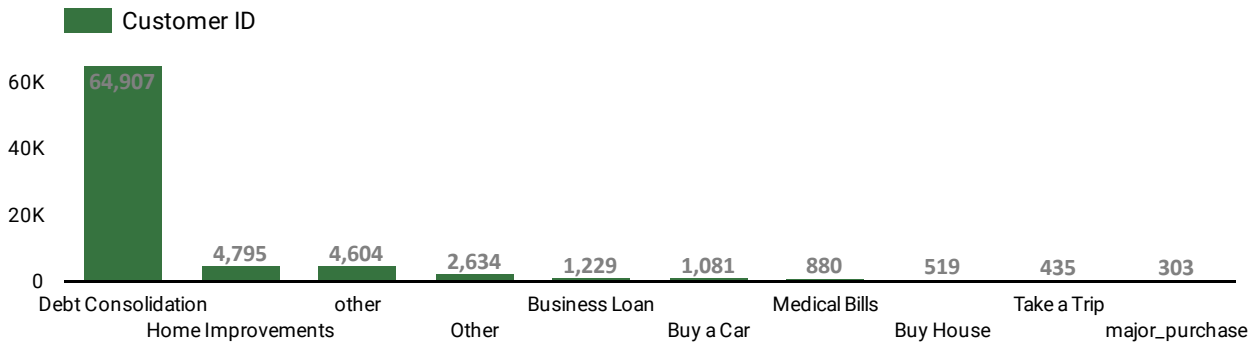
Current Lo...	Customer ID	Bankruptci...	Number of ...	Tax Liens
99999999	11,484	1,348	1,896	319
789250	3	0	0	0
789184	4	0	0	0
789096	12	0	0	0

1 - 100 / 22004

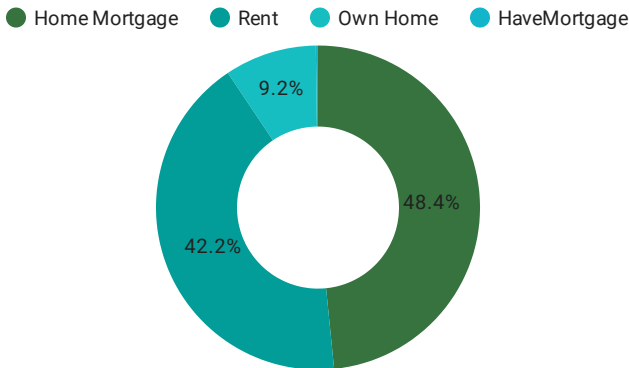
Tax liens & Bankruptcies by Home Ownership



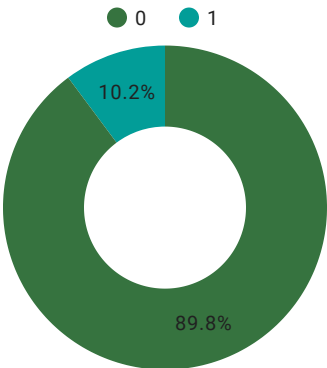
Loan Purpose



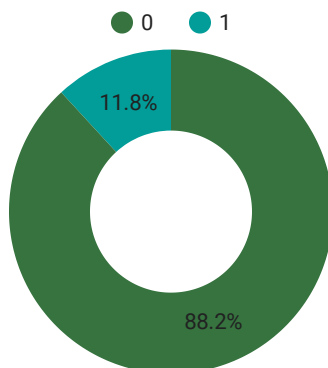
Home Ownership by Customer



Bankruptcies by Customer



Credit Problems by Customer





Loan Amount

11.8M

Annual Income

1.4M

Credit Score

1.1K

Open Credit

760.8K

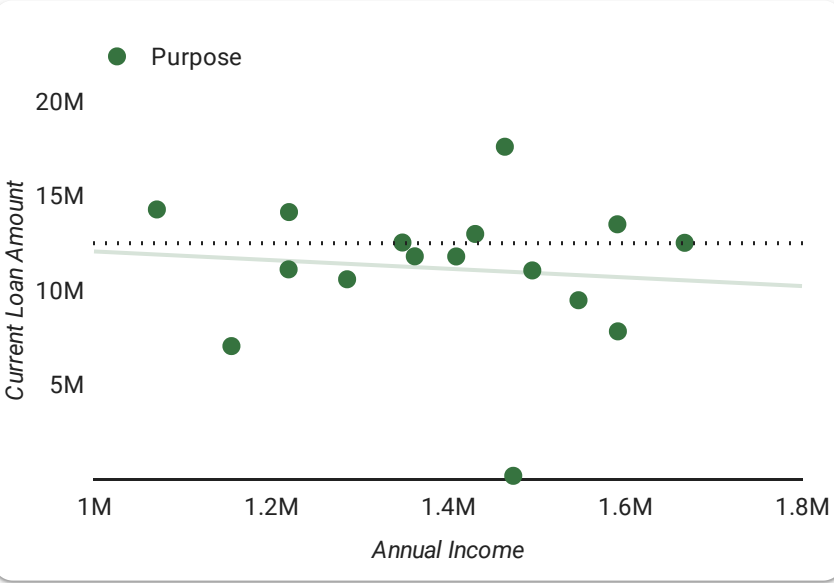
FILTER

Customer ID

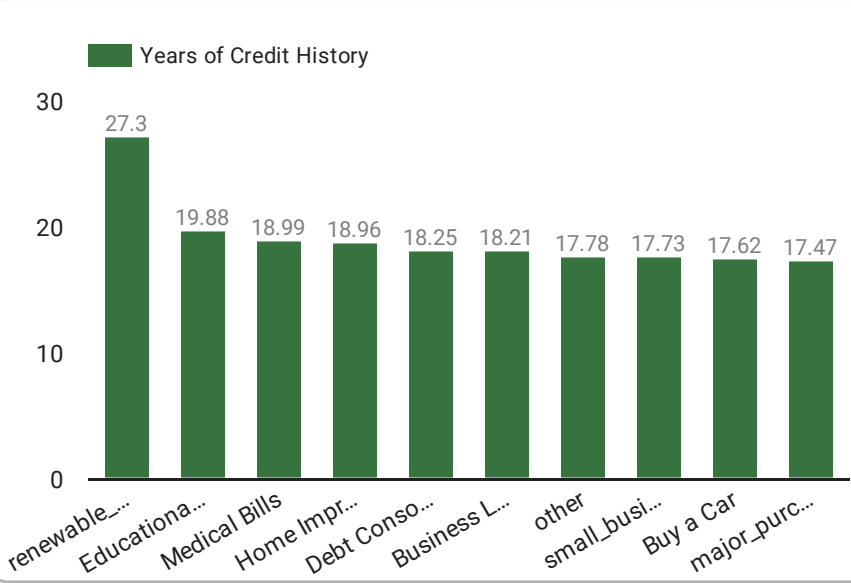


Customer ID ▾	Annual Income	Current Loan Amount	Monthly Debt	Years of Credit History	Credit Score
ffff6cf8-4779-48be-9fc1-5a...	2,051,582	439,912	29,919.11 <div></div>	11.3 <div></div>	690 <div></div>
ffff1be7-7ce4-479a-9eda-6...	892,107	351,648	25,796.68 <div></div>	29.9 <div></div>	720 <div></div>
fffee060-71f1-426a-8ce3-d...	1,417,305	218,812	13,110 <div></div>	15.7 <div></div>	744 <div></div>
fffdceed-eefe-48e6-97a1-1...	4,206,182	757,614	68,350.22 <div></div>	16.9 <div></div>	665 <div></div>
fffc6027-7506-4a93-bf58-6...	888,763	50,167,793.5	12,146.51 <div></div>	12 <div></div>	678 <div></div>
fffb539b-938b-41be-9c42-...	233,700	112,750	1,674.85 <div></div>	9.9 <div></div>	739 <div></div>
fffb13c5-21c1-4854-bc65-4...	560,880	227,304	4,057.07 <div></div>	6.6 <div></div>	726 <div></div>
fffa8d61-a807-4ca9-ad29-...	1,826,603	99,999,999	15,008.48 <div></div>	30.2 <div></div>	730 <div></div>
1 - 50000 / 81999 < >					

Purpose by Annual Income & Current Loan Amount



Years of Credit History by Purpose



Delinquent accounts

