

Credit Card Transaction Report

Revenue

55M

Total Interest

8M

Amount

45M

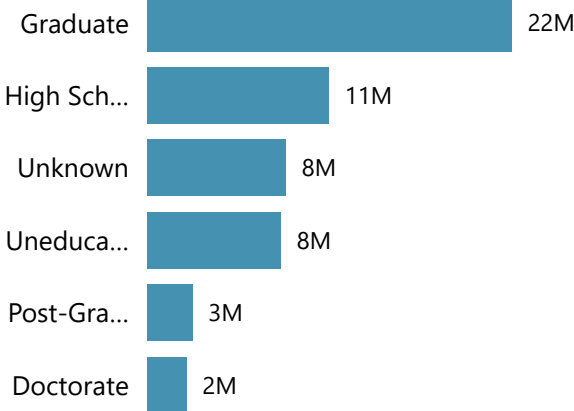
Trans Count

656K

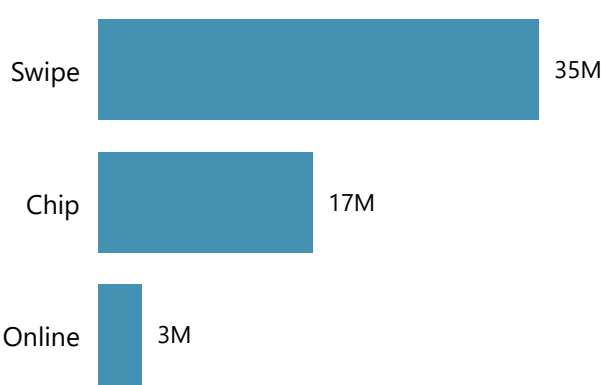
Card_Category Revenue Total_Trans_Amt Interest_Earned

Blue	46139398	36957875	6495888
Silver	5586332	4586746	812081
Gold	2454072	2024078	373784
Platinum	1135608	953314	161629
Total	55315410	44522013	7843382

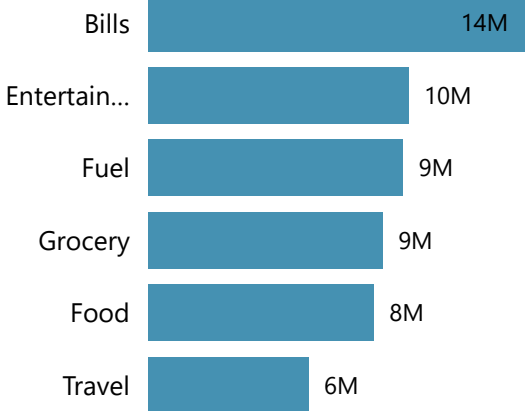
Revenue by Education



Revenue by Use Chip



Revenue by Expenditure



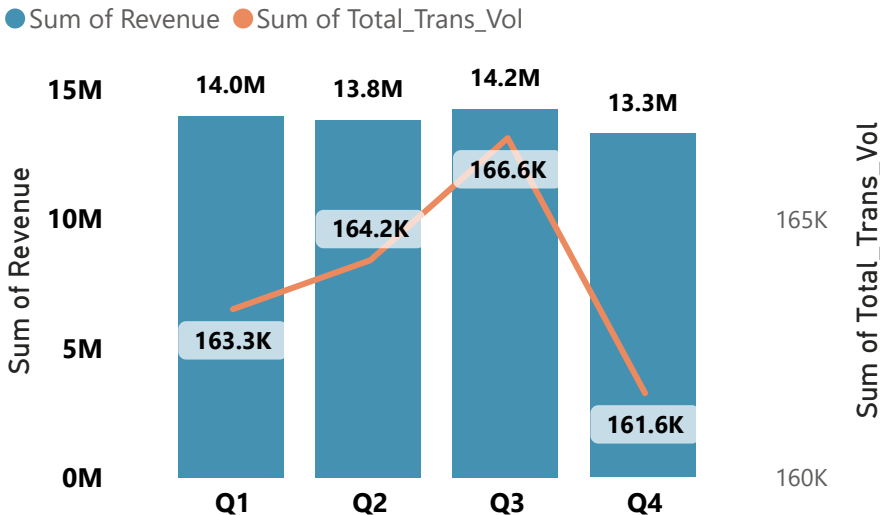
Q4

Q3

Q2

Q1

QTR Revenue and Total Trans Count



Week_Start_Date

All

F

M

Silver

Blue

Gold

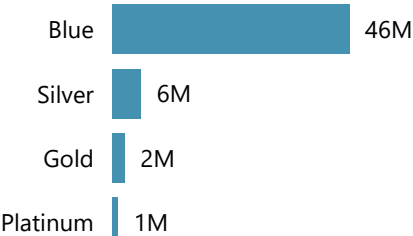
Plati...

Med

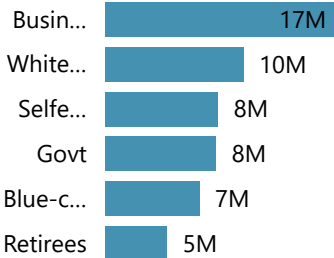
Low

High

Revenue by Card Category



Revenue by Customer Job



Credit Card Customer Report

Revenue

55M

Total Interest

8M

Income

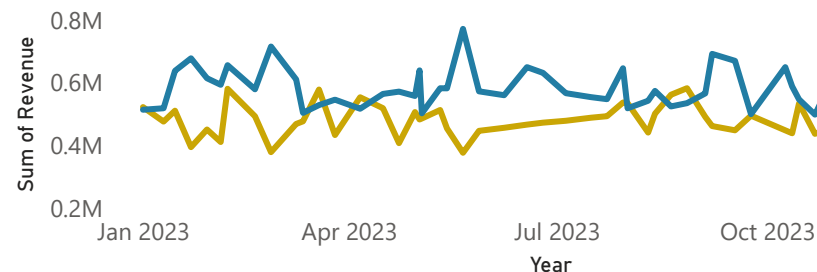
576M

CSS

32.2K

Revenue by Week

Gender ● F ● M



Q4

Q3

Q2

Q1

Week_Start_Date

All

Swipe

Online

Chip

Silver

Blue

Gold

Plati...

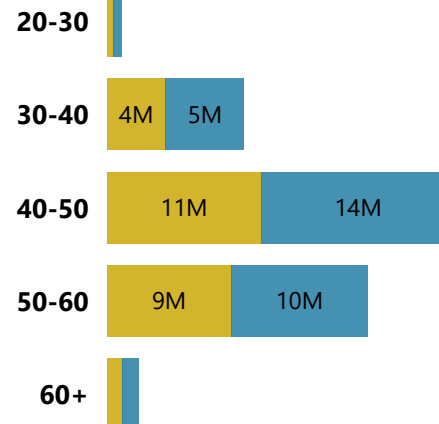
M

30M

F

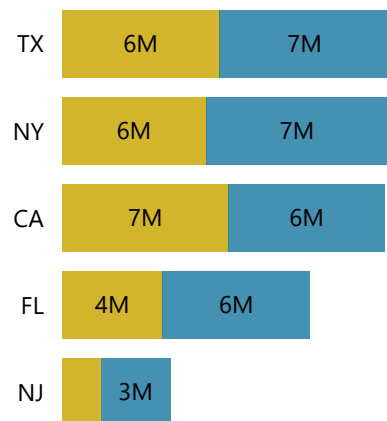
25M

Revenue by Age Group

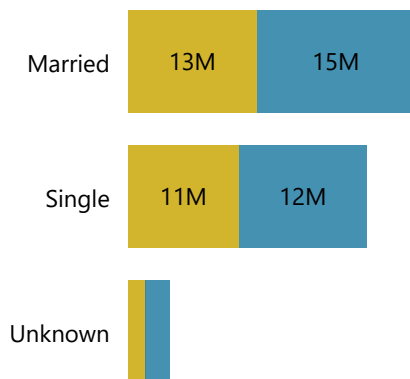


Customer_Job	Sum of Income	Revenue	Interest_Earned
Retirees	48675030	4535184	630359
Blue-collar	72262158	6904279	952801
Selfemployeed	75313288	8261758	1119742
Govt	88773989	8111701	1160016
Total	575914439	55315410	7843382

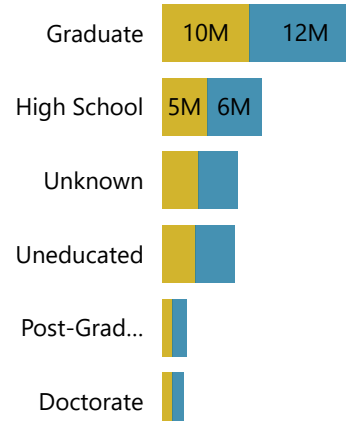
Top 5 States



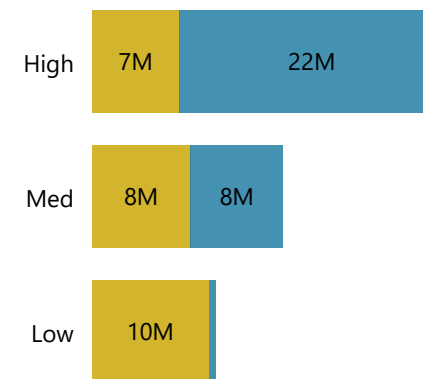
Revenue by Marital Status



Revenue by Education



Revenue by Income



Revenue by Dependent

