



Credit Card Transaction Report

Week_Start_Date

All

Count
656K

Amount
45M

Total Interest
8M

Revenue
55M

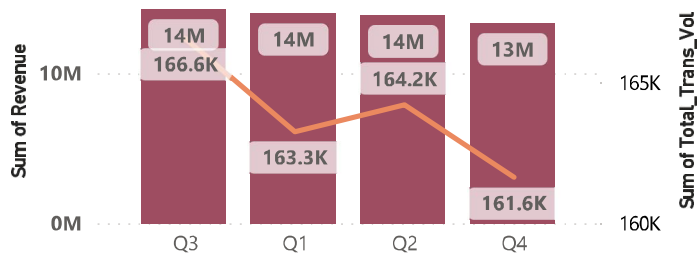
Platinum Blue Gold Silver

Med Low High

F M

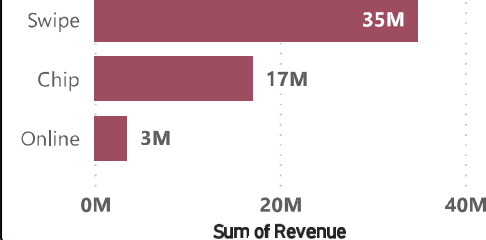
QTR Revenue and total transaction count

Sum of Revenue Sum of Total_Trans_Vol

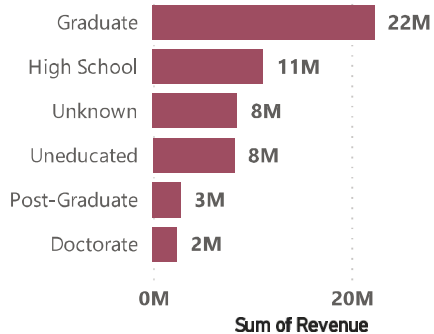


Card_Category	Sum of Revenue	Sum of Total_Trans_Amt	Sum of Interest_Earned
Blue	46139398	36957875	6495888
Gold	2454072	2024078	373784
Platinum	1135608	953314	161629
Silver	5586332	4586746	812081
Total	55315410	44522013	7843382

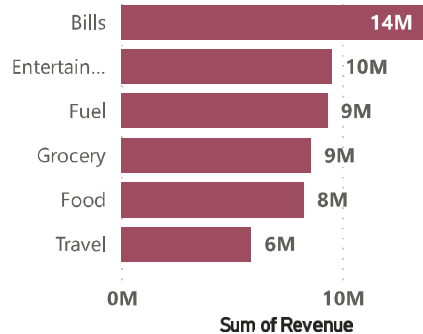
Revenue by Use_Chip



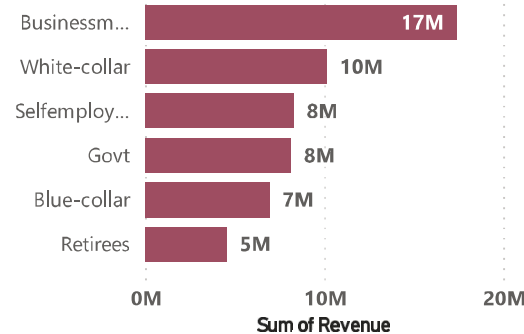
Revenue by Education level



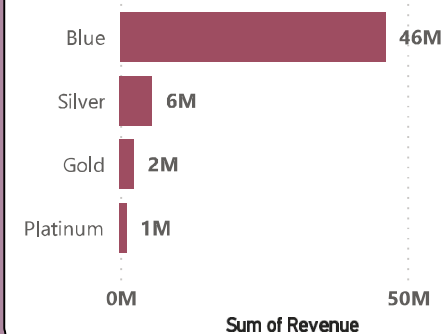
Revenue by Expenditure Type



Revenue by Job



Revenue by Card Category



Credit Card Customer Report



Week_Start_Date
All

Revenue

55M

Total Interest

8M

Cust_Satisfaction_Score



Swipe

Online

Chip

Silver

Blue

Gold

Platinum

Income

576M

CSS

3.19

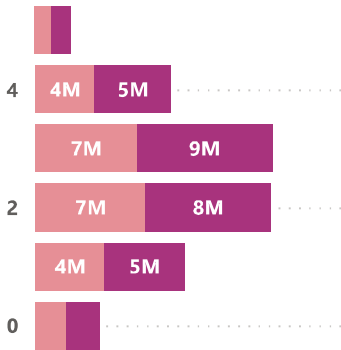
M

30M

F

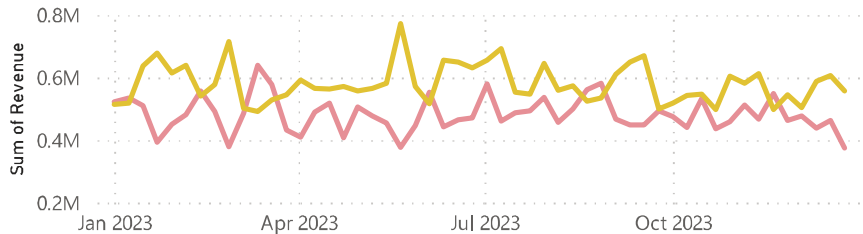
25M

Revenue by dependent

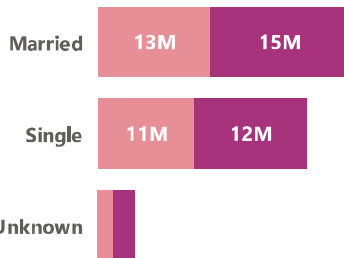


Customer_Job	Sum of Revenue	Sum of Interest_Earned	Sum of Income
Blue-collar	6904279	952801	72262158
Businessman	17387832	2539390	186959919
Govt	8111701	1160016	88773989
Retirees	4535184	630359	48675030
Selfemployeed	8261758	1119742	75313288
White-collar	10114656	1441074	103930055
Total	55315410	7843382	575914439

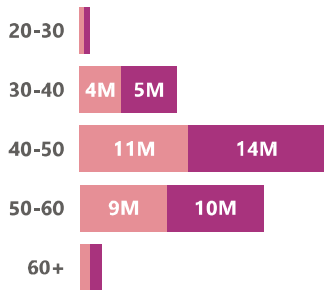
Revenue by week



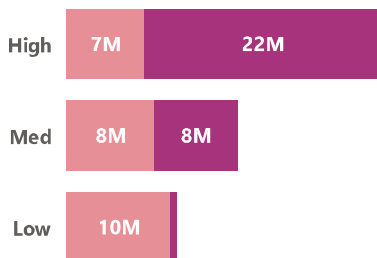
Revenue by Marital Status



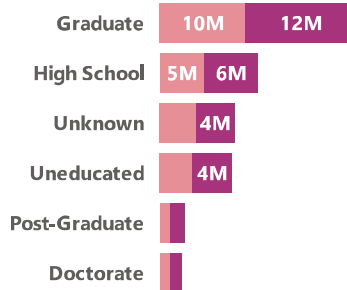
Revenue by Age Group



Revenue by Income Group



Revenue by Education



Top 5 states

