

# Super Store Sales Dashboard

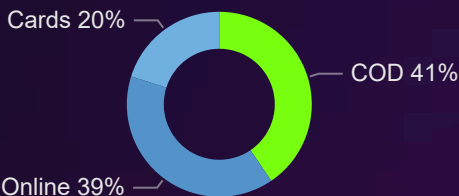
Sales  
**341.0K**

Quantity  
**5239**

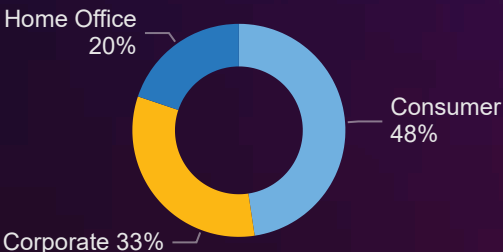
Ship Days  
**4.0**

Profit  
**27.5K**

Sales by Payment Mode



Sales by Segment



Sales by Region



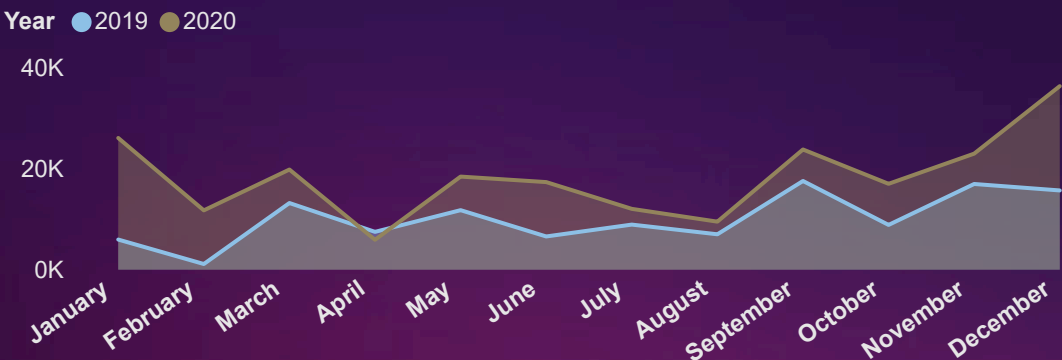
Central

East

South

West

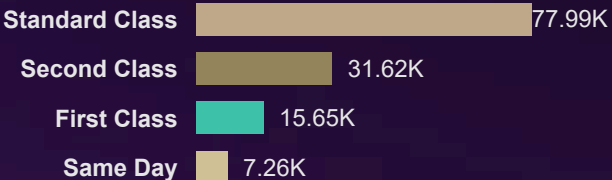
Sales by Month



Profit by Month



Sales by Ship Mode



Sales by SubCategory



Sales by Category



# SuperStore Sales Forecast 15 days

