

### Pizza wise total Revenue

All values are in Rupees

Pizza Type	revenue
thai_ckn_l	29.26K
five_cheese_l	26.07K
four_cheese_l	23.62K
spicy_ital_l	23.01K
big_meat_s	22.97K
southw_ckn_l	21.08K
bbq_ckn_l	20.58K
cali_ckn_l	19.24K
classic_dlx_m	18.90K
mexicana_l	17.56K
bbq_ckn_m	16.01K
cali_ckn_m	15.81K
ital_supr_m	15.53K
ital_supr_l	15.50K
hawaiian_l	15.16K
ital_cpcllo_l	15.01K
peppr_salami_l	14.44K
the_greek_xl	14.08K
sicilian_l	12.41K
ckn_alfredo_m	11.78K
pepperoni_m	11.74K
napolitana_l	11.60K
brie_carre_s	11.59K
pepperoni_l	11.10K
hawaiian_s	10.71K
veggie_veg_m	10.16K
prsc_argla_m	9.87K
classic_dlx_l	9.70K
classic_dlx_s	9.59K
sicilian_m	9.33K
sicilian_s	9.20K
calabrese_m	9.13K
prsc_argla_l	9.03K
spinach_fet_l	9.01K
spinach_fet_m	8.99K
southw_ckn_m	8.94K
veggie_veg_l	8.65K
four_cheese_m	8.64K
soppressata_l	8.40K
ckn_pesto_l	8.28K
ital_veggie_m	8.14K

thai_ckn_m	8.06K
mediterraneo_l	7.49K
pepperoni_s	7.32K
mexicana_m	7.28K
green_garden_s	7.20K
peppr_salami_m	7.06K
napolitana_m	6.83K
spicy_ital_m	6.73K
pep_msh_pep_l	6.72K
ital_cpcllo_m	6.46K
hawaiian_m	6.40K
cali_ckn_s	6.36K
pep_msh_pep_s	6.36K
bbq_ckn_s	6.17K
thai_ckn_s	6.12K
spin_pesto_l	5.89K
spinach_supr_l	5.87K
pep_msh_pep_m	5.76K
napolitana_s	5.65K
calabrese_l	5.59K
veggie_veg_s	5.57K
prsc_argla_s	5.30K
spinach_fet_s	5.27K
the_greek_l	5.23K
spicy_ital_s	5.09K
spin_pesto_s	5.05K
spinach_supr_s	5.00K
green_garden_m	4.83K
southw_ckn_s	4.68K
spin_pesto_m	4.65K
ckn_pesto_m	4.62K
the_greek_m	4.50K
soppressata_m	4.42K
spinach_supr_m	4.41K
mediterraneo_m	4.40K
peppr_salami_s	4.03K
ital_veggie_l	3.99K
ckn_alfredo_l	3.90K
ital_veggie_s	3.89K
ckn_pesto_s	3.80K
the_greek_s	3.65K
ital_cpcllo_s	3.62K
soppressata_s	3.60K
mediterraneo_s	3.47K
ital_supr_s	2.45K
mexicana_s	1.94K
green_garden_l	1.92K

ckn_alfredo_s	1.22K
calabrese_s	1.21K
the_greek_xxl	1.01K
<b>Grand Total</b>	<b>817.86K</b>

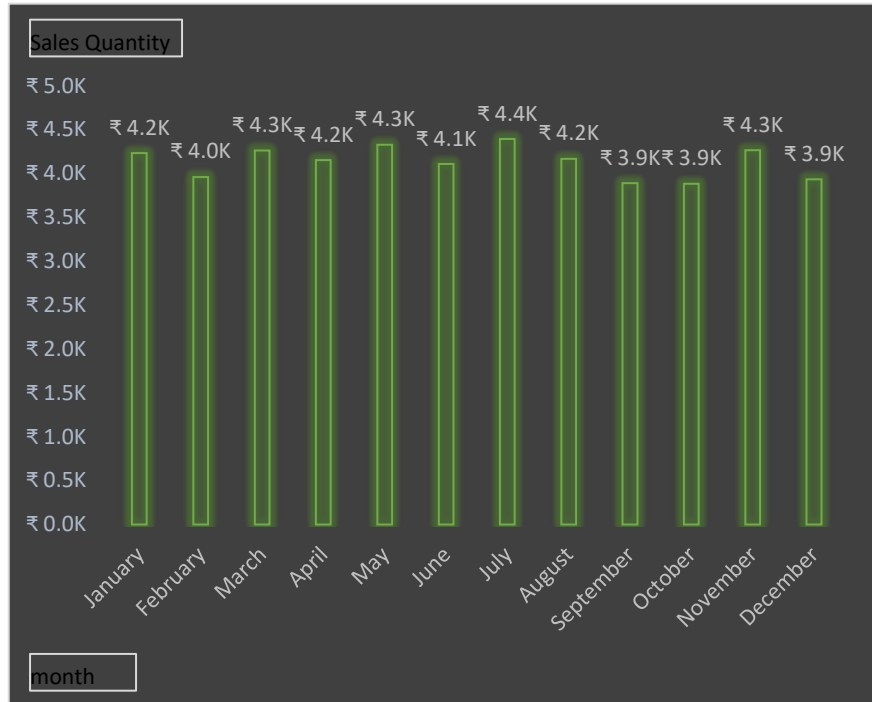
### Top 5 Pizzas by quantity sold

Pizza Type	quantity sold	% of total_sales
big_meat_s	1914	8.8%
classic_dlx_m	1181	6.4%
five_cheese_l	1409	5.6%
four_cheese_l	1316	5.8%
thai_ckn_l	1410	5.0%

## Sales Amount per Month

All values are in Rupees

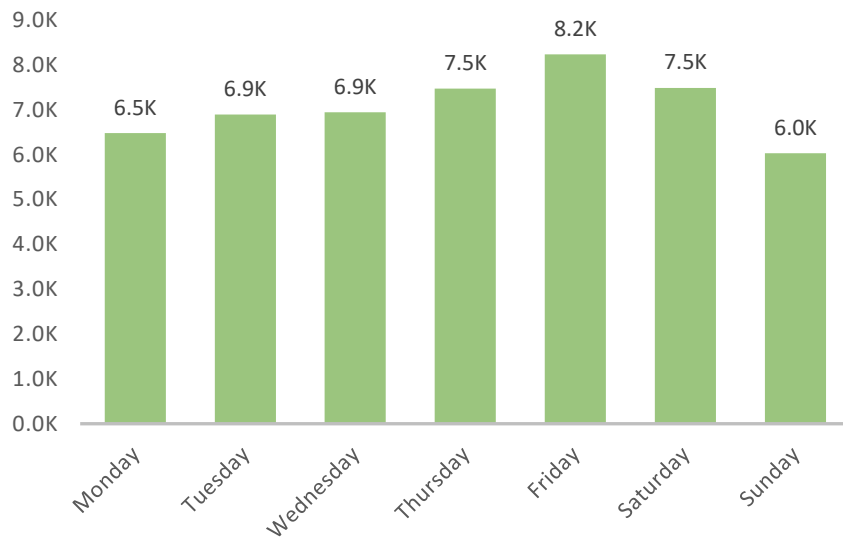
month	Sales Quantity
January	₹ 4.2K
February	₹ 4.0K
March	₹ 4.3K
April	₹ 4.2K
May	₹ 4.3K
June	₹ 4.1K
July	₹ 4.4K
August	₹ 4.2K
September	₹ 3.9K
October	₹ 3.9K
November	₹ 4.3K
December	₹ 3.9K



## Total no of Orders per day

day	total no of orders
Monday	6.5K
Tuesday	6.9K
Wednesday	6.9K
Thursday	7.5K
Friday	8.2K
Saturday	7.5K
Sunday	6.0K

total no of orders

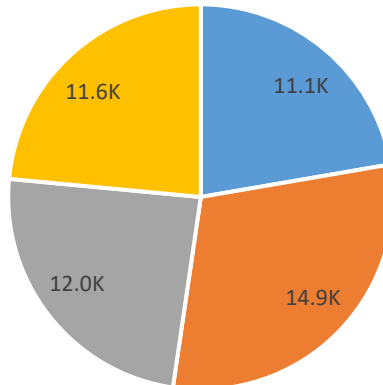


Day

## Quanties sold per category

Pizza Category	quanties sold
Chicken	11.1K
Classic	14.9K
Supreme	12.0K
Veggie	11.6K

quanties sold



category

- Chicken
- Classic
- Supreme
- Veggie

## Average order per Pizza size

Pizza Size	avg order
L	1.023
M	1.016
S	1.019
XL	1.015
XXL	1

avg order



size

- L
- M
- S
- XL
- XXL



Total price per size & category	
Pizza	total price
<b>L</b>	<b>₹ 620.70</b>
Chicken	₹ 124.50
Classic	₹ 151.75
Supreme	₹ 165.00
Veggie	₹ 179.45
<b>M</b>	<b>₹ 495.75</b>
Chicken	₹ 100.50
Classic	₹ 120.25
Supreme	₹ 131.50
Veggie	₹ 143.50
<b>S</b>	<b>₹ 400.40</b>
Chicken	₹ 76.50
Classic	₹ 91.25
Supreme	₹ 123.15
Veggie	₹ 109.50
<b>XL</b>	<b>₹ 25.50</b>
Classic	₹ 25.50
<b>XXL</b>	<b>₹ 35.95</b>
Classic	₹ 35.95
<b>Grand Total</b>	<b>₹ 1,578.30</b>