

# Currency Conversion Table

Total Amount In Euro

€ 519.05bn

Date Slider

1/1/2021



3/31/2021



Previous Month Amount In Euro

(Blank)

## Currency Conversion Table

Date	Training ID	Currency	Learners	Amount	Total amount(New)	EURO Conversion Rate	Euro Amount
01-Mar-21	T - 123419	USD	1007	223,806.30	209,707,368.15	0.98	€ 205,513,220.79
23-Jan-21	T - 123419	USD	904	230,756.81	192,625,461.56	0.98	€ 188,772,952.33
13-Mar-21	T - 123419	USD	930	216,625.44	190,557,164.05	0.98	€ 186,746,020.77
29-Jan-21	T - 123431	USD	857	232,687.42	185,762,280.74	0.98	€ 182,047,035.13
01-Feb-21	T - 123419	USD	1019	197,399.67	185,445,773.24	0.98	€ 181,736,857.78
01-Mar-21	T - 123421	USD	1225	149,939.90	183,371,052.04	0.98	€ 179,703,631.00
28-Mar-21	T - 123431	USD	761	245,494.39	179,150,871.96	0.98	€ 175,567,854.52
01-Jan-21	T - 123419	USD	1000	189,781.36	178,362,473.92	0.98	€ 174,795,224.44
02-Mar-21	T - 123419	USD	985	207,055.98	176,210,449.53	0.98	€ 172,686,240.54
15-Jan-21	T - 123419	USD	774	239,935.84	175,173,450.08	0.98	€ 171,669,981.08
<b>Total</b>			<b>1487343</b>	<b>244,216,690.55</b>	<b>529,645,417,798.06</b>	<b>0.98</b>	<b>€ 519,052,509,442.10</b>

# Key Performance Index

Date Slider

2/2/2021



3/2/2021



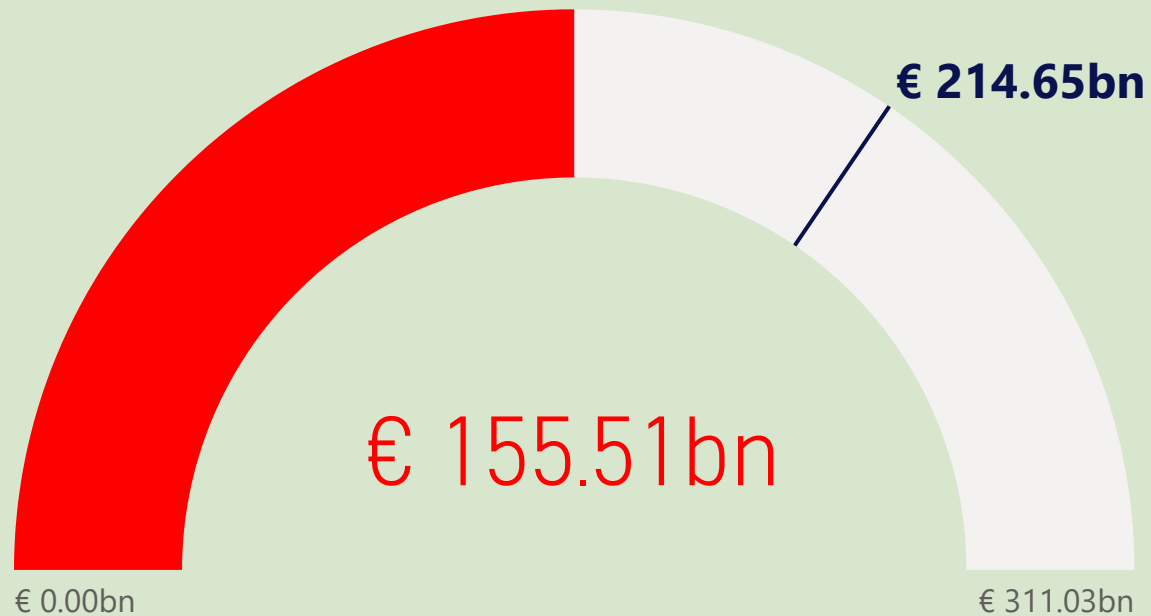
Total Amount In Euro

€ 155.51bn

Previous Month Amount In  
Euro

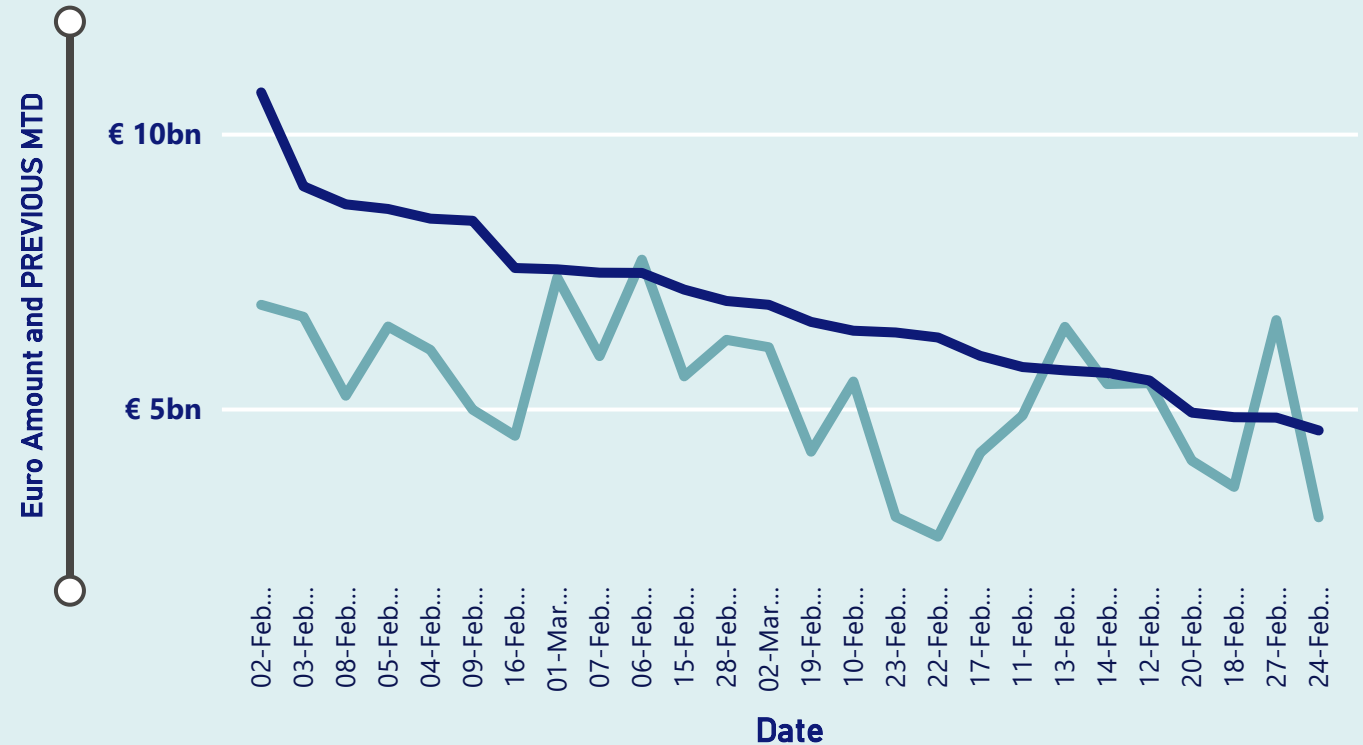
€ 214.65bn

Total Amount in Euro and Previous Month  
Total Amount in Euro



Line Chart for Comparing Two Months Amount

● Euro Amount ● PREVIOUS MTD



Total Amount Spend

€ 519.05bn

# Analysis Dashboard

Date Slider

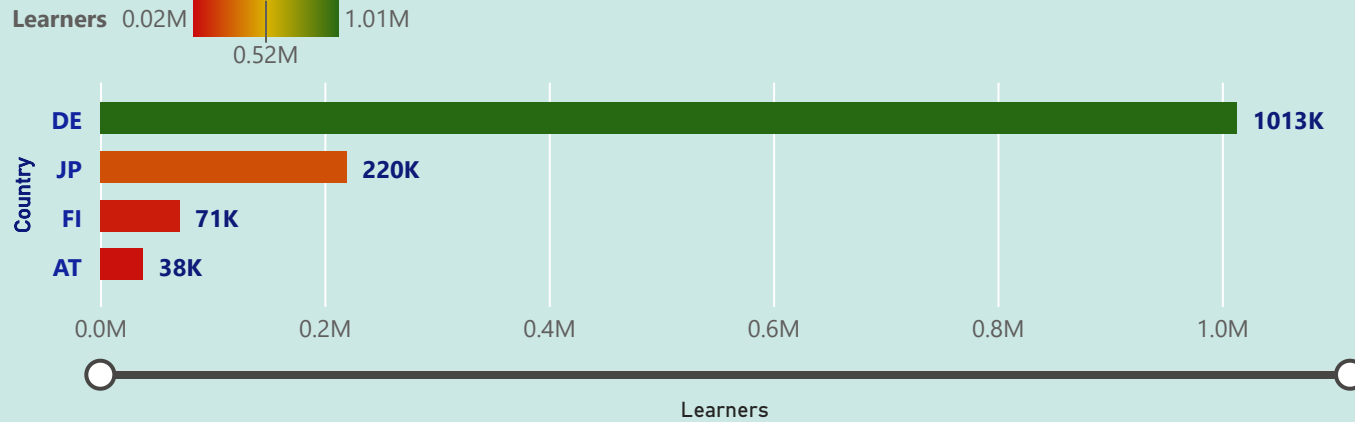
1/1/2021



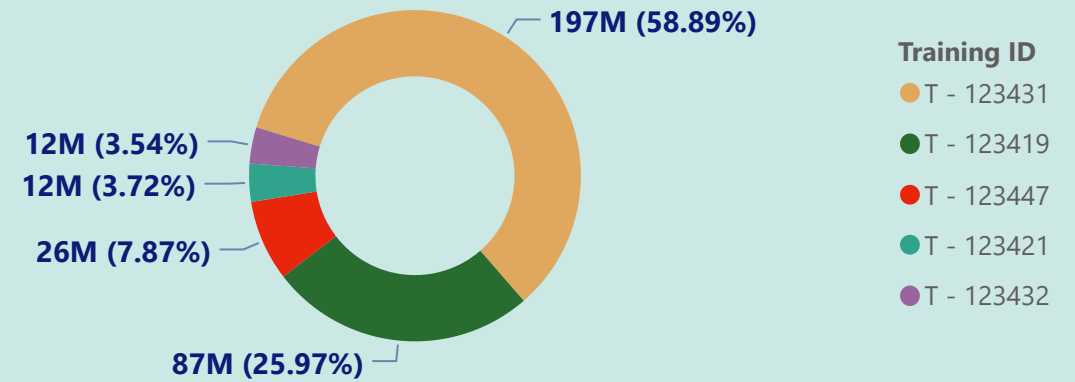
3/31/2021



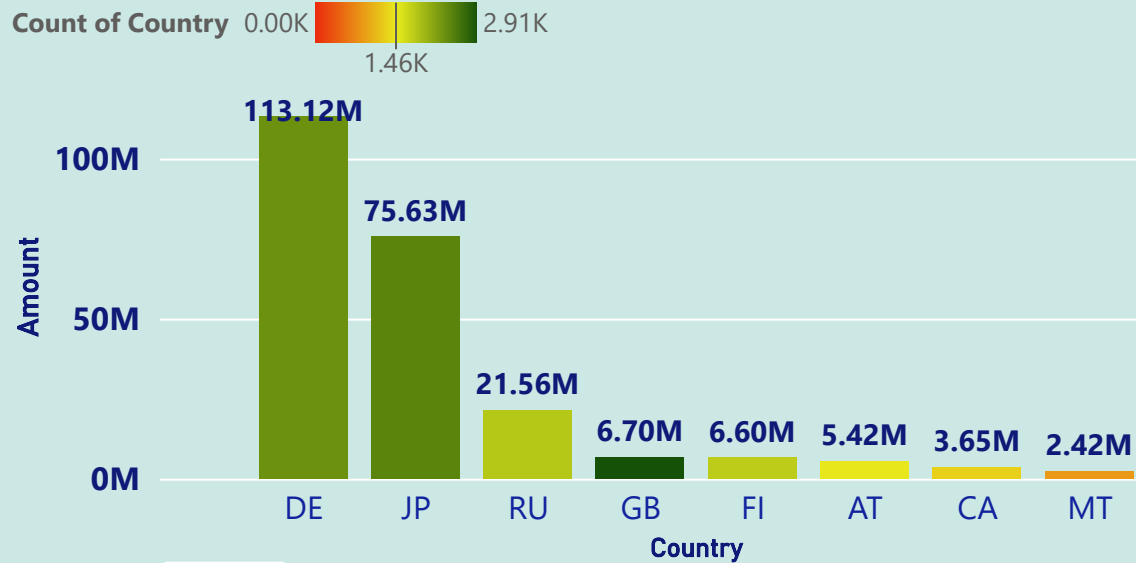
## Learners by Country



## Minutes Delivered to Top 5 Trainings



## Amount Allocation by Country



## Amount in Euro by Training ID

