

```
In [1]: !pip install nltk
import pandas as pd
import numpy as np
from nltk.tokenize import sent_tokenize, word_tokenize
from sklearn.feature_extraction.text import CountVectorizer
from sklearn.model_selection import train_test_split
from sklearn.svm import SVC
from sklearn.datasets import fetch_20newsgroups
from nltk.corpus import stopwords
import string
from nltk import pos_tag
from nltk.stem import WordNetLemmatizer
from sklearn.feature_extraction.text import TfidfVectorizer
from sklearn.naive_bayes import MultinomialNB
from sklearn.ensemble import RandomForestClassifier
from sklearn.svm import SVC
import pandas as pd
from sklearn.model_selection import train_test_split
from sklearn import preprocessing
import seaborn as sns
import matplotlib.pyplot as plt
%matplotlib inline
```

Requirement already satisfied: nltk in c:\users\sanja\anaconda3\lib\site-packages (3.8.1)

Requirement already satisfied: click in c:\users\sanja\anaconda3\lib\site-packages (from nltk) (8.1.7)

Requirement already satisfied: joblib in c:\users\sanja\anaconda3\lib\site-packages (from nltk) (1.2.0)

Requirement already satisfied: regex>=2021.8.3 in c:\users\sanja\anaconda3\lib\site-packages (from nltk) (2023.10.3)

Requirement already satisfied: tqdm in c:\users\sanja\anaconda3\lib\site-packages (from nltk) (4.65.0)

Requirement already satisfied: colorama in c:\users\sanja\anaconda3\lib\site-packages (from click->nltk) (0.4.6)

```
In [2]: import nltk
nltk.download('stopwords')
```

```
[nltk_data] Downloading package stopwords to
[nltk_data] C:\Users\sanja\AppData\Roaming\nltk_data...
[nltk_data] Unzipping corpora\stopwords.zip.
```

Out[2]: True

```
In [3]: !pip install fsspec
```

Requirement already satisfied: fsspec in c:\users\sanja\anaconda3\lib\site-packages (2023.10.0)

```
In [4]: data = pd.read_csv("C:\\Users\\sanja\\Downloads\\twitter_training.csv")
v_data = pd.read_csv("C:\\Users\\sanja\\Downloads\\twitter_validation.csv")
```

```
In [5]: data
```

Out[5]:

	2401	Borderlands	Positive	im getting on borderlands and i will murder you all ,
0	2401	Borderlands	Positive	I am coming to the borders and I will kill you...
1	2401	Borderlands	Positive	im getting on borderlands and i will kill you ...
2	2401	Borderlands	Positive	im coming on borderlands and i will murder you...
3	2401	Borderlands	Positive	im getting on borderlands 2 and i will murder ...
4	2401	Borderlands	Positive	im getting into borderlands and i can murder y...
...
74676	9200	Nvidia	Positive	Just realized that the Windows partition of my...
74677	9200	Nvidia	Positive	Just realized that my Mac window partition is ...
74678	9200	Nvidia	Positive	Just realized the windows partition of my Mac ...
74679	9200	Nvidia	Positive	Just realized between the windows partition of...
74680	9200	Nvidia	Positive	Just like the windows partition of my Mac is l...

74681 rows × 4 columns

In [6]:

```
v_data
```

Out[6]:

3364		Facebook	Irrelevant	I mentioned on Facebook that I was struggling for motivation to go for a run the other day, which has been translated by Tom's great auntie as 'Hayley can't get out of bed' and told to his grandma, who now thinks I'm a lazy, terrible person 🤦
0	352	Amazon	Neutral	BBC News - Amazon boss Jeff Bezos rejects clai...
1	8312	Microsoft	Negative	@Microsoft Why do I pay for WORD when it funct...
2	4371	CS-GO	Negative	CSGO matchmaking is so full of closet hacking,...
3	4433	Google	Neutral	Now the President is slapping Americans in the...
4	6273	FIFA	Negative	Hi @EAHelp I've had Madeleine McCann in my cel...
...
994	4891	GrandTheftAuto(GTA)	Irrelevant	★ Toronto is the arts and culture capital of ...
995	4359	CS-GO	Irrelevant	tHIS IS ACTUALLY A GOOD MOVE TOT BRING MORE VI...
996	2652	Borderlands	Positive	Today sucked so it's time to drink wine n play...
997	8069	Microsoft	Positive	Bought a fraction of Microsoft today. Small wins.
998	6960	johnson&johnson	Neutral	Johnson & Johnson to stop selling talc baby po...

999 rows × 4 columns

```
In [7]: data.columns = ['id', 'game', 'sentiment', 'text']
v_data.columns = ['id', 'game', 'sentiment', 'text']
```

```
In [8]: data
```

Out[8]:

	id	game	sentiment	text
0	2401	Borderlands	Positive	I am coming to the borders and I will kill you...
1	2401	Borderlands	Positive	im getting on borderlands and i will kill you ...
2	2401	Borderlands	Positive	im coming on borderlands and i will murder you...
3	2401	Borderlands	Positive	im getting on borderlands 2 and i will murder ...
4	2401	Borderlands	Positive	im getting into borderlands and i can murder y...
...
74676	9200	Nvidia	Positive	Just realized that the Windows partition of my...
74677	9200	Nvidia	Positive	Just realized that my Mac window partition is ...
74678	9200	Nvidia	Positive	Just realized the windows partition of my Mac ...
74679	9200	Nvidia	Positive	Just realized between the windows partition of...
74680	9200	Nvidia	Positive	Just like the windows partition of my Mac is l...

74681 rows × 4 columns

In [9]:

v_data

Out[9]:

	id	game	sentiment	text
0	352	Amazon	Neutral	BBC News - Amazon boss Jeff Bezos rejects clai...
1	8312	Microsoft	Negative	@Microsoft Why do I pay for WORD when it funct...
2	4371	CS-GO	Negative	CSGO matchmaking is so full of closet hacking,...
3	4433	Google	Neutral	Now the President is slapping Americans in the...
4	6273	FIFA	Negative	Hi @EAHelp I've had Madeleine McCann in my cel...
...
994	4891	GrandTheftAuto(GTA)	Irrelevant	★ Toronto is the arts and culture capital of ...
995	4359	CS-GO	Irrelevant	tHIS IS ACTUALLY A GOOD MOVE TOT BRING MORE VI...
996	2652	Borderlands	Positive	Today sucked so it's time to drink wine n play...
997	8069	Microsoft	Positive	Bought a fraction of Microsoft today. Small wins.
998	6960	johnson&johnson	Neutral	Johnson & Johnson to stop selling talc baby po...

999 rows × 4 columns

In [10]: data.shape

Out[10]: (74681, 4)

In [11]: data.columns

Out[11]: Index(['id', 'game', 'sentiment', 'text'], dtype='object')

In [12]: data.describe(include='all')

Out[12]:

	id	game	sentiment	text
count	74681.000000	74681	74681	73995
unique	NaN	32	4	69490
top	NaN	TomClancysRainbowSix	Negative	
freq	NaN	2400	22542	172
mean	6432.640149	NaN	NaN	NaN
std	3740.423819	NaN	NaN	NaN
min	1.000000	NaN	NaN	NaN
25%	3195.000000	NaN	NaN	NaN
50%	6422.000000	NaN	NaN	NaN
75%	9601.000000	NaN	NaN	NaN
max	13200.000000	NaN	NaN	NaN

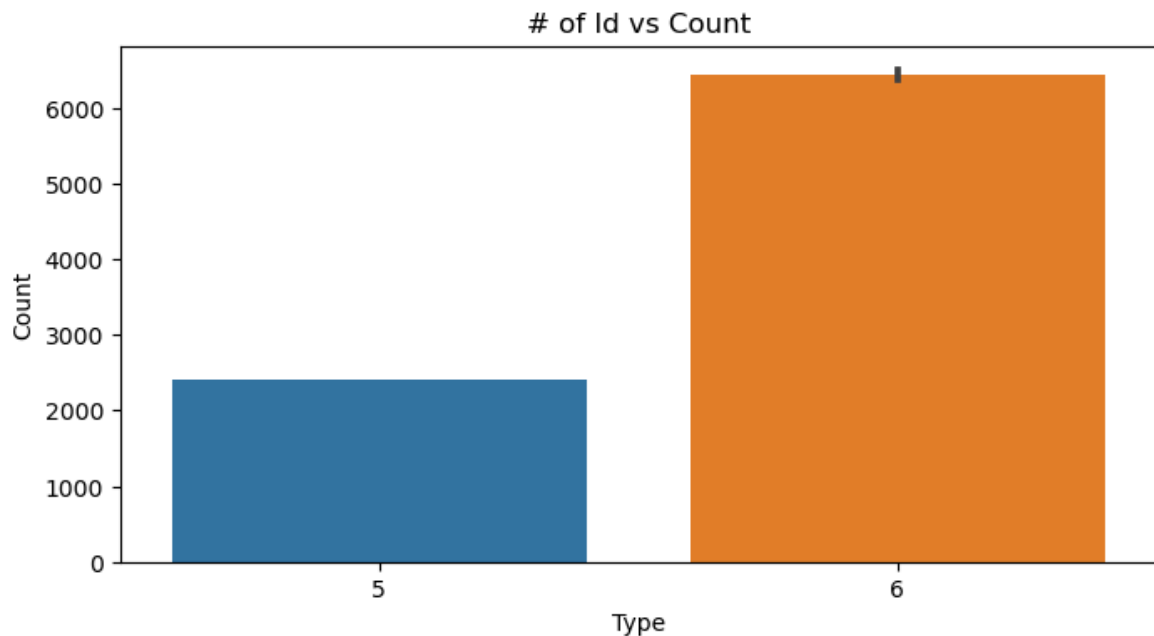
```
In [13]: id_types = data['id'].value_counts()
id_types
```

Out[13]:

id	
5203	6
6164	6
6141	6
6142	6
6143	6
..	
4678	6
4679	6
4680	6
4681	6
2401	5

Name: count, Length: 12447, dtype: int64

```
In [14]: plt.figure(figsize=(8,4))
sns.barplot(y=id_types.index, x=id_types.values)
plt.xlabel('Type')
plt.ylabel('Count')
plt.title('# of Id vs Count')
plt.show()
```



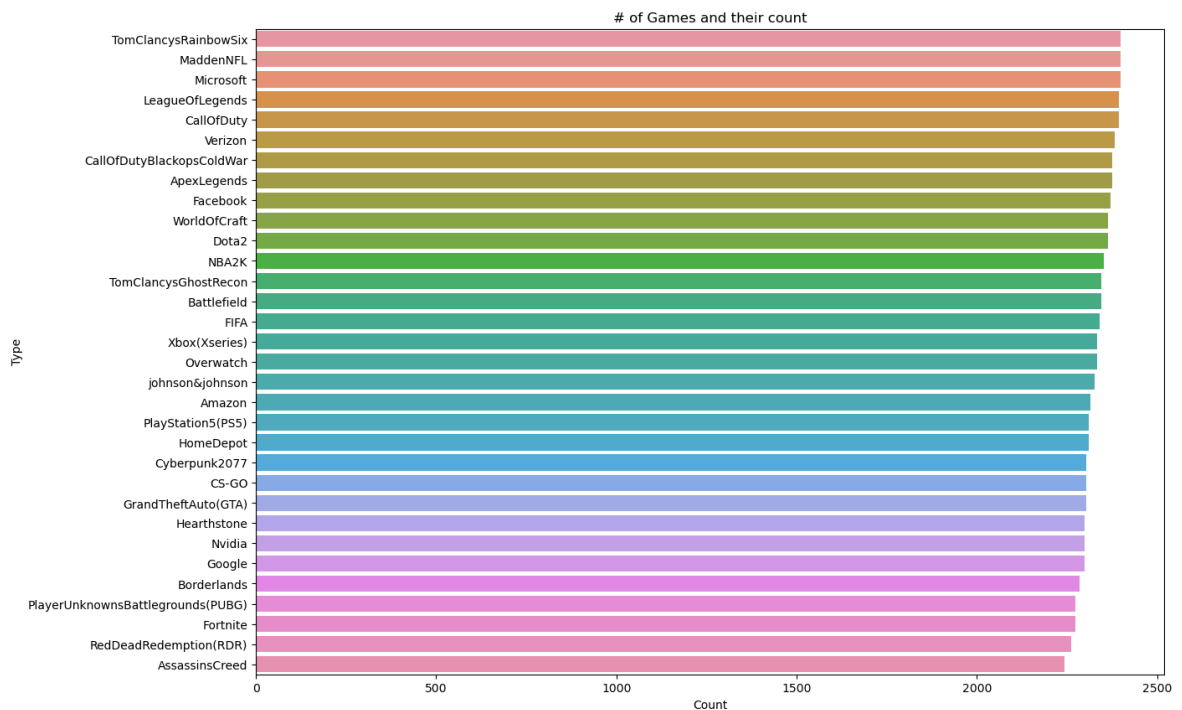
```
In [15]: game_types = data['game'].value_counts()
game_types
```

```
Out[15]: game
TomClancysRainbowSix          2400
MaddenNFL                     2400
Microsoft                    2400
LeagueOfLegends              2394
CallOfDuty                   2394
Verizon                      2382
CallOfDutyBlackopsColdWar    2376
ApexLegends                  2376
Facebook                     2370
WorldOfCraft                 2364
Dota2                       2364
NBA2K                       2352
TomClancysGhostRecon         2346
Battlefield                  2346
FIFA                        2340
Xbox(Xseries)                2334
Overwatch                   2334
johnson&johnson              2328
Amazon                      2316
PlayStation5(PS5)           2310
HomeDepot                   2310
Cyberpunk2077               2304
CS-GO                       2304
GrandTheftAuto(GTA)         2304
Hearthstone                  2298
Nvidia                      2298
Google                      2298
Borderlands                  2285
PlayerUnknownsBattlegrounds(PUBG) 2274
Fortnite                     2274
RedDeadRedemption(RDR)      2262
AssassinsCreed              2244
Name: count, dtype: int64
```

```
In [16]: plt.figure(figsize=(14,10))
```

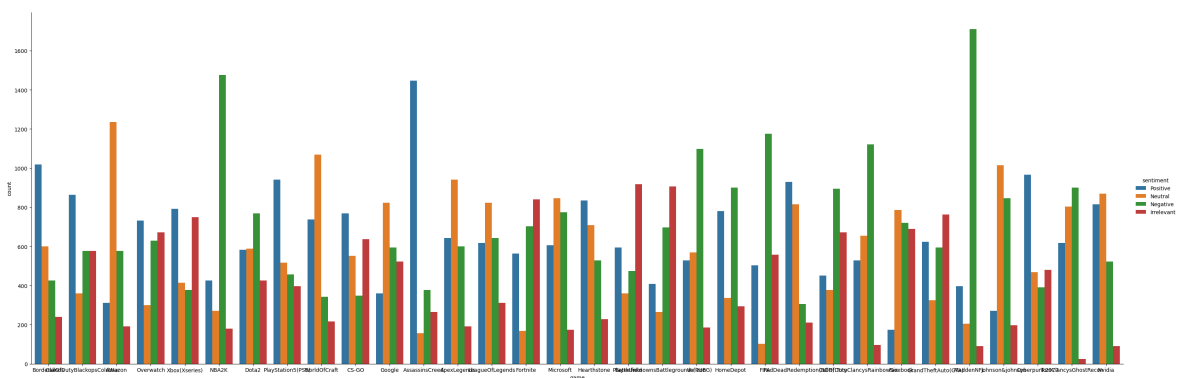
```
sns.barplot(x=game_types.values,y=game_types.index)
plt.title('# of Games and their count')
plt.ylabel('Type')
plt.xlabel('Count')

plt.show()
```



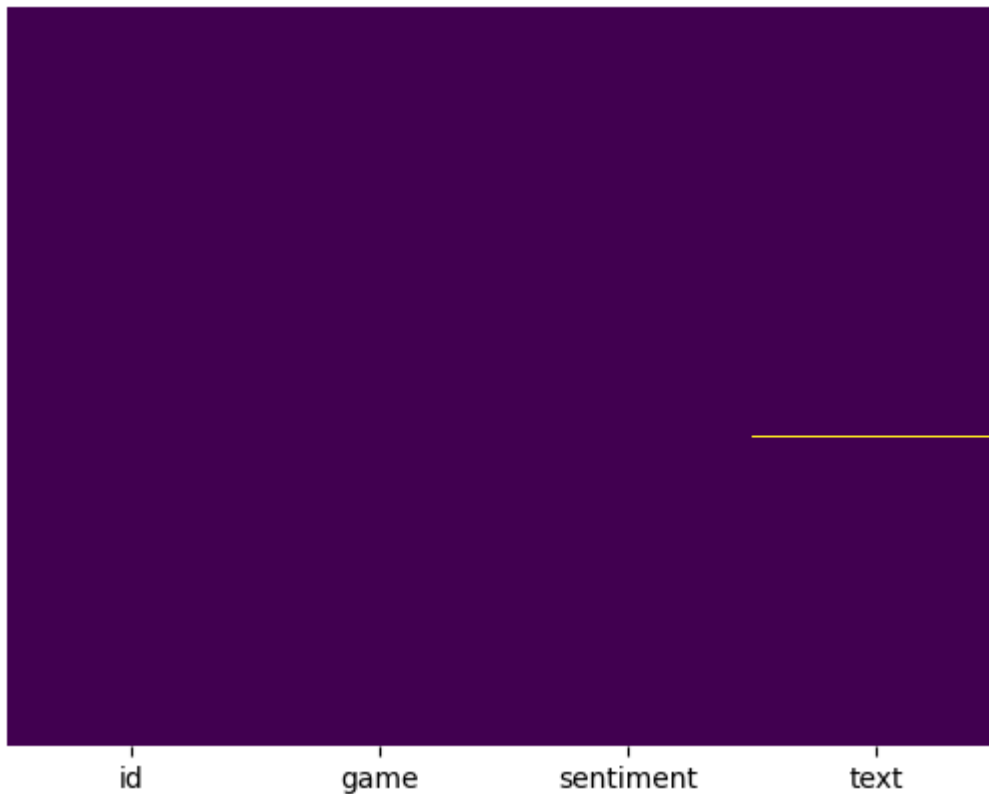
```
In [17]: sns.catplot(x="game",hue="sentiment", kind="count",height=10,aspect=3, data=data)
```

```
Out[17]: <seaborn.axisgrid.FacetGrid at 0x1c9fc2ba310>
```



```
In [18]: sns.heatmap(data.isnull(),yticklabels=False,cbar=False,cmap='viridis')
```

```
Out[18]: <Axes: >
```

```
In [19]: total_null=data.isnull().sum().sort_values(ascending=False)
percent = ((data.isnull().sum()/data.isnull().count()*100).sort_values(ascending=False))
print("Total records = ", data.shape[0])
missing_data = pd.concat([total_null,percent.round(2)],axis=1,keys=['Total Missing','In Percent'])
missing_data.head(10)
```

Total records = 74681

```
Out[19]:
```

	Total Missing	In Percent
text	686	0.92
id	0	0.00
game	0	0.00
sentiment	0	0.00

```
In [20]: data.dropna(subset=['text'],inplace=True)

total_null=data.isnull().sum().sort_values(ascending=False)
percent = ((data.isnull().sum()/data.isnull().count()*100).sort_values(ascending=False))
print("Total records = ", data.shape[0])
missing_data = pd.concat([total_null,percent.round(2)],axis=1,keys=['Total Missing','In Percent'])
missing_data.head(10)
```

Total records = 73995

Out[20]:

	Total Missing	In Percent
id	0	0.0
game	0	0.0
sentiment	0	0.0
text	0	0.0

```
In [21]: train0=data[data['sentiment']=="Negative"]
train1=data[data['sentiment']=="Positive"]
train2=data[data['sentiment']=="Irrelevant"]
train3=data[data['sentiment']=="Neutral"]
```

```
In [22]: train0.shape, train1.shape, train2.shape, train3.shape
```

```
Out[22]: ((22358, 4), (20654, 4), (12875, 4), (18108, 4))
```

```
In [23]: train0=train0[:int(train0.shape[0]/12)]
train1=train1[:int(train1.shape[0]/12)]
train2=train2[:int(train2.shape[0]/12)]
train3=train3[:int(train3.shape[0]/12)]
```

```
In [24]: train0.shape, train1.shape, train2.shape, train3.shape
```

```
Out[24]: ((1863, 4), (1721, 4), (1072, 4), (1509, 4))
```

```
In [25]: data=pd.concat([train0,train1,train2,train3],axis=0)
data
```

Out[25]:

	id	game	sentiment	text
23	2405	Borderlands	Negative	the biggest dissatisfaction in my life came out...
24	2405	Borderlands	Negative	The biggest disappointment of my life came a y...
25	2405	Borderlands	Negative	The biggest disappointment of my life came a y...
26	2405	Borderlands	Negative	the biggest dissatisfaction in my life coming o...
27	2405	Borderlands	Negative	For the biggest male dissatisfaction in my life...
...
5603	165	Amazon	Neutral	An amazing read aloud book for you and your ch...
5604	165	Amazon	Neutral	An amazing reading book for you and your child...
5605	165	Amazon	Neutral	An amazing book to read aloud for you and your...
5606	165	Amazon	Neutral	An amazing read aloud book for you and your ch...
5607	165	Amazon	Neutral	and An amazing read aloud book for you and you...

6165 rows × 4 columns

```
In [26]: id_types = data['id'].value_counts()
id_types
```

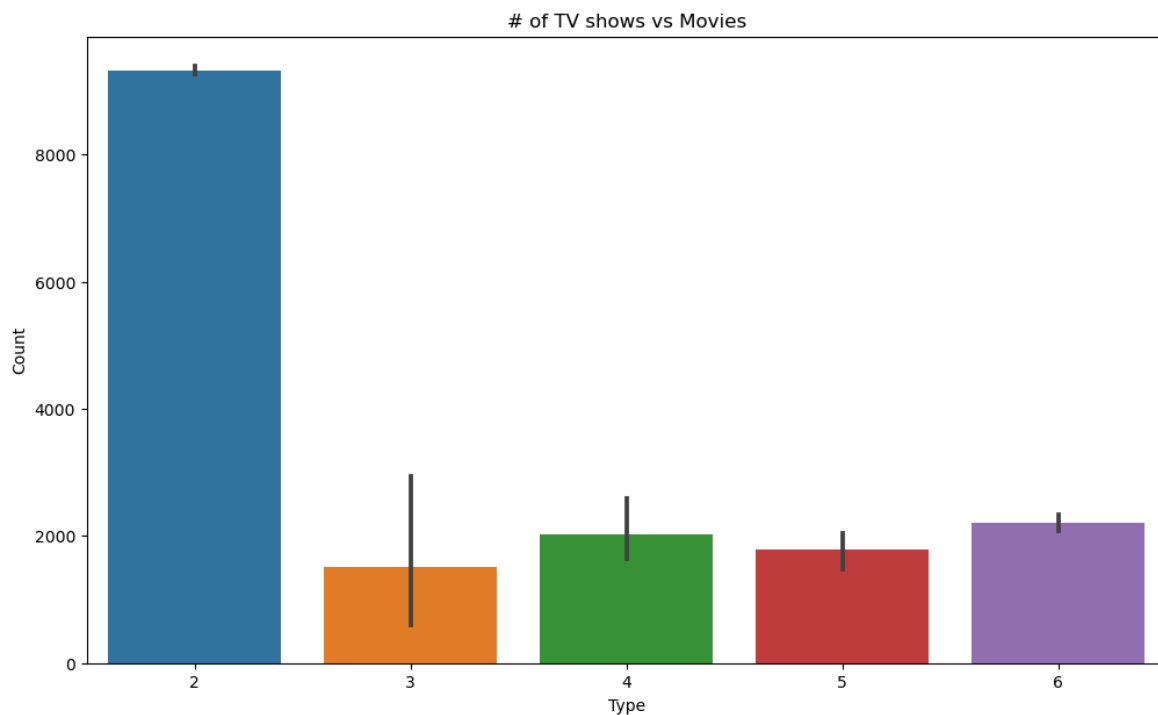
```
Out[26]: id
         2405    6
         1810    6
         1748    6
         1754    6
         1760    6
         ..
         1602    3
         1880    3
         333     3
         9388    2
         9267    2
         Name: count, Length: 1040, dtype: int64
```

```
In [27]: id_types = data['id'].value_counts()
         id_types
```

```
Out[27]: id
         2405    6
         1810    6
         1748    6
         1754    6
         1760    6
         ..
         1602    3
         1880    3
         333     3
         9388    2
         9267    2
         Name: count, Length: 1040, dtype: int64
```

```
In [28]: plt.figure(figsize=(12,7))
         sns.barplot(x=id_types.values,y=id_types.index)

         plt.xlabel('Type')
         plt.ylabel('Count')
         plt.title('# of TV shows vs Movies')
         plt.show()
```

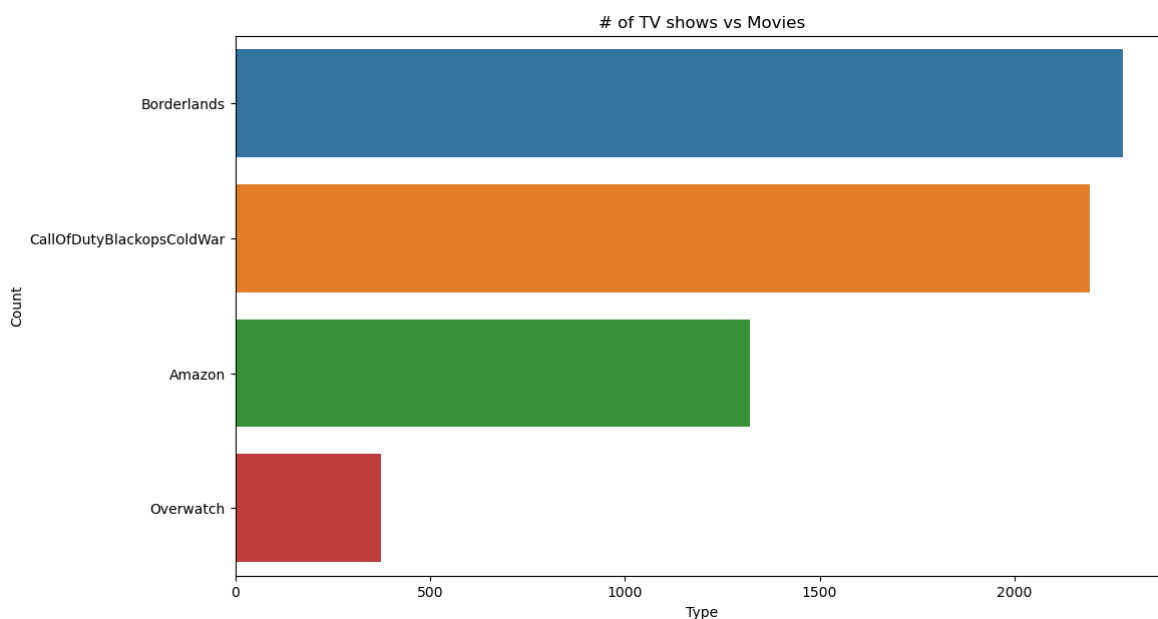


```
In [29]: game_types = data['game'].value_counts()
game_types
```

```
Out[29]: game
Borderlands                2279
CallOfDutyBlackopsColdWar  2192
Amazon                    1321
Overwatch                   373
Name: count, dtype: int64
```

```
In [30]: plt.figure(figsize=(12,7))
sns.barplot(x=game_types.values,y=game_types.index)

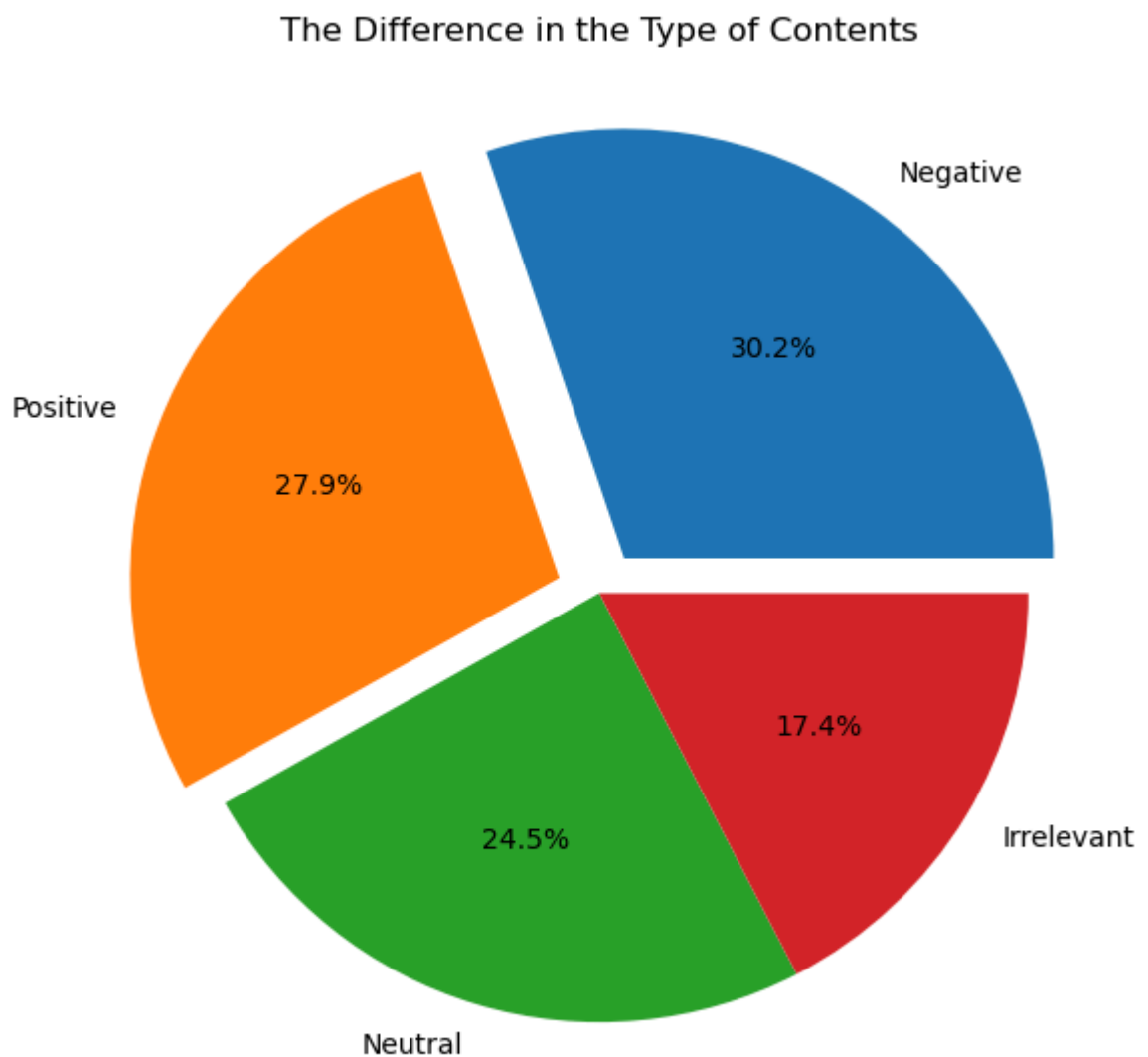
plt.xlabel('Type')
plt.ylabel('Count')
plt.title('# of TV shows vs Movies')
plt.show()
```



```
In [31]: sentiment_types = data['sentiment'].value_counts()  
sentiment_types
```

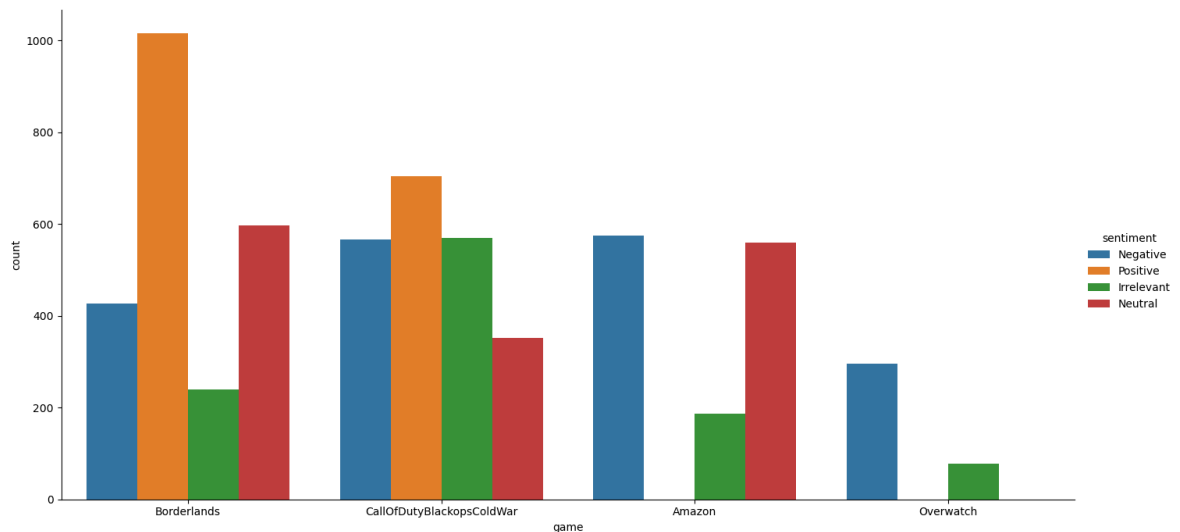
```
Out[31]: sentiment  
Negative      1863  
Positive      1721  
Neutral       1509  
Irrelevant    1072  
Name: count, dtype: int64
```

```
In [32]: plt.figure(figsize=(12,7))  
plt.pie(x=sentiment_types.values, labels=sentiment_types.index, autopct='%.1f%%')  
plt.title('The Difference in the Type of Contents')  
plt.show()
```



```
In [33]: sns.catplot(x='game', hue='sentiment', kind='count', height=7, aspect=2, data=data)
```

```
Out[33]: <seaborn.axisgrid.FacetGrid at 0x1c9fbaf5610>
```



```
In [34]: from sklearn import preprocessing
label_encoder = preprocessing.LabelEncoder()
data['sentiment']=label_encoder.fit_transform(data['sentiment'])
data['game']=label_encoder.fit_transform(data['game'])
v_data['sentiment']=label_encoder.fit_transform(v_data['sentiment'])
v_data['game']=label_encoder.fit_transform(v_data['game'])
data = data.drop(['id'],axis=1)

data
```

```
Out[34]:
```

	game	sentiment	text
23	1	1	the biggest disappointment in my life came out...
24	1	1	The biggest disappointment of my life came a y...
25	1	1	The biggest disappointment of my life came a y...
26	1	1	the biggest disappointment in my life coming o...
27	1	1	For the biggest male disappointment in my life...
...
5603	0	2	An amazing read aloud book for you and your ch...
5604	0	2	An amazing reading book for you and your child...
5605	0	2	An amazing book to read aloud for you and your...
5606	0	2	An amazing read aloud book for you and your ch...
5607	0	2	and An amazing read aloud book for you and you...

6165 rows × 3 columns

```
In [35]: data.nunique()
```

```
Out[35]: game          4
sentiment          4
text          5854
dtype: int64
```

```
In [36]: v_data.nunique()
```

```
Out[36]: id          999  
         game        32  
         sentiment    4  
         text         998  
         dtype: int64
```

```
In [ ]:
```