



| Course No. | Cr. | | Course No. | Cr. |
|------------|-----|--|------------|-----|
| Math 1107 | 3.0 | | Phy 1106 | 1.5 |
| Phy 1105 | 3.0 | | Chem 1108 | 1.5 |
| Chem 1107 | 3.0 | | IPE 1110 | 1.5 |
| ME 1103 | 3.0 | | Hum 1108 | 1.5 |
| Hum 1107 | 3.0 | | | |

Department of Mechanical and Production Engineering (MPE), AUST

Class Schedule, Fall 2016 Semester


| ME 1/1 | | | | | | | | | | | | |
|---|---|-----------|------------|-----------------------|-----------------------|-----------------------|-------------------------------------|------------------|-----------|-----------|-----------|-----------|
|  | 8.00-8.50 | 8.50-9.40 | 9.40-10.30 | 10.30-11.20 | 11.20-12.10 | 12.10-1.00 | 1.00-1.50 | 1.50-2.40 | 2.40-3.30 | 3.30-4.20 | 4.20-5.10 | 5.10-6.00 |
| SAT | Phy 1106- #5B04 (A ₂) Chem 1108- #5B02 (A ₁) | | | | Math 1107 #9C07 | | | | | | | |
| SUN | | | | Math 1107 #9C07 | ME 1103 #8A06 | | Hum 1108 #5A07 (A ₂) | | | | | |
| MON | Phy 1106- #5B03 (A ₁) Chem 1108- #5B01 (A ₂) | | | | Hum 1107 #9C04 | | | ME 1103 #9C05 | | | | |
| TUE | IPE 1110 #M/C SHOP LAB @ Basement | | | | Hum 1107 #9C05 | Phy 1105 #8A03 | | | | | | |
| WED | Hum 1108 #5A07 (A ₁) | | | Chem 1107 #9C03 | | Chem 1107 #9C04 | | | | | | |
| THU | | | | | Chem 1107 #9C03 | | Phy 1105 #8A03 | | | | | |




| Course No. | Cr. | | Course No. | Cr. |
|------------|-----|--|------------|-----|
| CSE 1287 | 3.0 | | CSE 1288 | |
| EEE 1287 | 3.0 | | EEE 1288 | |
| Hum 1207 | 4.0 | | IPE 1210 | |
| Hum 1209 | 3.0 | | | |
| MATH 1207 | 3.0 | | | |

Department of Mechanical and Production Engineering (MPE), AUST

Class Schedule, Fall 2016 Semester


| ME 1/2 | | | | | | | | | | | | |
|---|-------------------------------------|-------------------|-----------------------|--------------------------------------|-------------------|----------------------|-------------------------------------|-----------|-----------|-----------|-----------|-----------|
|  | 8.00-8.50 | 8.50-9.40 | 9.40-10.30 | 10.30-11.20 | 11.20-12.10 | 12.10-1.00 | 1.00-1.50 | 1.50-2.40 | 2.40-3.30 | 3.30-4.20 | 4.20-5.10 | 5.10-6.00 |
| SAT | | | MATH 1207 #9C01 | | CSE 1287 #9C01 | | Hum 1207 #9C05 | | | | | |
| SUN | | EEE 1287 #9C01 | | CSE 1287 #9C01 | | MATH 1207 9C06 | EEE 1288 #3B05 (A ₁) | | | | | |
| MON | | | | | | | | | | | | |
| TUE | CSE 1288 #7B06 (A ₂) | | | Hum 1207 #9C04 | | | Hum 1209 #9C06 | | | | | |
| WED | CSE 1288 #7B08 (A ₁) | | | IPE 1210 #M/C SHOP LAB @ Basement | | | | | | | | |
| THU | EEE 1288 #3B05 (A ₂) | | | EEE 1287 #9C01 | Hum 1209 #9C06 | | MATH 1207 9C01 | | | | | |




| Course No. | Cr. | | Course No. | Cr. |
|------------|-----|--|------------|-----|
| Math 2107 | | | ME 2102 | |
| ME 2101 | | | ME 2110 | |
| EEE 2187 | | | EEE 2188 | |
| IPE 2101 | | | IPE 2102 | |
| Hum 2107 | | | | |

Department of Mechanical and Production Engineering (MPE), AUST

Class Schedule, Fall 2016 Semester

| ME 2/1 | | | | | | | | | | | | |
|---|----------------------------------|-------------------|----------------------|--------------------------------------|-------------|-----------------------|-------------------|-------------------|-------------------|----------------------------------|-----------|-----------|
|  | 8.00-8.50 | 8.50-9.40 | 9.40-10.30 | 10.30-11.20 | 11.20-12.10 | 12.10-1.00 | 1.00-1.50 | 1.50-2.40 | 2.40-3.30 | 3.30-4.20 | 4.20-5.10 | 5.10-6.00 |
| SAT | | | ME 2101 #8A04 | IPE 2102 #M/C SHOP LAB @ Basement | | | Hum 2107 #9C03 | | | | | |
| SUN | EEE 2188 #4B06 (A_1/ A_2) | | | | | | EEE 2187 #9C06 | | | | | |
| MON | | | | Math 2107 #9C02 | | | Hum 2107 #9C02 | | IPE 2101 #9C04 | ME 2102 # 8B02 (A_1/ A_2) | | |
| TUE | | IPE 2101 #9C03 | | ME 2110 #DRAWING LAB | | | ME 2101 #8A04 | | | | | |
| WED | | | | | | | | | | | | |
| THU | | | EEE 2187 #9C04 | ME 2101 #8A03 | | Math 2107 #9C02 | | IPE 2101 #9C03 | | | | |



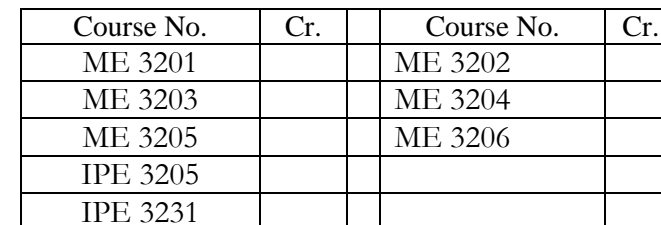
| Course No. | Cr. | | Course No. | Cr. |
|------------|-----|--|------------|-----|
| Math 2207 | | | ME 2202 | |
| ME 2203 | | | ME 2204 | |
| ME 3103 | | | ME 2210 | |
| EEE 2285 | | | EEE 2286 | |
| Hum 2207 | | | | |

Department of Mechanical and Production Engineering (MPE), AUST

Class Schedule, Fall 2016 Semester


| ME 2/2 | | | | | | | | | | | | |
|---------------|---|----------------------|----------------------|----------------------------------|----------------------|------------------|--------------------|--------------------|-----------|------------------|-----------|-----------|
| | 8.00-8.50 | 8.50-9.40 | 9.40-10.30 | 10.30-11.20 | 11.20-12.10 | 12.10-1.00 | 1.00-1.50 | 1.50-2.40 | 2.40-3.30 | 3.30-4.20 | 4.20-5.10 | 5.10-6.00 |
| SAT | ME 2210 #8B04 + #8C02 (A_1) | | | EEE 2285 #9C08 | | | | | | | | |
| SUN | | Hum 2207 #9C02 | Hum 2207 #9C02 | ME 2203 #9C08 | | ME 3103 #9C02 | | | | | | |
| MON | ME 2210 #8B04 + #8C02 (A_2) | | | EEE 2285 #9C07 | ME 3103 #9C07 | | ME 2203 #9C04 | | | | | |
| TUE | | | | | | | | | | | | |
| WED | ME 3100 #8C02 | | | ME 2204 #8B02 ($A_1 + A_2$) | | | | Math 2207 #9C03 | | ME 3103 #9C03 | | |
| THU | EEE 2286 #4B08 + #3B06 ($A_1 + A_2$) | | | | Hum 2207 #8A04 | | Math 2207 #8A04 | | | | | |

[illegible]



Class Schedule, Fall 2016 Semester

[illegible]

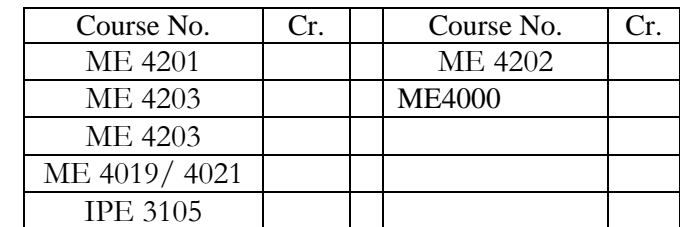


| Course No. | Cr. | Course No. | Cr. |
|---------------|-----|------------|-----|
| ME 4101 | | ME 4102 | |
| ME 4103 | | ME 4104 | |
| ME 4105 | | | |
| ME 4025 | | | |
| ME 4037/ 4025 | | | |

Department of Mechanical and Production Engineering (MPE), AUST

Class Schedule, Fall 2016 Semester

| ME 4/I | | | | | | | | | | | | |
|---------------|---|-----------|------------------|--------------------------------------|------------------|------------------|--------------------------------------|------------------|-----------|-----------|-----------|-----------|
| | 8.00-8.50 | 8.50-9.40 | 9.40-10.30 | 10.30-11.20 | 11.20-12.10 | 12.10-1.00 | 1.00-1.50 | 1.50-2.40 | 2.40-3.30 | 3.30-4.20 | 4.20-5.10 | 5.10-6.00 |
| SAT | ME 4104 #FLUID MECHANICS LAB (A ₁ / A ₂) | | | Tex 4107 #9C07 | | ME 4101 #8A04 | | | | | | |
| SUN | ME 4102 #HEAT ENGINE LAB (A ₁ / A ₂) | | | ME 4105 #8A04 | | ME 4037 #8A05 | ME 4037 #8A05 ME 4025 #9C07 | | | | | |
| MON | | | ME 4105 #8A04 | ME 4037 #8A05 ME 4025 #9C08 | ME 4025 #9C08 | | | | | | | |
| TUE | | | | | | | | | | | | |
| WED | | | ME 4105 #8A04 | ME 4103 #9C04 | | | ME 4101 #8A04 | | | | | |
| THU | | | | | | ME 4101 #8A04 | Tex 4107 #9C04 | ME 4103 #9C04 | | | | |



Class Schedule, Fall 2016 Semester

ME 4/2

[illegible]

