

Power Hitters / Openers

20.16

Batting Average

117.08

Strike rate

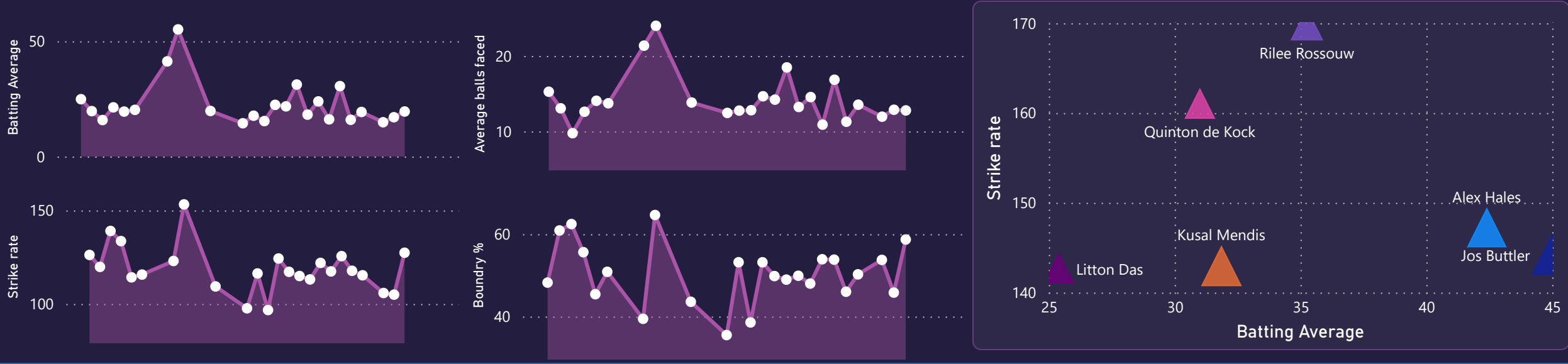
50.34

Boundry %

13.65

Average balls faced

Name	Team	Batting Style	Innings Batted	Runs	Ball Faced	Strike Rate	Average Runs	Batting possition	Boundry %
Rilee Rossouw	South Africa	Left hand Bat	4	141	83	169.88	35.25	3	63.83
Quinton de Kock	South Africa	Left hand Bat	5	124	77	161.04	31.00	2	75.81
Kusal Mendis	Sri Lanka	Right hand Bat	8	223	156	142.95	31.86	2	57.40
Jos Buttler	England	Right hand Bat	6	225	156	144.23	45.00	1	61.33



Anchors/Middle Order

20.16

Batting Average

117.08

Strike rate

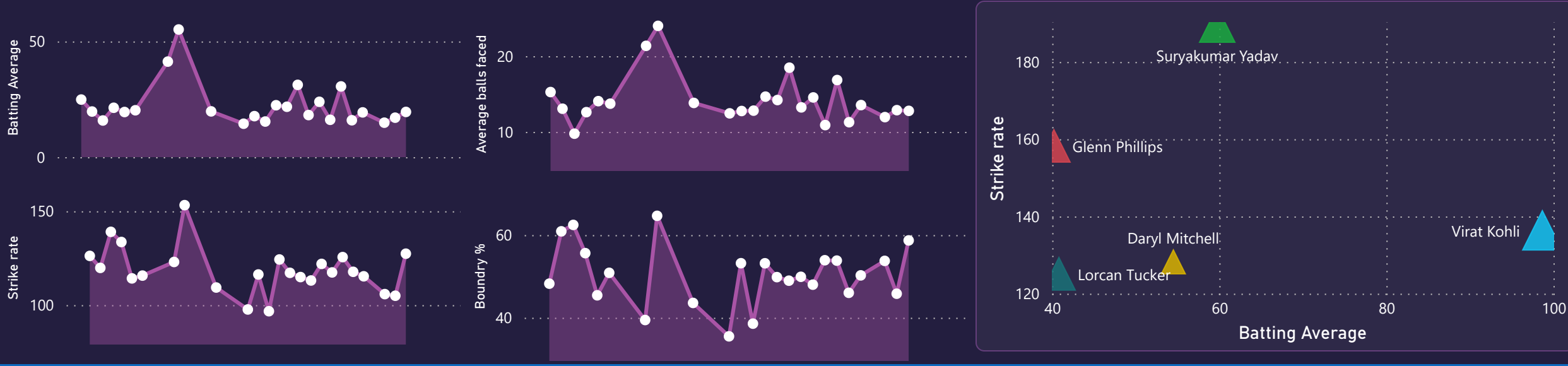
50.34

Boundry %

13.65

Average balls faced

Name	Team	Batting Style	Innings Batted	Runs	Ball Faced	Strike Rate	Average Runs	Batting position	Boundry %
Virat Kohli	India	Right hand Bat	6	296	217	136.41	98.67	3	50.00
Suryakumar Yadav	India	Right hand Bat	6	239	126	189.68	59.75	4	66.11
Lorcan Tucker	Ireland	Right hand Bat	7	204	163	125.15	40.80	3	49.02
Glenn Phillips	New Zealand	Right hand Bat	5	201	127	158.27	40.20	4	61.69



Finisher

20.16

Batting Average

117.08

Strike rate

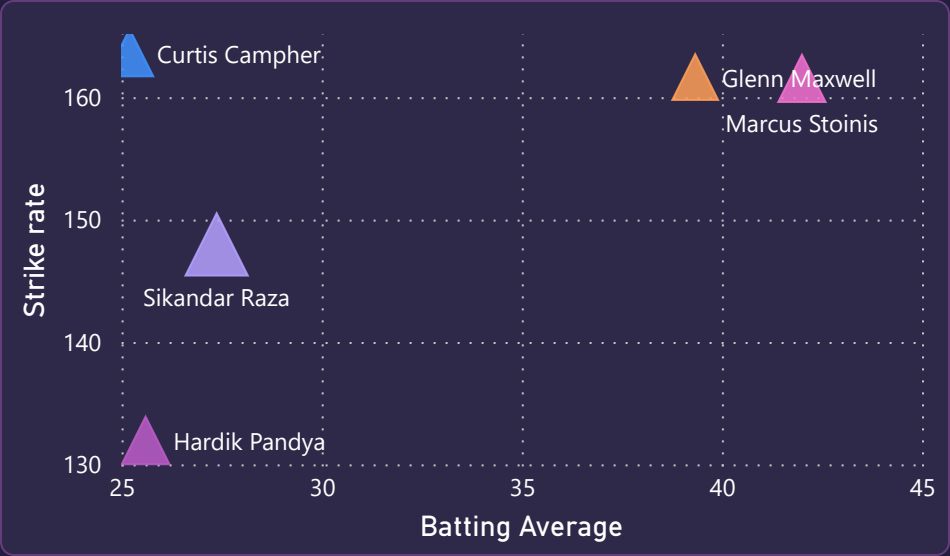
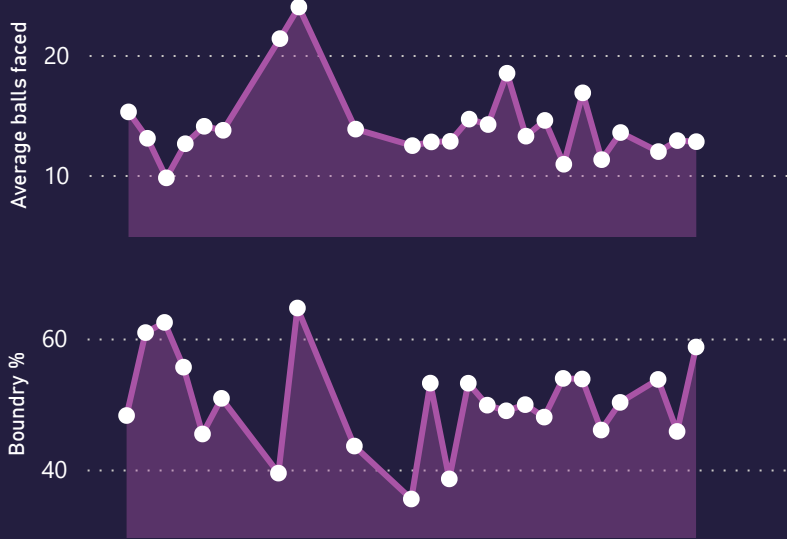
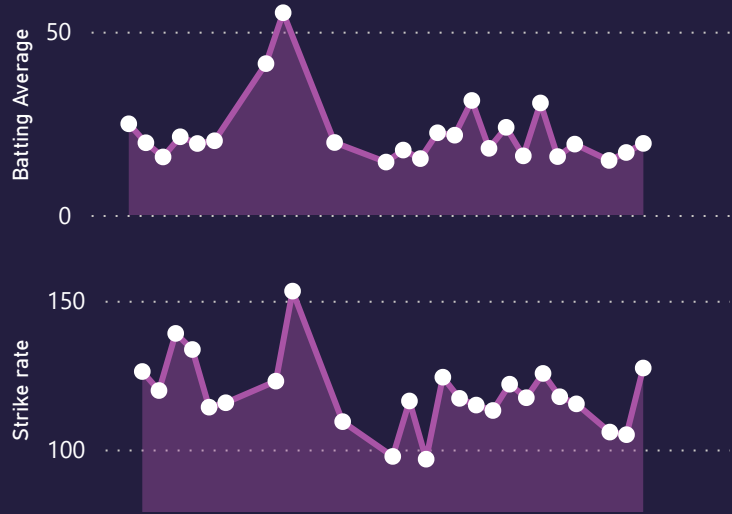
50.34

Boundry %

13.65

Average balls faced

Name	Team	Batting Style	Innings Batted	Runs	Ball Faced	Strike Rate	Average Runs	Batting possition	Boundry %
Marcus Stoinis	Australia	Right hand Bat	4	126	78	161.54	42.00	5	65.08
Glenn Maxwell	Australia	Right hand Bat	4	118	73	161.64	39.33	5	67.80
JJ Smit	Namibia	Right hand Bat	3	39	23	169.57	39.00	8	61.54
David Wiese	Namibia	Right hand Bat	3	66	42	157.14	33.00	7	51.52



All Rounder

20.16

Batting Average

117.08

Strike rate

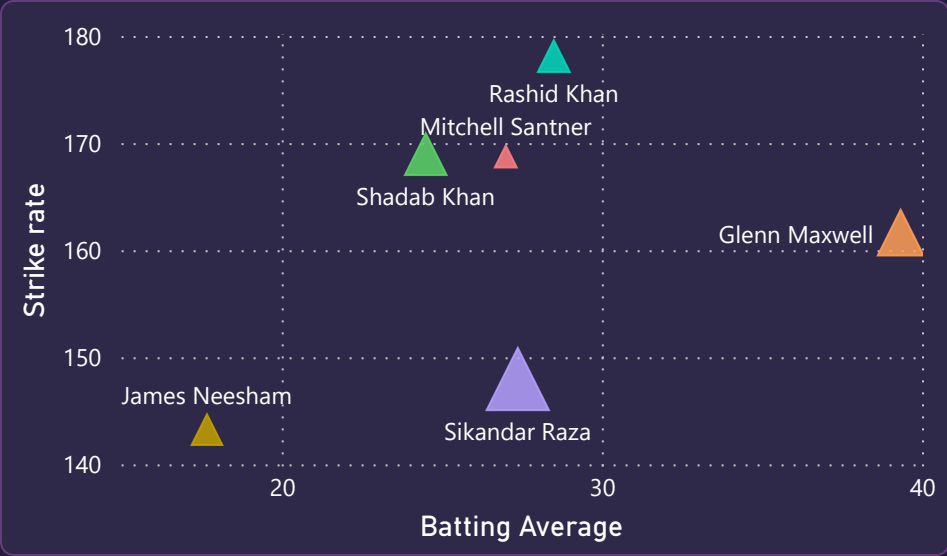
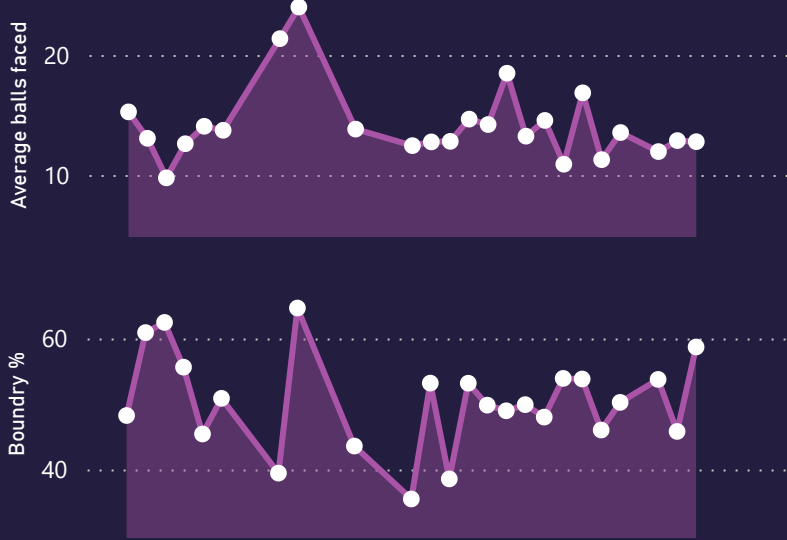
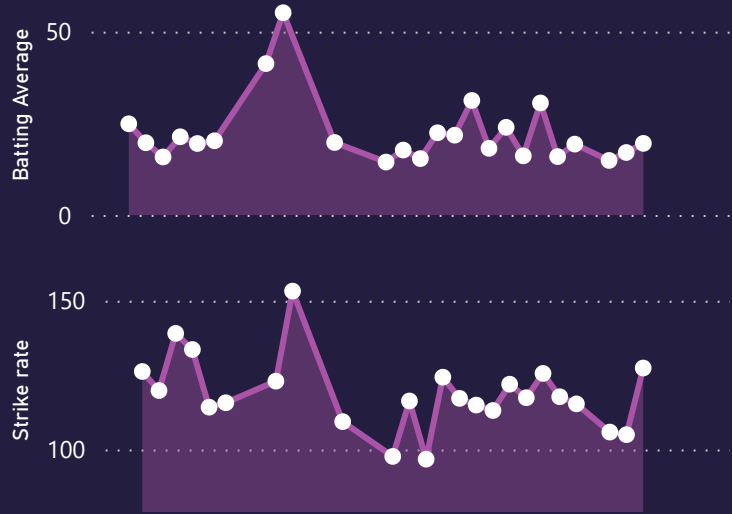
50.34

Boundry %

13.65

Average balls faced

Name	Team	Batting Style	Innings Batted	Runs	Ball Faced	Strike Rate	Average Runs	Batting possition	Boundry %
Sikandar Raza	Zimbabwe	Right hand Bat	8	219	148	147.97	27.38	5	59.36
Shadab Khan	Pakistan	Right hand Bat	6	98	58	168.97	24.50	6	59.18
Rashid Khan	Afghanistan	Right hand Bat	3	57	32	178.13	28.50	8	70.18
Mitchell Santner	New Zealand	Left hand Bat	3	27	16	168.75	27.00	7	44.44



Fast Bowler

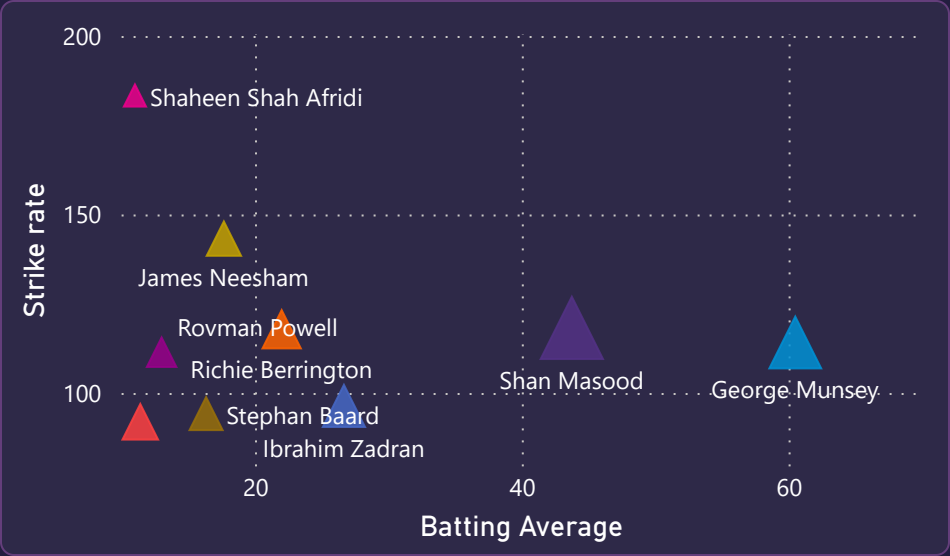
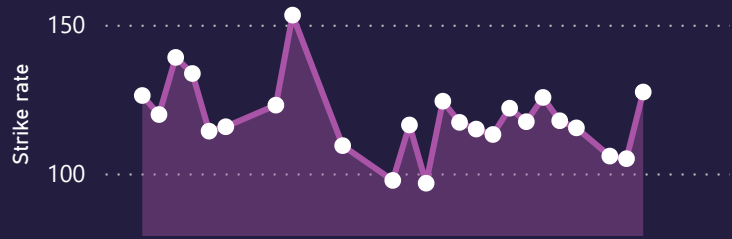
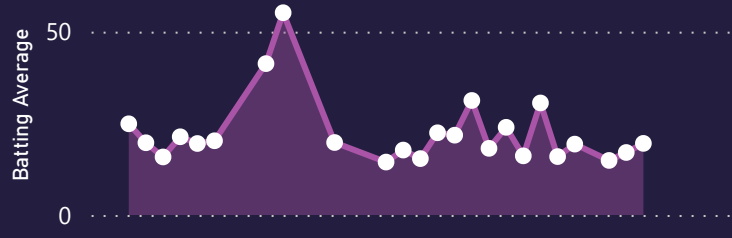
20.16  
Batting Average

117.08  
Strike rate

50.34  
Boundry %

13.65  
Average balls faced

Name	Team	Batting Style	Innings Batted		Runs	Ball Faced	Strike Rate	Average Runs	Batting possition	Boundry %
▼										
Vikramjit Singh	Netherlands	Left hand Bat	5		57	62	91.94	11.40	2	56.14
Stephan Baard	Namibia	Right hand Bat	3		49	52	94.23	16.33	3	24.49
Shan Masood	Pakistan	Left hand Bat	7		175	148	118.24	43.75	4	30.86
Shaheen Shah Afridi	Pakistan	Left hand Bat	3		22	12	183.33	11.00	9	63.64



Player Analysis

Super 12

- ☐ Aaron Finch
- ☐ Aayan Afzal Khan
- ☐ Adam Zampa
- ☐ Adil Rashid
- ☐ Afif Hossain
- ☐ Ahmed Raza
- ☐ Aiden Markram
- ☐ Akeal Hosein
- ☐ Alex Hales
- ☐ Alishan Sharafu
- ☐ Alzarri Joseph
- ☐ Andy Balbirnie
- ☒ Anrich Nortje
- ☐ Arshdeep Singh
- ☐ Aryan Lakra
- ☐ Ashton Agar
- ☐ Asif Ali
- ☐ Axar Patel
- ☐ Azmatullah Omar...
- ☐ Babar Azam
- ☐ - - - - -

Name	Team	Role	Batting Style	Bowling Style	Batting AVG	Batting SR	Bowling Economy	Bowling SR	Batting order
▲									
Anrich Nortje	South Africa	Bowler	Right hand Bat	Right arm Fast	5.00	83.33	5.37	9.55	11
Glenn Maxwell	Australia	Batting Allrounder	Right hand Bat	Right arm Offbreak	39.33	161.64	6.00	6.33	6
Jos Buttler	England	Wicketkeeper Batter	Right hand Bat		45.00	144.23			1
Marcus Stoinis	Australia	Batting Allrounder	Right hand Bat	Right arm Medium	42.00	161.54	9.67	54.00	6
Rilee Rossouw	South Africa	Top order Batter	Left hand Bat	Right arm Offbreak	35.25	169.88			2
Sam Curran	England	Allrounder	Left hand Bat	Left arm Medium fast	12.00	85.71	6.53	10.46	9
Shadab Khan	Pakistan	Allrounder	Right hand Bat	Legbreak	24.50	168.97	6.35	14.18	8
Shaheen Shah Afridi	Pakistan	Bowler	Left hand Bat	Left arm Fast	11.00	183.33	6.16	13.73	10
Sikandar Raza	Zimbabwe	Batting Allrounder	Right hand Bat	Right arm Offbreak	27.38	147.97	6.50	14.40	7
Suryakumar Yadav	India	Batter	Right hand Bat	Right arm Medium, Right arm Offbreak	59.75	189.68			4
Virat Kohli	India	Top order Batter	Right hand Bat	Right arm Medium	98.67	136.41			3



# Aaron Finch



# Allrounder



## Afghanistan

### 20.16

Batting Average

Vs Afghanistan

21.67

Vs Australia

26.27

Vs Bangl

22.37

### 117.08

Strike rate

Vs Afghanistan

135.98

Vs Australia

130.77

Vs Bangl

136.65

### 50.34

Boundary %

Vs Afghanistan

59.08

Vs Australia

55.71

Vs Banglad

60.93

### 13.65

Balls faced

Vs Afghanistan

12.58

Vs Australia

15.24

Vs Banglad

13.00