

Credit Card Transaction Report

Revenue

55M

Total Interest

8M

Amount

45M

Count

656K

Card_Category	Sum of Revenue	Sum of Total_Trans_Amt	Sum of Interest_Earned
Platinum	1135608	953314	161629
Gold	2454072	2024078	373784
Silver	5586332	4586746	812081
Blue	46139398	36957875	6495888
Total	55315410	44522013	7843382

Q4

Q3

Q2

Q1

Week_Start_Date

All

F

M

Silver

Blue

Gold

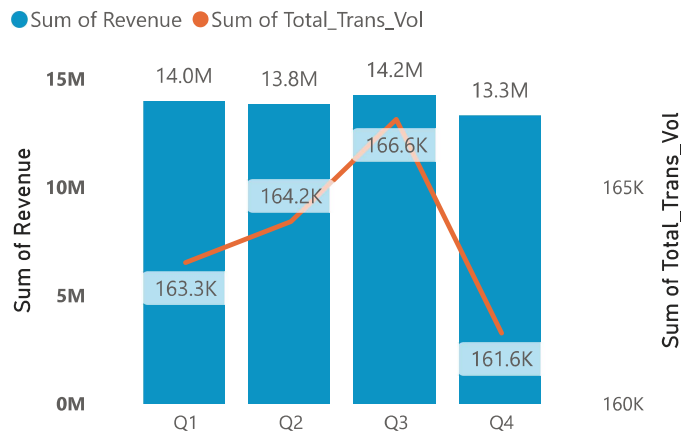
Platinum

Medium

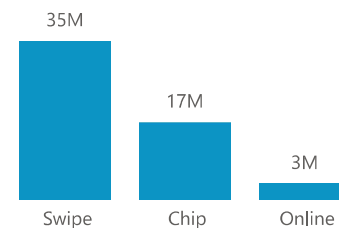
Low

High

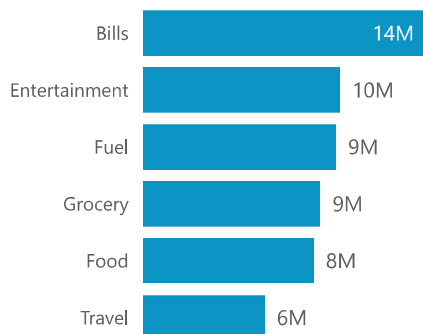
QTR Revenue and total trans count



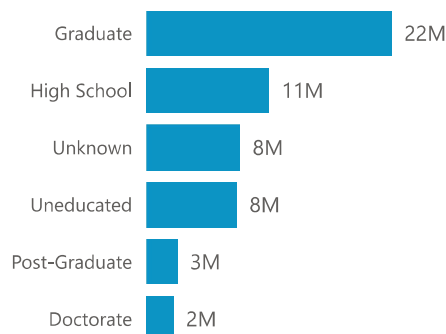
Revenue by Use chip



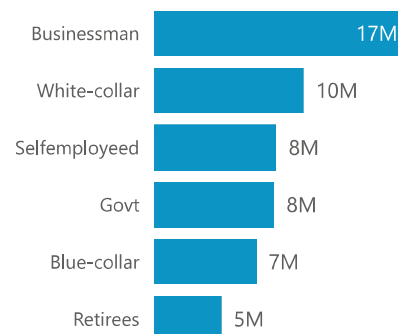
Revenue by Exp Type



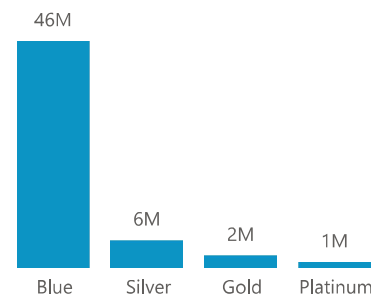
Revenue by Education



Revenue by Customer Job



Revenue by Card Category



Credit Card Customer Report

Revenue

55M

Total Interest

8M

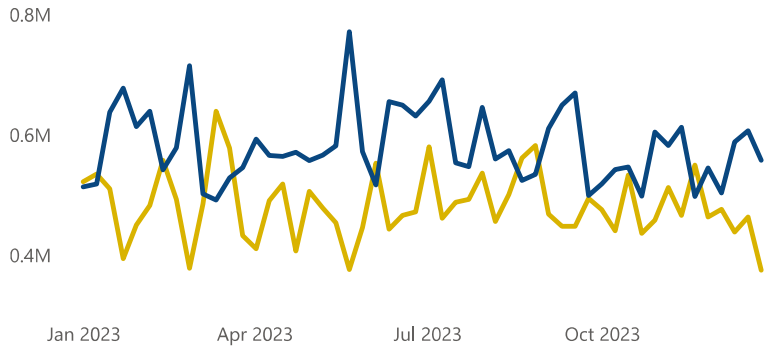
Income

576M

CSS

3.19

Revenue by Week



Q4

Q3

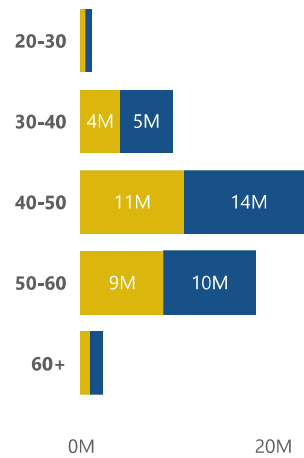
Q2

Q1

Week_Start_Date

All

Revenue by AgeGroup



M

F

30M

25M

Swipe

Online

Chip

Silver

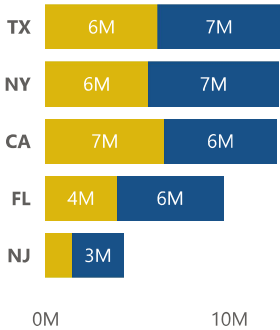
Blue

Gold

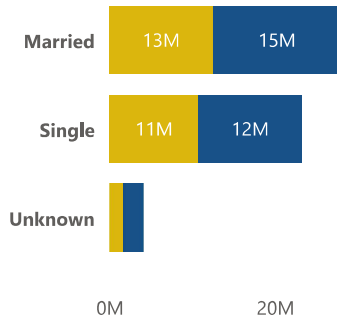
Platinum

Customer_Job	Sum of Revenue	Sum of Interest_Earned	Sum of Income
Blue-collar	6904279	952801	72262158
Businessman	17387832	2539390	186959919
Govt	8111701	1160016	88773989
Retirees	4535184	630359	48675030
Selfemployed	8261758	1119742	75313288
White-collar	10114656	1441074	103930055
Total	55315410	7843382	575914439

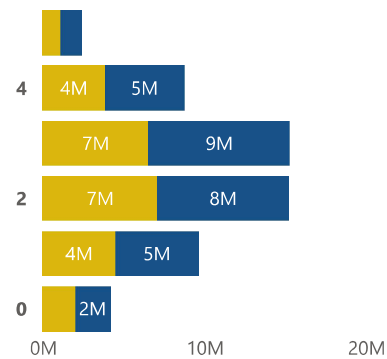
Top 5 States



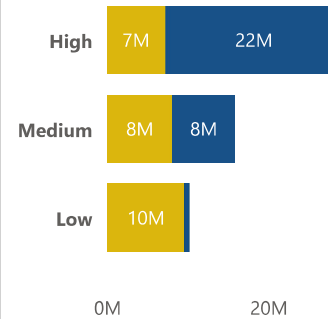
Revenue by Marital Status



Revenue by Dependent



Revenue by Income Group



Revenue by Education

