



# HR ANALYTICS DASHBOARD

1470

Count of Employee Count

21M


Sum of Monthly Rate

COMPANIES WORKED



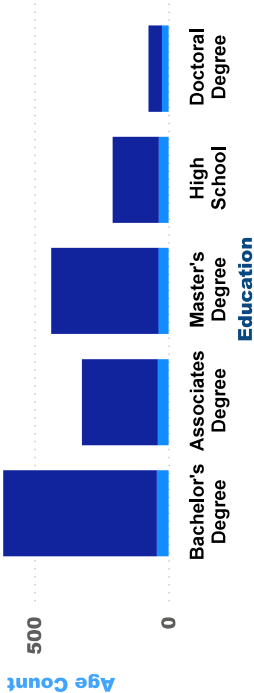
## TOTAL INCOME AND HIKE

Sum of Monthly Income Sum of Percent Salary Hike

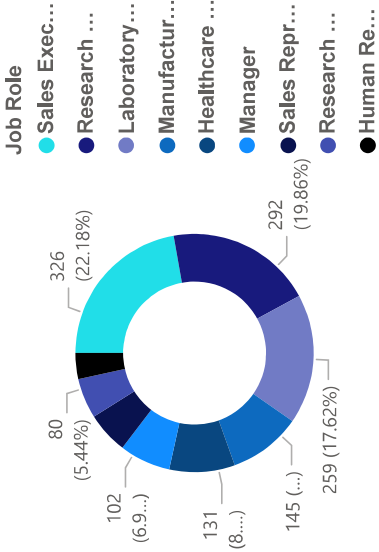


## AGE COUNT BY EDUCATION

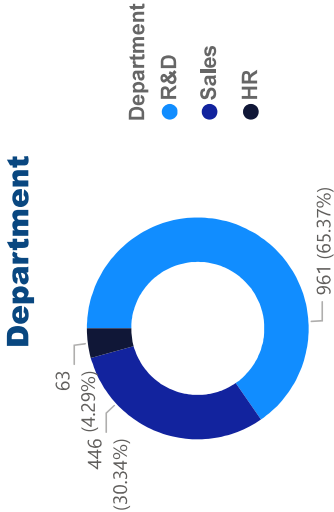
Count of Age Count of Gender




## TOTAL GENDER BY JOB ROLE



## Count of Employee Count by Department



## STOCK OPTION PERFORMANCE



## HOURLY RATE

