

# Credit Card Customer Report

Revenue

55M

Amount

45M

Total Income

576M

CSS

3.19

Q4

Q3

Q2

Q1

week\_start\_date

All

Swipe

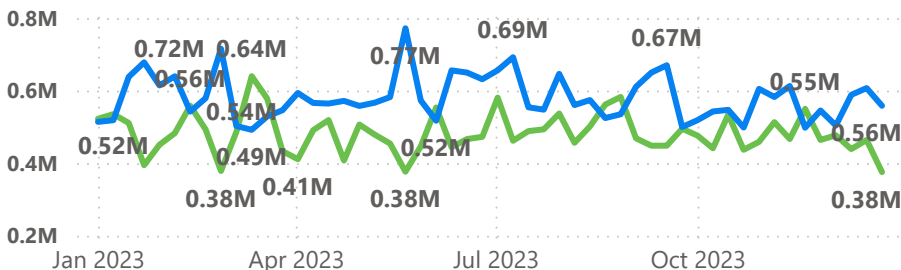
Online

Chip

Gender

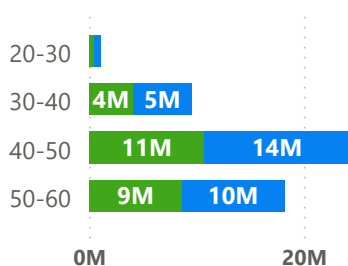
Revenue by Week

gender ● F ● M



Revenue by Age Group

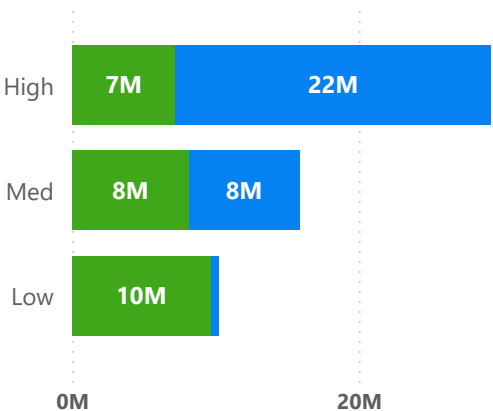
gender ● F ● M



| customer_job  | Sum of income | Sum of Revenue | Sum of interest_earned |
|---------------|---------------|----------------|------------------------|
| Businessman   | 186959919     | 17387832       | 25,39,390.31           |
| White-collar  | 103930055     | 10114656       | 14,41,073.93           |
| Govt          | 88773989      | 8111701        | 11,60,016.37           |
| Selfemployeed | 75313288      | 8261758        | 11,19,741.81           |
| Blue-collar   | 72262158      | 6904279        | 9,52,800.57            |
| Retirees      | 48675030      | 4535184        | 6,30,359.24            |
| Total         | 575914439     | 55315410       | 78,43,382.23           |

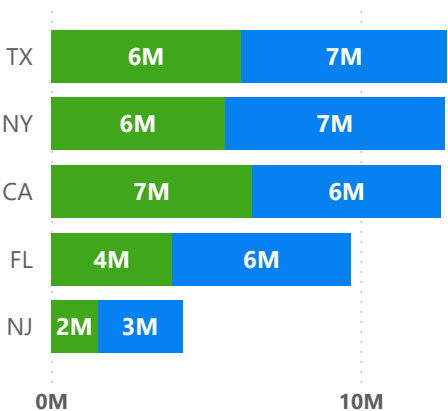
Revenue by Income Group

gender ● F ● M



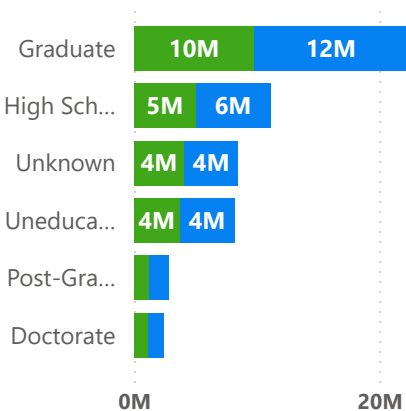
Revenue by State

gender ● F ● M



Revenue by Education

gender ● F ● M



Personal Loan

gender ● F ● M

