

HR ANALYTICS DASHBOARD

Human Resources

Research & Development

Sales

Count of employee

1413

Count of Attrition

229

Attrition Rate

16%

Average Age

37

Average Income

6.5K

Average Years

7.04

Attrition by Gender

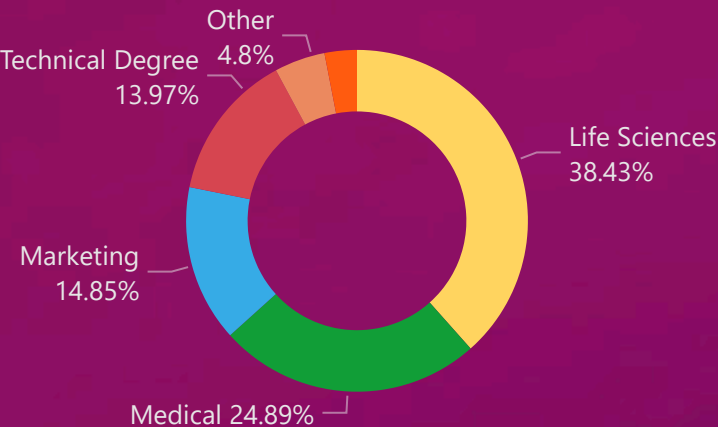
Male

136

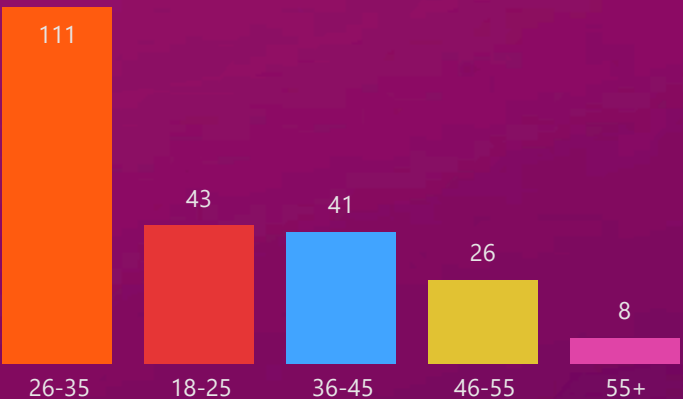
Female

76

Attrition by education



Attrition by age



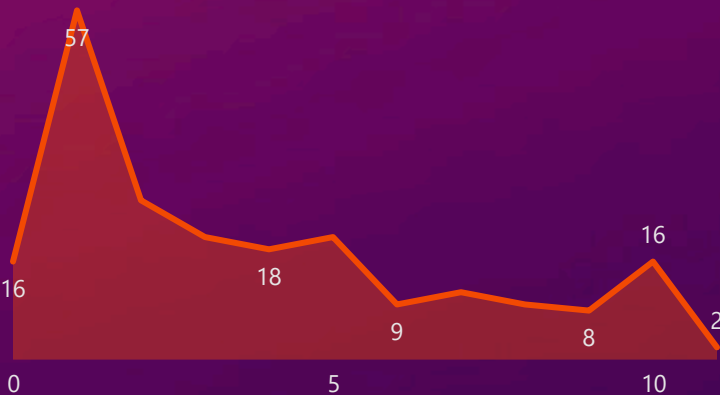
JobRole

	1	2	3	4	Total
Healthcare Representative	25	19	41	41	126
Human Resources	10	16	13	12	51
Laboratory Technician	51	48	73	76	248
Manager	20	21	26	33	100
Manufacturing Director	26	32	44	37	139
Research Director	14	15	26	22	77
Research Scientist	49	49	87	90	275
Sales Executive	67	53	89	106	315
Sales Representative	12	21	27	22	82
Total	274	274	426	439	1413

Attrition by Salary Slab



Attrition by Years at Company



Attrition by Job role

