

A CRM Application to Manage the Services offered by an Institution

Team Members

C. Eswaramoorthi (711221104017)

Kishore (711221104028)

M. Sanjay Pandian (711221104046)

V. Sasidharan (711221104048)

Abstract

The **EduConsultPro** Institute is one of these leading educational institutes that annually presents a greater quantity of various courses and programs for an increasing quantity of prospective students. The service standards need effective management in admissions management, student inquiries, and expert consulting to keep them in a high position. This project will entail the design and implementation of a comprehensive CRM application using Salesforce to support this process better and improve the experience of students and admissions staff alike. The solution will consist of features in admission application management, consulting services management, and immigration case management, among others. *Admission Application Management* will enable prospects to make applications online and for the admission staff to trace and scrutinize the applications through automated notifications. *Consulting Services Management* will help students create their request for expert advice, while consultants can schedule and manage their appointments with much ease. The Immigration Case Management will provide information on immigration-related questions and cases. Some features of this system include automated workflows, email notifications, comprehensive dashboards, and collaboration tools. **EduConsultPro** Institute has now revamped pages for their prospective students, which are smooth, transparent, and easily navigated, all made possible through the use of Salesforce CRM. The sole concept, however, is developing operational efficiencies with an increased throughput in the admission process through consulting services. Now, this project aligns not just with things up front but provides a nice platform for scalable and future-fit growth.

The project will involve:

- **Developing a user-friendly admission application system** that allows prospective students to apply online, with automated notifications and detailed reporting for admissions staff.
- **Creating an efficient approval workflow** for consulting requests, including automated email alerts and a streamlined submission process.
- **Managing consulting services** by enabling students to request consultations, schedule appointments, and track service statuses within Salesforce.
- **Handling immigration cases** by allowing students to initiate cases through multiple channels, manage documents, and track case progress with integrated tools.

Include the likes of setup of Salesforce objects, development of custom flows, designing for unified app pages, and more in lightning. These changes should be targeted at bringing a clearer and more smooth experience for the concerned users who are going through the processes of admission and consultation.

Task1 Create Objects from Spreadsheet

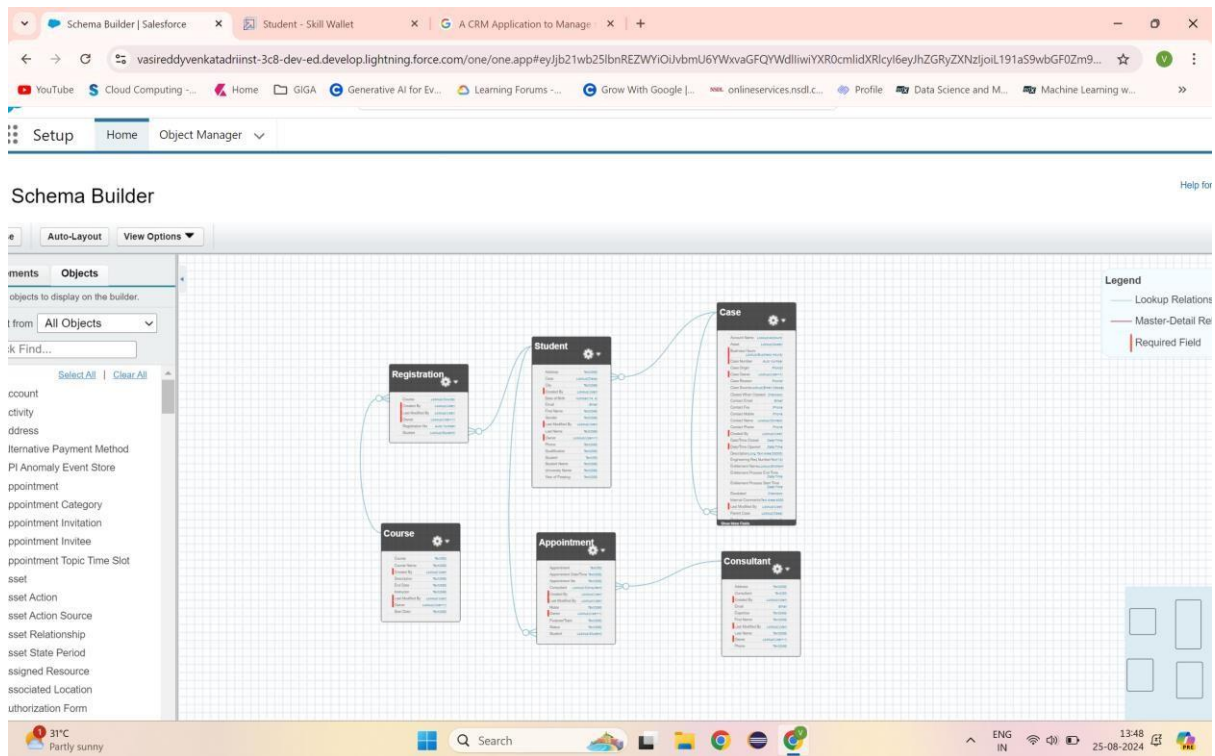
The outcome is enhanced services management at EduConsultPro Institute for which Salesforce functionality is leveraged to enable creation of objects directly from the spreadsheets. This will make it easier to integrate existing data in Salesforce and effectively manage the same for several institutional requirements.

Many objects were done using the spreadsheets given by the institution to solve the assignment. Course, Consultant, and Student, and Appointment are the objects designed, one representing a critical working of an institution. The lookup relationships between the said objects will ensure the design integrity and smooth navigation of data. At this point, lookup relationships were created between Appointment and Student and Appointment and Consultant.

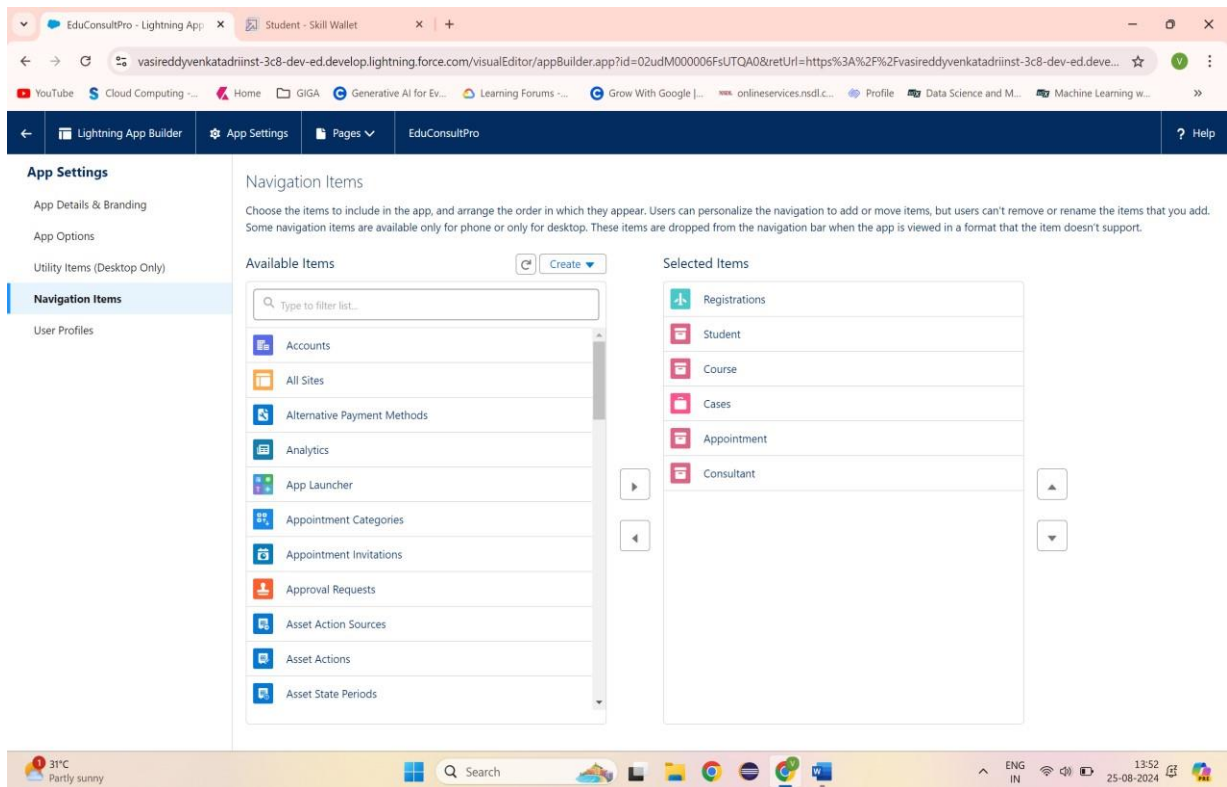
A new Registration object was created to hold student and course information and set up the lookup relationship on either an immigration or visa application regarding student queries between Student and Case.

It was set up to model the data regarding the requirement of the institution. For every new object, after that, tabs were created that would act as easy accesses. The Case object further customized Specified values entered for the "Type" field were Immigration and Visa Application those for "Status" were Open and Inprogress. A new Lightning application, EduConsultPro, was developed that aggregates all these elements: home, students, courses, advisers, appointments, registrations, and cases. The interface was largely optimized for user experience between the system administrator and staff members, so it guaranteed proficient, effective, and transparent administration of all aspects of service within the Salesforce instance at the EduConsultPro Institute.

Screenshots:



Lookup relationship among Objects



Adding items to EduConsultPro

App Manager | Salesforce x Student - Skill Wallet x +

vasireddyvenkatadriinst-3c8-dev-ed.develop.lightning.force.com/lightning/setup/NavigationMenus/home

YouTube Cloud Computing ... Home GIGA Generative AI for Ev... Learning Forums ... Grow With Google ... onlineservices.nsdl.c... Profile Data Science and M... Machine Learning w...

Search Setup

Setup Home Object Manager

Quick Find

Setup Home

Service Setup Assistant

Commerce Setup Assistant

Multi-Factor Authentication Assistant

Hyperforce Assistant

Release Updates

Lightning Experience Transition Assistant

Salesforce Mobile App

Lightning Usage

Optimizer

Sales Cloud Everywhere

ADMINISTRATION

> Users

> Data

> Email

PLATFORM TOOLS

> Subscription Management

SETUP Lightning Experience App Manager

New Lightning App New Connected App

23 items • Sorted by App Name • Filtered by All appmenuitems - TabSet Type

	App Name ↑	Developer Name	Description	Last Modified D...	App ...	Visi...
1	All Tabs	AllTabSet		22/08/2024, 9:45 pm	Classic	
2	Analytics Studio	Insights	Build CRM Analytics dashboards and apps	22/08/2024, 9:45 pm	Classic	✓
3	App Launcher	AppLauncher	App Launcher tabs	22/08/2024, 9:45 pm	Classic	✓
4	Automation	FlowsApp	Automate business processes and repetitive tasks.	22/08/2024, 9:49 pm	Lightning	✓
5	Bolt Solutions	LightningBolt	Discover and manage business solutions designed for your industry.	22/08/2024, 9:47 pm	Lightning	✓
6	Community	Community	Salesforce CRM Communities	22/08/2024, 9:45 pm	Classic	✓
7	Content	Content	Salesforce CRM Content	22/08/2024, 9:45 pm	Classic	✓
8	Data Manager	DataManager	Use Data Manager to view limits, monitor usage, and manage recipes.	22/08/2024, 9:45 pm	Lightning	✓
9	Digital Experiences	SalesforceCMS	Manage content and media for all of your sites.	22/08/2024, 9:45 pm	Lightning	✓
10	EduConsultPro	EduConsultPro		23/08/2024, 6:10 am	Lightning	✓
11	Lightning Usage App	LightningInstrumentation	View Adoption and Usage Metrics for Lightning Experience	22/08/2024, 9:45 pm	Lightning	✓
12	Marketing CRM Classic	Marketing	Track sales and marketing efforts with CRM objects.	22/08/2024, 9:45 pm	Classic	✓
13	Platform	Platform	The fundamental Lightning Platform	22/08/2024, 9:45 pm	Classic	✓
14	Queue Management	QueueManagement	Create and manage queues for your business.	22/08/2024, 9:45 pm	Lightning	✓
15	Sales	Sales	The world's most popular sales force automation (SFA) solution	22/08/2024, 9:45 pm	Classic	✓

SOU - NFO Game score

Search

ENG IN 13:52 25-08-2024

EduConsultPro Lightning App

Case | Salesforce x Student - Skill Wallet x +

vasireddyvenkatadriinst-3c8-dev-ed.develop.lightning.force.com/lightning/setup/ObjectManager/Case/FieldsAndRelationships/Type/view

YouTube Cloud Computing ... Home GIGA Generative AI for Ev... Learning Forums ... Grow With Google ... onlineservices.nsdl.c... Profile Data Science and M... Machine Learning w...

Search Setup

Setup Home Object Manager

SETUP > OBJECT MANAGER Case

Active picklist values 7 (1,000 max)
Inactive picklist values 0

Details

Fields & Relationships

Case Page Layouts

Case Close Page Layouts

Lightning Record Pages

Buttons, Links, and Actions

Compact Layouts

Field Sets

Object Limits

Record Types

Related Lookup Filters

Search Layouts

List View Button Layout

Hierarchy Columns

Field Dependencies

No dependencies defined.

Validation Rules

No validation rules defined.

Case Type Picklist Values

Action	Values	API Name	Default	Chart Colors	Modified By
Edit Del Deactivate	Mechanical	Mechanical	<input type="checkbox"/>	Assigned dynamically	Vedasi Kurra, 22/08/2024, 9:45 pm
Edit Del Deactivate	Electrical	Electrical	<input type="checkbox"/>	Assigned dynamically	Vedasi Kurra, 22/08/2024, 9:45 pm
Edit Del Deactivate	Electronic	Electronic	<input type="checkbox"/>	Assigned dynamically	Vedasi Kurra, 22/08/2024, 9:45 pm
Edit Del Deactivate	Structural	Structural	<input type="checkbox"/>	Assigned dynamically	Vedasi Kurra, 22/08/2024, 9:45 pm
Edit Del Deactivate	Other	Other	<input type="checkbox"/>	Assigned dynamically	Vedasi Kurra, 22/08/2024, 9:45 pm
Edit Del Deactivate	Immigration	Immigration	<input type="checkbox"/>	Assigned dynamically	Vedasi Kurra, 23/08/2024, 6:06 am
Edit Del Deactivate	Visa Application	Visa Application	<input type="checkbox"/>	Assigned dynamically	Vedasi Kurra, 23/08/2024, 6:06 am

Inactive Values

No Inactive Values values defined.

GBP/AUD -0.39%

Search

ENG IN 13:50 25-08-2024

Configuring the Case Object

Task2 Create a ScreenFlow for Student Admission Application process

The EduConsultPro Student Flow simplifies the registration process for students by creating a more user-friendly application. I added the Screen element, represented as a "**Student Info**," which was there to carry all the information that pertained to the student. Therefore, I created a record variable known as **StudentRecordRes** to view the fields from the student object and present a very light experience when getting data.

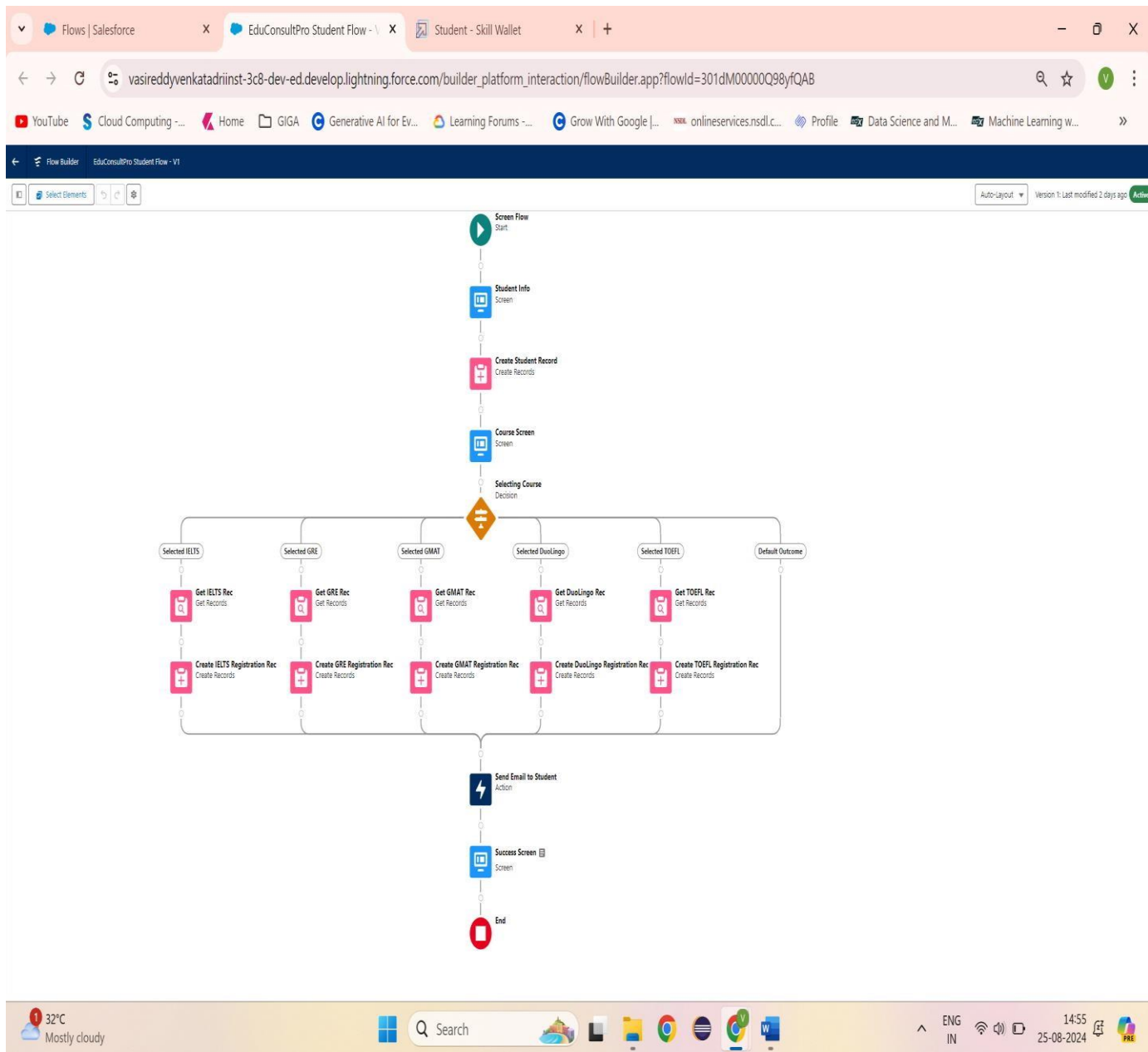
Next, I developed a Create element named "**Create Student Record**" to enable saving the student record input to the Salesforce database. Then I included a "**Course Screen**" by including a second Screen element. The primary choice found in the screen is a picklist named "**Select Course**". The course options that may be selected are *IELTS, GRE, GMAT, Duolingo, and TOEFL*.

Added a Decision element known as "**Selecting Course**" to manage course selection. This checks the course selected and then directs the flow of action regarding the selection. Based on the selection made, under the condition of the choice, a Get Record element gets the related course record from the "**Course**" object so that registration is done correctly.

After collecting the course data that was needed, a Create Records element was leveraged to make a registration record in the "**Registration**" object, associating the selected course with all the information that student gave to me. I then made Text Template Resources for the body and subject of the email to add the message that would be sent to the student ensuring that they had properly registered and sought to join the platform.

I then added an Action element titled "**Send Email to Student**" for sending this email—including the capability to fill in the email with provided student details any time the process is run. To exit the process system, I added an Screen element titled "**Success Screen**" and then added a message, "Registration has been completed successfully," with advice to students to check their emails for details. This flow will be named hence: "**EduConsultPro Student Flow**."

Screenshot:

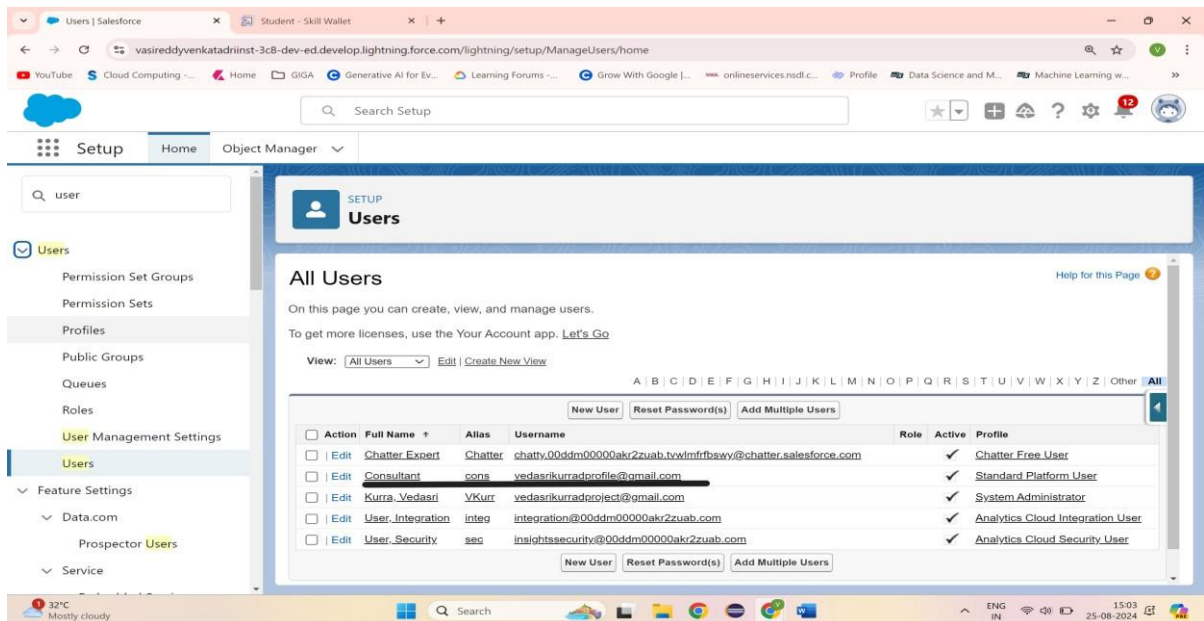


EduConsultPro Student Flow

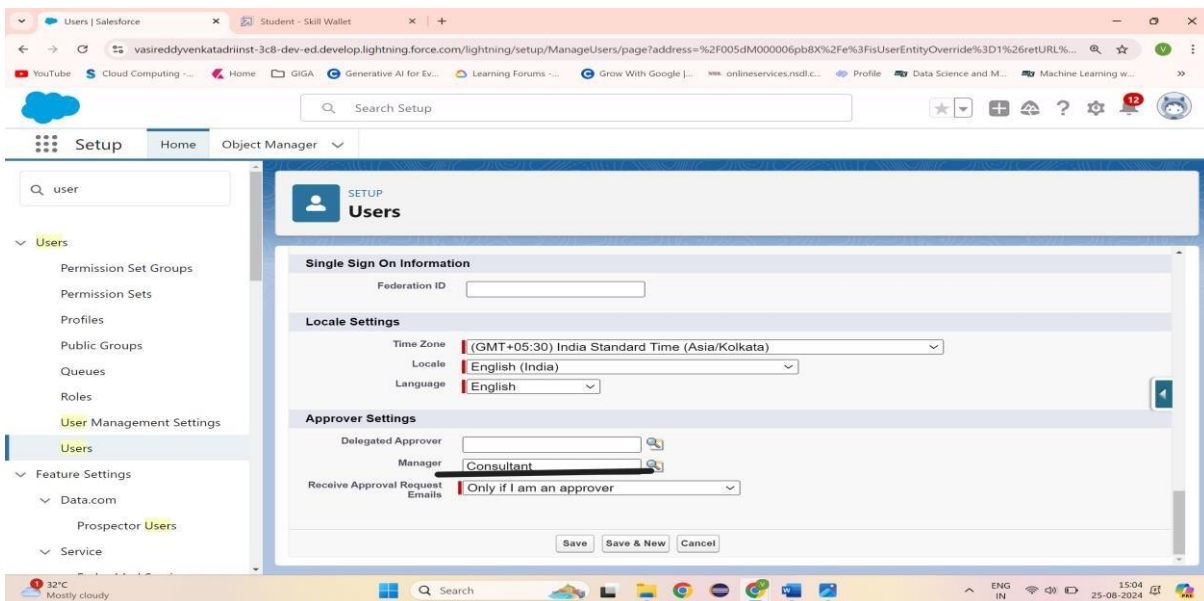
Task3 Create Users

Created new user in Salesforce by navigating to Setup→Administrative→Users→New User. Entered "Consultant" for the second name and entered "Salesforce Platform" as the license type. I applied the profile "Standard Platform User," checked all required fields for data, and saved the record of the new user.

Configured user settings: Browse to Setup → Administration → Users → Edit the user profile Scrolled down to the Approver Settings section, Selected "Consultant" in the Manager Field, At the bottom of the screen, click Save.



Screenshots:



Task4 Create an Approval Process for Property Object

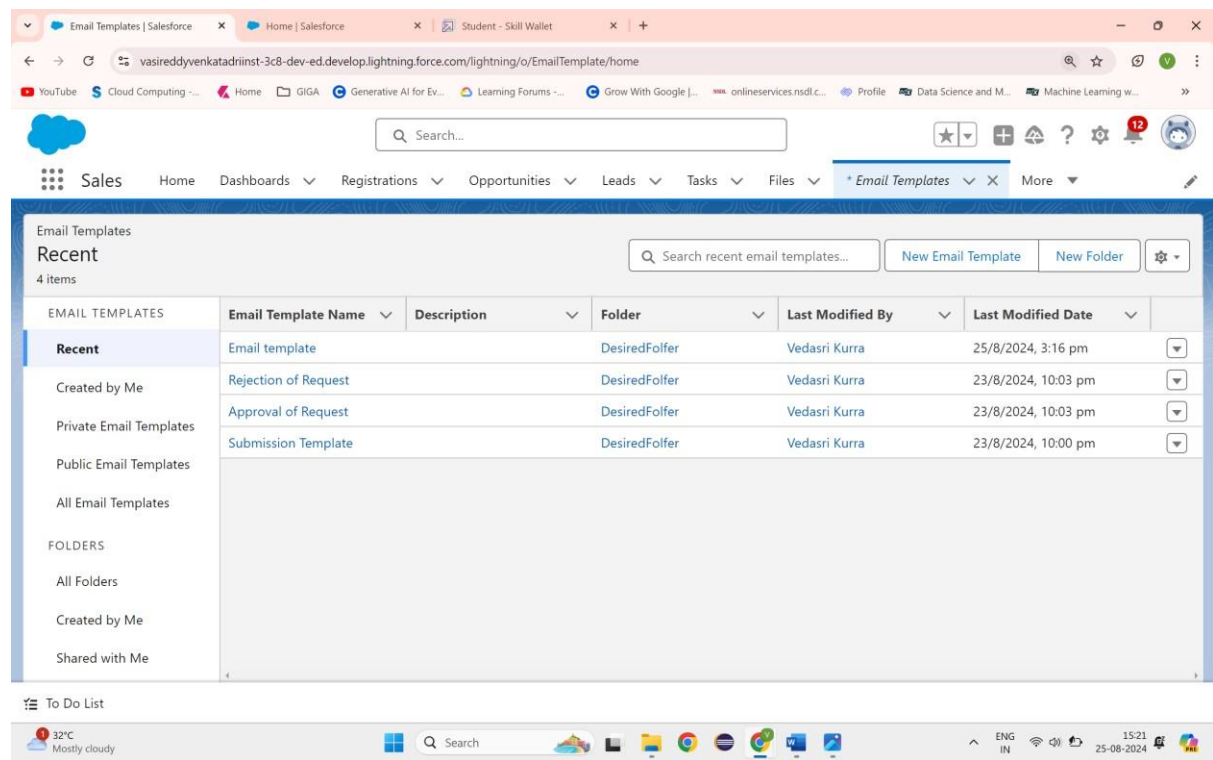
Created email template in Salesforce. From Setup, I input "Templates" in the Quick Find box and clicked on "Lightning Email Templates", and clicked the toggle to on. Opened the App Launcher, searched for "Email Templates" from the search box, and saved. Created a new folder with the desired name. Created an new email Template and selected the new created folder. The specified text got pasted into the HTML Value to create this, in my case, "Submission Template" Designed two more email templates for approving and rejecting requests, ditto the first one.

Earlier, I did set up the approval process. I went to Setup and typed "Approval" in the Quick Find box, and clicked on "Approval Processes." I selected to manage approval processes for "Appointment" and clicked "Create New Approval Process" using the Jump Start Wizard. I named the process "Appointment Approval" and under the approver settings, I used the setting "Option Automatically assign an approver using a standard or custom hierarchy field" of "Manager." I set the "Next Automated Approver Determined By" field to "Manager."

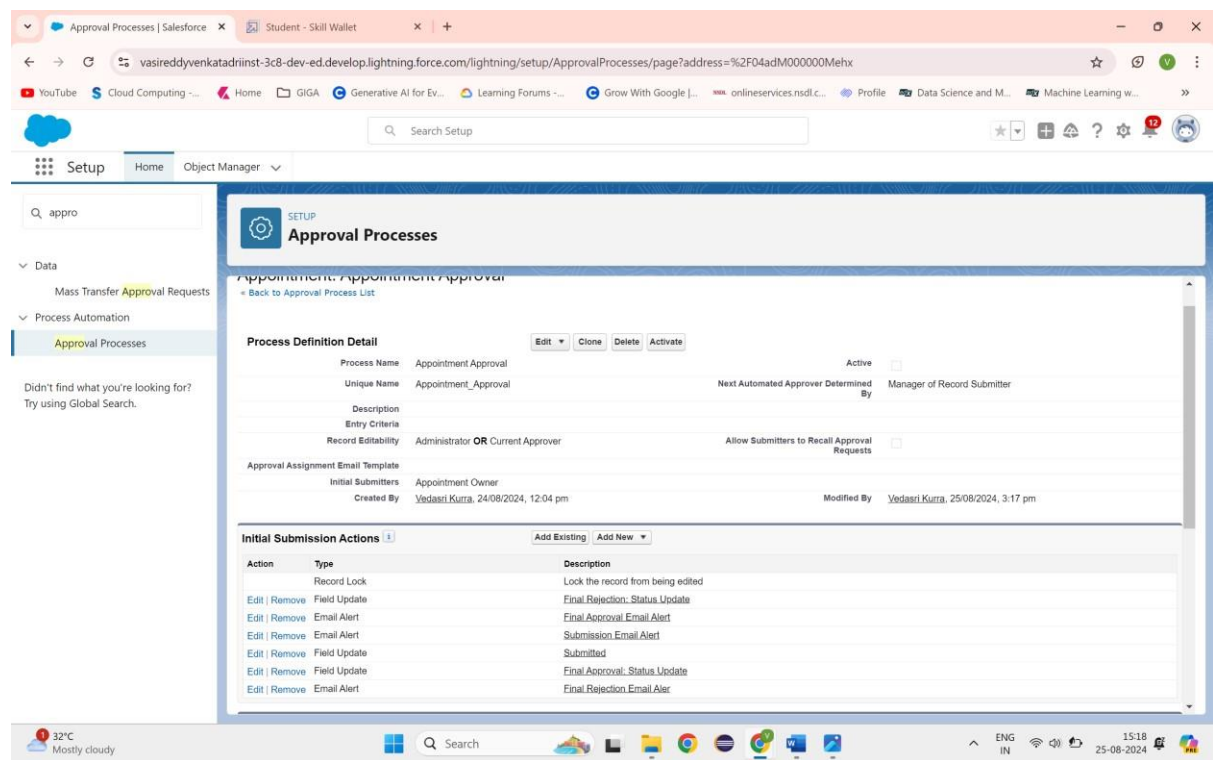
Made the following changes to the Record Editability Properties: Prepended "Administrator OR the currently assigned approver" to the list Saved the process and checked out the form Made a new Field Update under the Initial Submission Actions with Name "Submitted" and configured it to make the update to the field "Appointment: Status" with "Pending"

Also created a new Email Alert type "Submission Email Alert," auto-populate the Unique Name, selected the "Submission Template" Email Template, selected the recipient type to the user's Name. Repeated that for the Final Approval and Final Rejection actions and set those two up the same way.

Screenshots:



Email Template

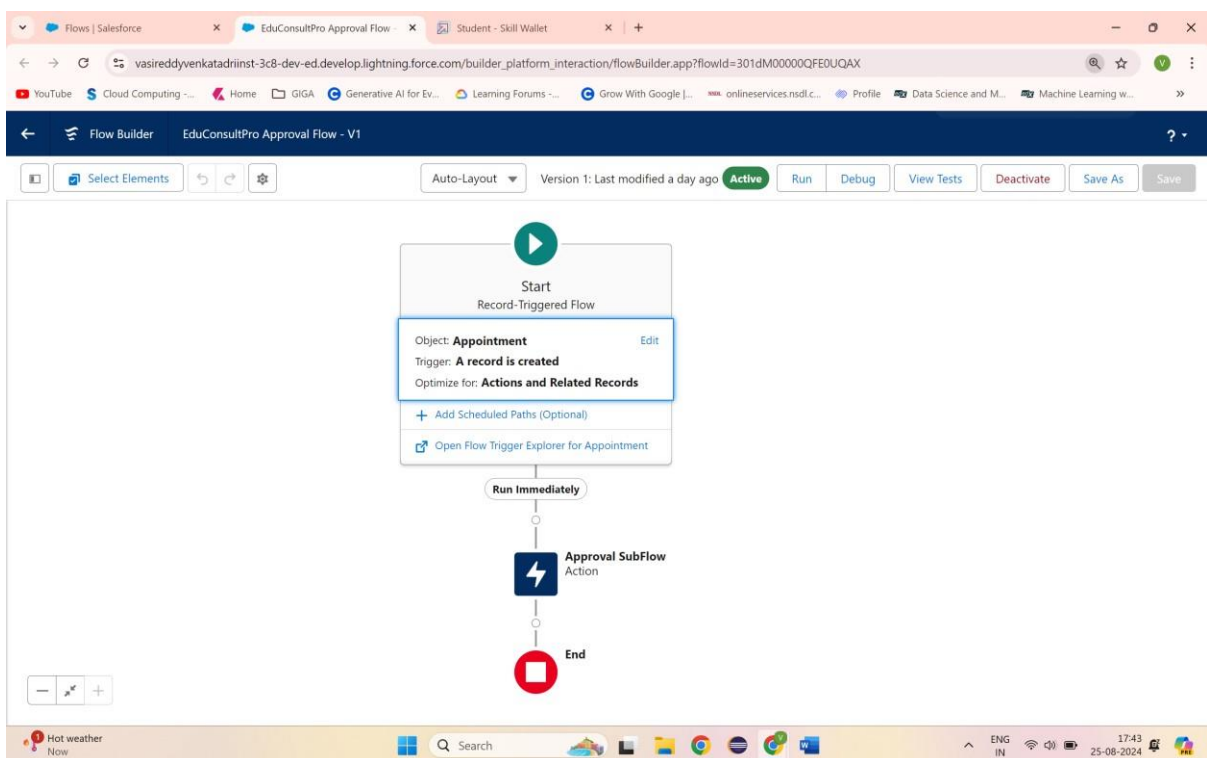


Approval Process

Task5 Create a Record Triggered Flow

Created a record-triggered flow in Salesforce for appointment approvals. Set the flow trigger to 'When a record is created' on an appointment record and added an action element that would submit the record for approval. Label this Action element as "Approval SubFlow" and set RecordId to "{!\$Record.Id}". At this point, the flow was saved with the label "EduConsultPro Approval Flow" and activated.

Screenshot:



EduConsultPro Approval Flow

Task6 Create a ScreenFlow for Existing Student to Book an Appointment

Configured an end-to-end flow in Salesforce for student appointments and cases management.

Added a Screen element called "Get Student Info" to collect the student's name and email, and added a GET Record element to retrieve student details depending on the name and email collected.

Added a Decision element to route between "Appointment" and "Case" depending upon the student's wishes. Added a Screen element labeled "Appointment Booking Screen" to gather details for appointments in case an appointment has been booked.

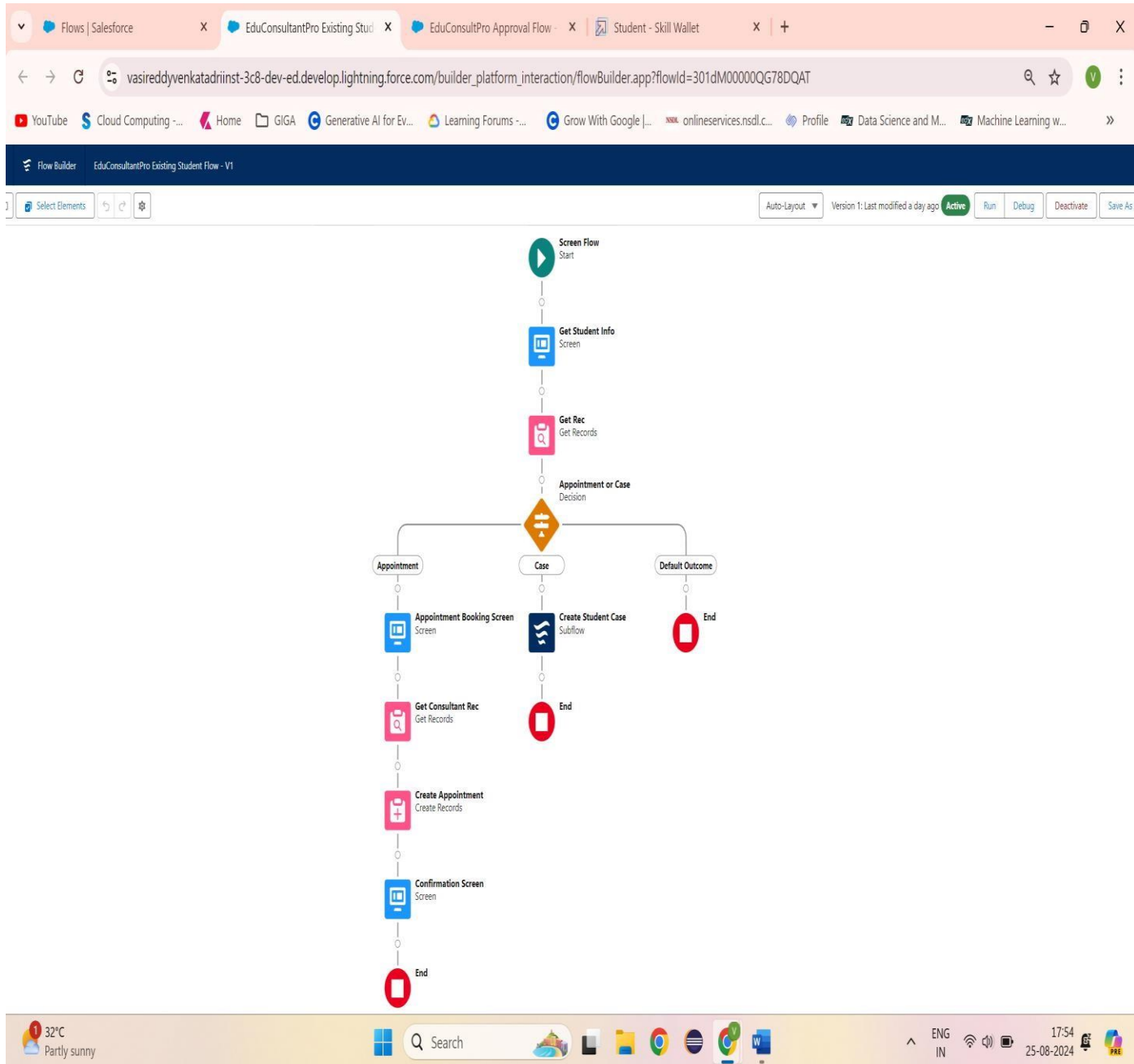
Inserted a GET Record element to obtain consultant details based on the selected name of the consultant. Applied a Create Records element to create a new appointment record with appropriate details.

Added a Screen element and named it "Confirmation Screen" to let the student see details of the appointment confirmation.

Added a Subflow element for case management and named it "Create Student Case" for creation of a case. Finally, save the flow as "EduConsultantPro Existing Student Flow" and prepare for deployment.

Screenshot :

Create a ScreenFlow to Combine all the flows at one place



A new Screen Element in the flow was added labelled as "Welcome Screen". Inside this screen, a Display Text component was added and was labelled as "SuccessMessage."

Entered the given text into the Resource Picker box so that the welcome message by EduConsultantPro describes the services and support it provided. Added another Screen Element following the Welcome Screen, labeled "Existing or New Student Confirmation Screen."

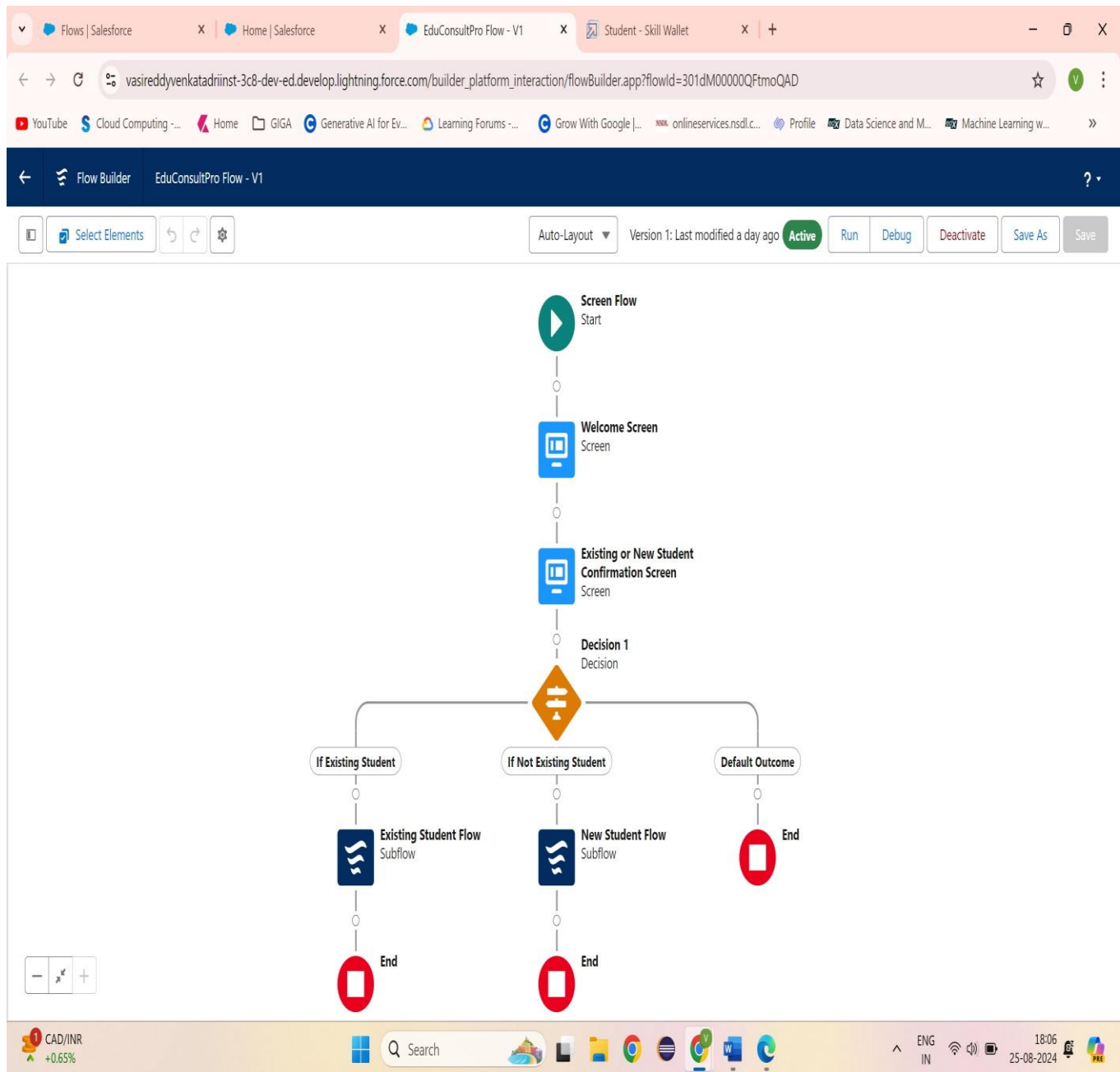
Added a Radio Button component with the label "Are you an Existing Student?" Created two choices: "Yes" and "No." Then added an Action Element of type Decision and named it "Decision 1," placing it next to the Existing or New Student Confirmation Screen. Set up the decision criteria with the outcome labeled "If Existing Student." The condition will be when the resource `{!Are_you_a_Existing_Student}` is equal to the value `{!Yes}`. Added the second outcome for "No."

Inserted a Subflow Element in the "If Existing Student" path and selected "EduConsultantPro Existing Student Flow" and labelled it as "Existing Student Flow." Saved the flow under the name "EduConsultantPro Existing Student Flow."

Inserted another Subflow Element in the "If Not an Existing Student" path, selecting the "EduConsultantPro Student Flow" and labeling it "New Student Flow." Saved this flow with the name "EduConsultPro Flow."

Finalized by saving the entire flow, naming it "EduConsultPro Flow."

Screenshot:



EduConsultPro Flow

Create a lightning app page

Created and configured a Lightning App Page named "EduConsultPro Home Page" using the Standard Home Page template. Placed the Flow component in the top-right region and incorporated the "EduConsultantPro Flow." Activated the page and assigned it to the Sales app and the System Administrator profile, ensuring it was available for the designated users.

Screenshots:

The screenshot displays the Salesforce Lightning App Builder interface. The browser address bar shows the URL: `vasireddyvenkatadriinst-3c8-dev-ed.develop.lightning.force.com/lightning/setup/FlexiPageList/home`. The page title is "Lightning App Builder".

The left sidebar contains the following navigation items:

- Setup
- Home
- Object Manager
- app bui
- Feature Settings
 - Service
 - Field Service
 - Field Service Mobile
 - Field Service Mobile App Builder
- User Interface
 - Lightning App Builder

The main content area shows the "Lightning App Builder" setup page. It includes a description: "The Lightning App Builder provides an easy to use graphical interface for creating custom Lightning pages for Salesforce Lightning Experience and mobile app. Lightning pages are built using Lightning components—compact, configurable, and reusable elements that you can drag and drop into regions of the page in the Lightning App Builder."

Below the description, there is a "View" dropdown set to "All" and a "Create New View" link. A table titled "Lightning Pages" lists the existing pages:

Action	Label	Name	Namespace Prefix	Description	Type	Created By	Last Modified By
Edit Clone Del		EduConsultPro_Home_Page			Home Page	VKurt, 24/08/2024, 5:18 pm	VKurt, 24/08/2024, 5:19 pm

The bottom of the screen shows the Windows taskbar with the date and time: 18:12, 25-08-2024.

Execution Screenshots:

Home | Salesforce

Lightning App Builder | Salesforce

EduConsultPro Flow - V1

Student - Skill Wallet

vasireddyvenkatadriinst-3c8-dev-ed.develop.lightning.force.com/lightning/page/home

YouTubeCloud Computing ...HomeGIGAGenerative AI for Ev...Learning Forums ...Grow With Google ...onlineservices.nsd.c...ProfileData Science and M...Machine Learning w...

Search...

SalesHomeDashboardsRegistrationsOpportunitiesLeadsTasksFilesAccountsContactsCampaignsReportsChatterMore

EduConsultPro Flow

Welcome to EduConsultantPro

your premier destination for education and immigration solutions!

At EduConsultantPro, we understand that embarking on educational or immigration journeys can be both exhilarating and daunting. That's why we're here to guide you every step of the way with expertise, dedication, and personalized support.

Whether you're seeking to pursue your academic dreams abroad, navigate the complexities of immigration processes, or enhance your professional skills through international opportunities, EduConsultantPro is your trusted partner.

Our team of seasoned consultants is committed to understanding your unique aspirations and crafting tailored strategies to help you achieve your goals efficiently and effectively. From selecting the right educational institution to navigating visa procedures, our comprehensive services cover all aspects of your journey.

At EduConsultantPro, we believe in fostering inclusive communities and unlocking the full potential of every individual. With our unwavering commitment to excellence and integrity, we strive to make your experience with us seamless and rewarding.

Welcome to EduConsultantPro – where your aspirations meet our expertise, and together, we pave the path to success. Let's embark on this transformative journey together!

Next

To Do List

32°C
Partly sunny

Search

ENG
IN

1813
25-08-2024

Home | Salesforce

Lightning App Builder | Salesforce

EduConsultPro Flow - V1

Student - Skill Wallet

vasireddyvenkatadriinst-3c8-dev-ed.develop.lightning.force.com/lightning/page/home

YouTubeCloud Computing ...HomeGIGAGenerative AI for Ev...Learning Forums ...Grow With Google ...onlineservices.nsd.c...ProfileData Science and M...Machine Learning w...

Search...

SalesHomeDashboardsRegistrationsOpportunitiesLeadsTasksFilesAccountsContactsCampaignsReportsChatterMore

EduConsultPro Flow

Are you a Existing Student

☐ Yes

☒ No

PreviousNext

To Do List

32°C
Partly sunny

Search

ENG
IN

1814
25-08-2024

Home | Salesforce Lightning App Builder | Salesforce EduConsultPro Flow - V1 Student - Skill Wallet

vasireddyvenkatadriinst-3c8-dev-ed.develop.lightning.force.com/lightning/page/home

YouTube Cloud Computing ... Home GIGA Generative AI for Ev... Learning Forums ... Grow With Google ... onlineservices.ndsl.c... Profile Data Science and M... Machine Learning w...

Search...

Sales Home Dashboards Registrations Opportunities Leads Tasks Files Accounts Contacts Campaigns Reports Chatter More

EduConsultPro Flow

Address

City

Year of Passing

University Name

Student Name

Qualification

Phone

Student

Last Name

To Do List

32°C Partly sunny Search 18:14 25-08-2024

Home | Salesforce Lightning App Builder | Salesforce EduConsultPro Flow - V1 Student - Skill Wallet

vasireddyvenkatadriinst-3c8-dev-ed.develop.lightning.force.com/lightning/page/home

YouTube Cloud Computing ... Home GIGA Generative AI for Ev... Learning Forums ... Grow With Google ... onlineservices.ndsl.c... Profile Data Science and M... Machine Learning w...

Search...

Sales Home Dashboards Registrations Opportunities Leads Tasks Files Accounts Contacts Campaigns Reports Chatter More

7993850387

Student IT Leaders

Last Name Kurra

Gender Female

First Name Veda Sri

Email kurravedasri@gmail.com

Date of Birth

Case

Search Cases...

+ New Case

Previous Next

To Do List

32°C Partly sunny Search 18:16 25-08-2024

Home | Salesforce Lightning App Builder | Salesfo... EduConsultPro Flow - V1 Student - Skill Wallet

vasireddyvenkatadiinst-3c8-dev-ed.develop.lightning.force.com/lightning/page/home

YouTube Cloud Computing ... Home GIGA Generative AI for Ev... Learning Forums ... Grow With Google ... onlineservices.nsd.c... Profile Data Science and M... Machine Learning w...

Search...

Sales Home Dashboards

7993850387

Student IT Leaders

Last Name Kurra

Gender Female

First Name Vedasri

Email kurravedasri@gmail.com

Date of Birth

Case Search Cases...

New Contact

* = Required Information

Contact Information

Contact Owner Vedasri Kurra

Phone

* Name

Salutation --None--

First Name

* Last Name

Account Name Search Accounts...

Home Phone

Mobile

Cancel Save

To Do List

32°C Partly sunny

Search

ENG IN 18:17 25-08-2024

Home | Salesforce Lightning App Builder | Salesfo... EduConsultPro Flow - V1 Student - Skill Wallet

vasireddyvenkatadiinst-3c8-dev-ed.develop.lightning.force.com/lightning/page/home

YouTube Cloud Computing ... Home GIGA Generative AI for Ev... Learning Forums ... Grow With Google ... onlineservices.nsd.c... Profile Data Science and M... Machine Learning w...

Search...

Sales Home Dashboards

7993850387

Student IT Leaders

Last Name Kurra

Gender Female

First Name Vedasri

Email kurravedasri@gmail.com

Date of Birth

Case Search Cases...

New Case

* = Required Information

Case Information

Case Owner Vedasri Kurra

* Status New

Case Number

Priority Medium

Contact Name V V Vedasri Kurra

* Case Origin Email

Account Name Search Accounts...

Type --None--

☐ Send notification email to contact

Cancel Save

javascript:void(0);

32°C Partly sunny

Search

ENG IN 18:17 25-08-2024

Home | Salesforce Lightning App Builder | Salesforce EduConsultPro Flow - V1 Student - Skill Wallet

vasireddyvenkatadriinst-3c8-dev-ed.develop.lightning.force.com/lightning/page/home

Search...

Sales Home Dashboards Registrations Opportunities Leads Tasks Files Accounts Contacts Campaigns Reports Chatter More

7993850387

Student

IT Leaders

Last Name

Kurra

Gender

Female

First Name

Vedasri

Email

kuravedasri@gmail.com

Date of Birth

Case

00001026

Previous Next

To Do List

32°C Partly sunny

Search

ENG IN 18:18 25-08-2024

Home | Salesforce Lightning App Builder | Salesforce EduConsultPro Flow - V1 Student - Skill Wallet

vasireddyvenkatadriinst-3c8-dev-ed.develop.lightning.force.com/lightning/page/home

Search...

Sales Home Dashboards Registrations Opportunities Leads Tasks Files Accounts Contacts Campaigns Reports Chatter More

EduConsultPro Flow

Select Course

Duolingo

Previous Next

To Do List

32°C Partly sunny

Search

ENG IN 18:18 25-08-2024

THANKYOU

