

STOCK DATA ANALYSIS OF DIFFERENT COMPANIES



STOCK DATA ANALYSIS

Company

Adidas AG

Instrument

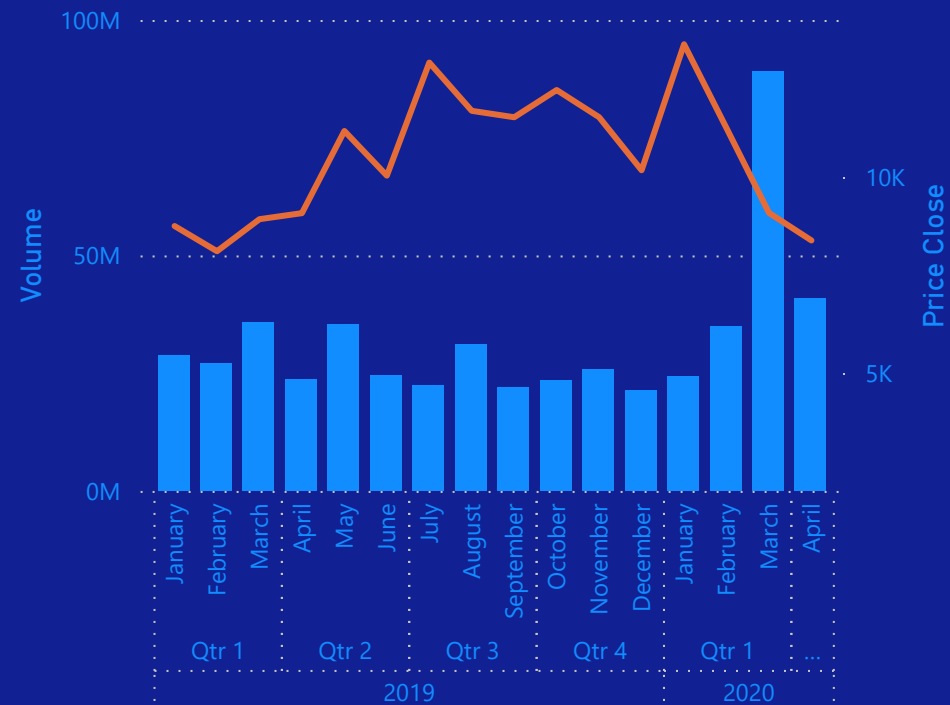
ADSGn.DE

02-01-2019

13-09-2023

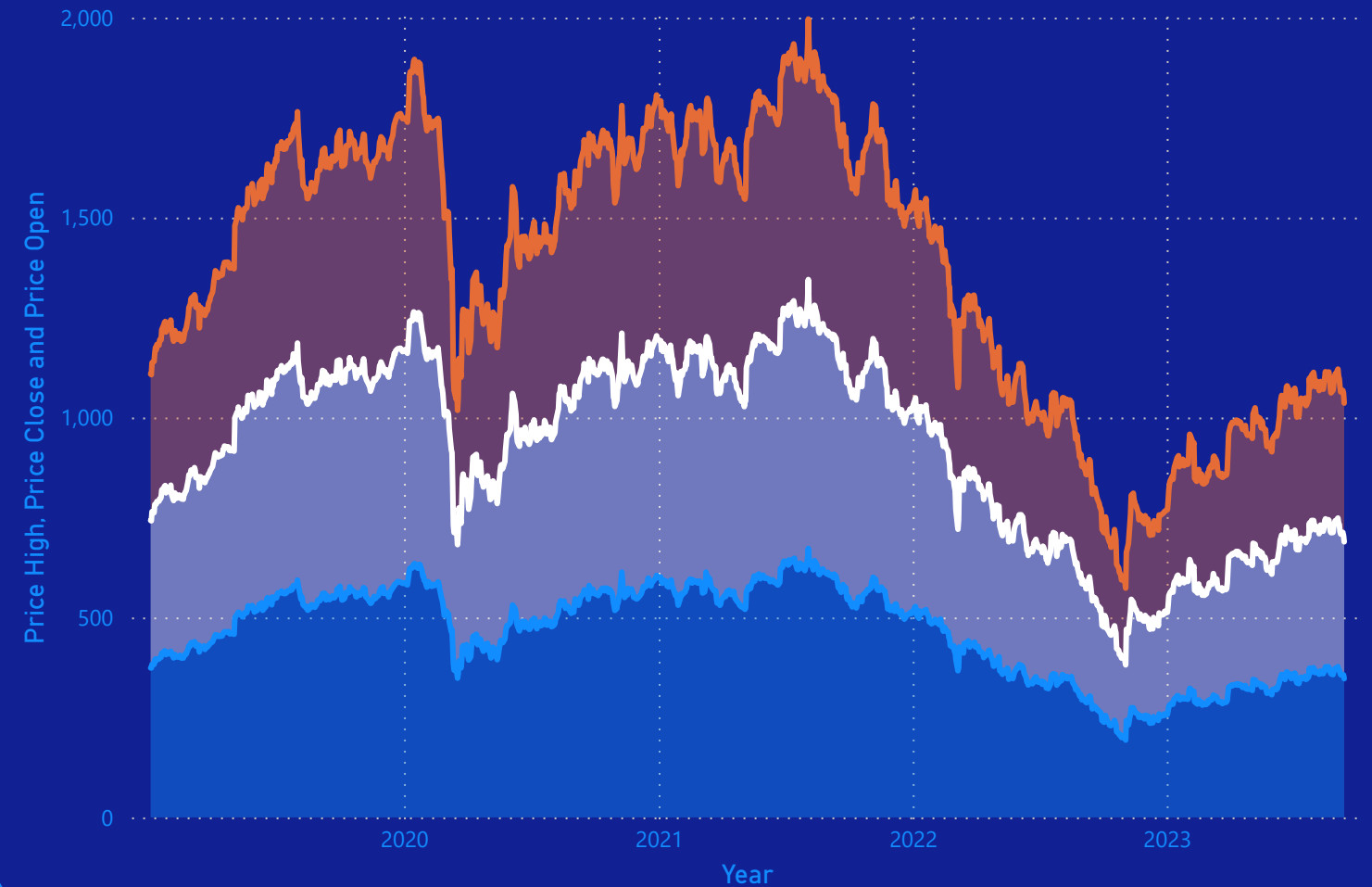
Volume and Price Close by Year, Quarter and Month

● Volume ● Price Close



Price High, Price Close and Price Open by Year, Quarter, Month and Day

● Price High ● Price Close ● Price Open



STOCK DATA ANALYSIS

Business Sectors

Chemicals

Total Companies By Sectors

8

Volume Weighted Average Price

54.4606

Average Daily Price

0.7941

Total Volume

11970734074

Average Closing Price

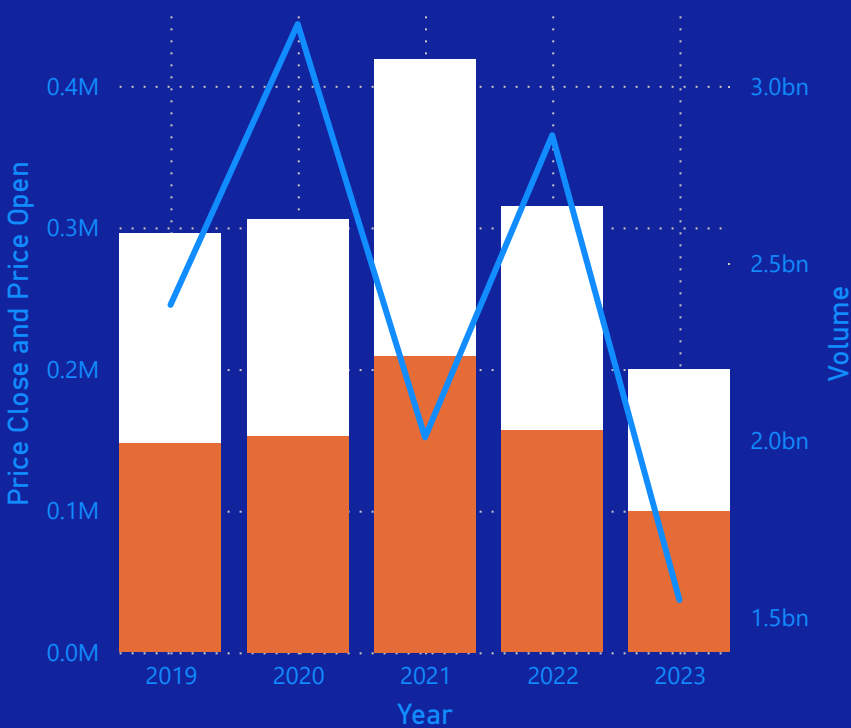
64.538

02-01-2019

06-09-2023

Price Close, Price Open and Volume by Year

Price Close Price Open Volume



Closing Price By Date



TOP COMPANIES

Company Common Name Instrument

Symrise AG	SY1G.DE
Mikron Holding AG	MIKN.S
Lenzing AG	LENV.VI
Gurit Holding AG	GURN.S
Covestro AG	1COV.DE
Brenntag SE	BNRGn.DE
BASF SE	BASFn.DE



STOCK DATA ANALYSIS

Business Sectors

All

Total Companies By Sectors

425

Volume Weighted Average Price

38.7663

02-01-2019

06-09-2023

Price Change

-0.0155

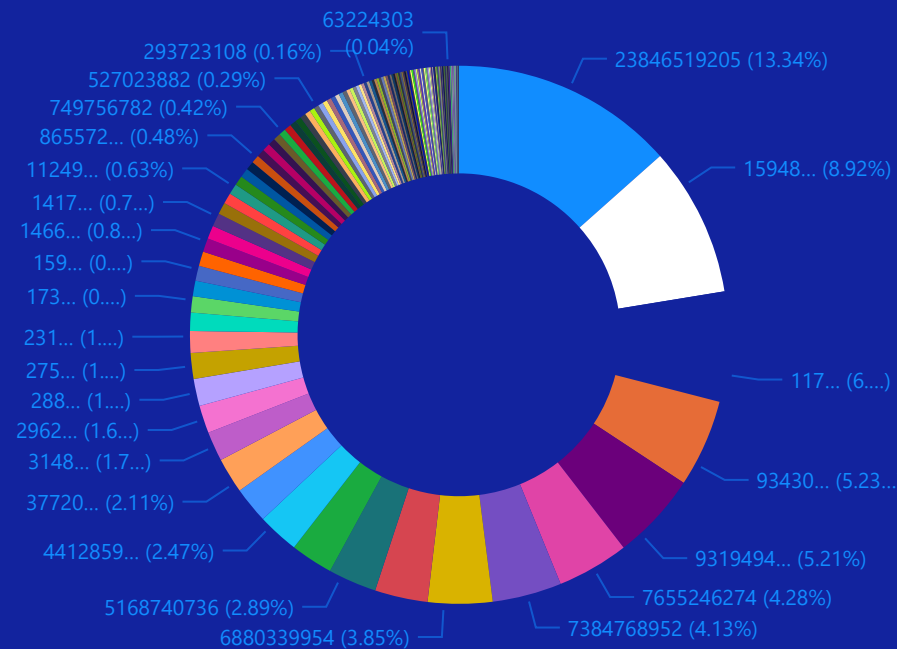
Price Change %

0.1528

Average Closing Price

108

Sum of Volume by Company Name



Company Name

- Meyer Burger Technology ...
- Deutsche Bank AG
- Deutsche Telekom AG
- Deutsche Lufthansa AG
- E.ON SE
- BASF SE
- Deutsche Post AG
- Infineon Technologies AG
- Aroundtown SA
- Vonovia SE
- Siemens AG
- Mercedes Benz Group AG
- Siemens Energy AG
- Bayer AG

Avg Gain and Avg Loss by Year, Quarter and Month

● Avg Gain ● Avg Loss

