

Month-Year

Apr-2020

Feb-2020

Jan-2020

>

Date

All

▼

Country/ Region

All

▼

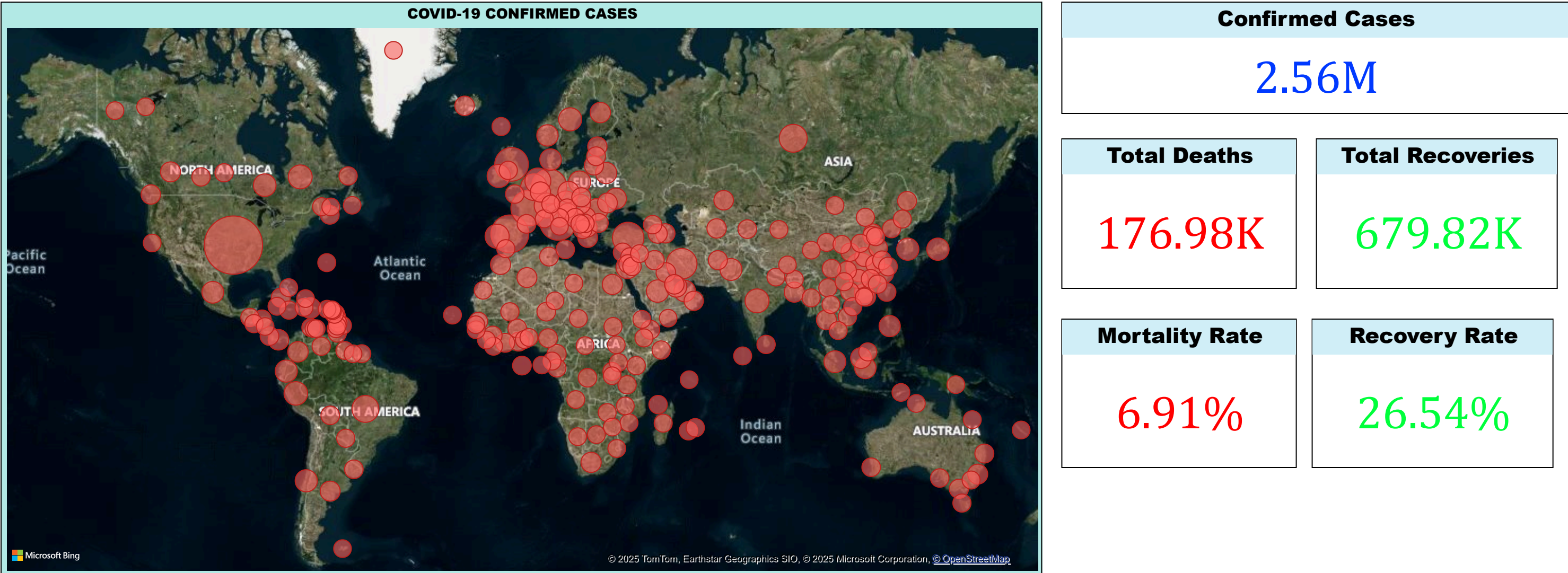
Province/State

All

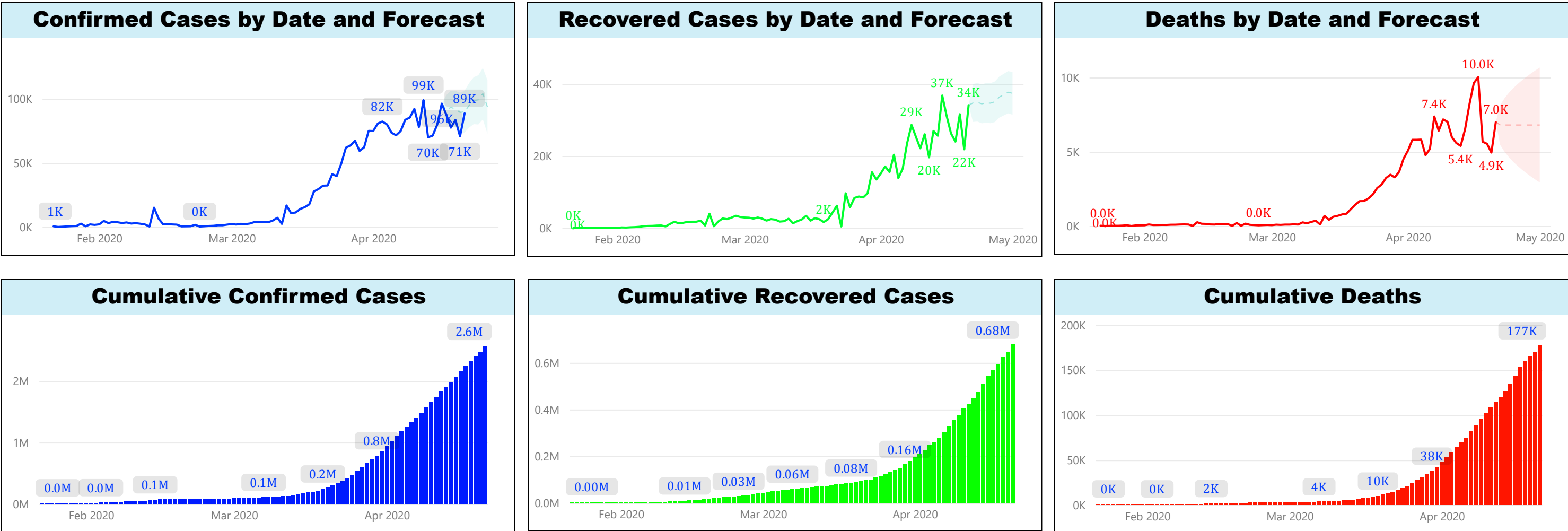
▼

Distinct Dates91

1.GLOBAL SUMMARY AND MAP



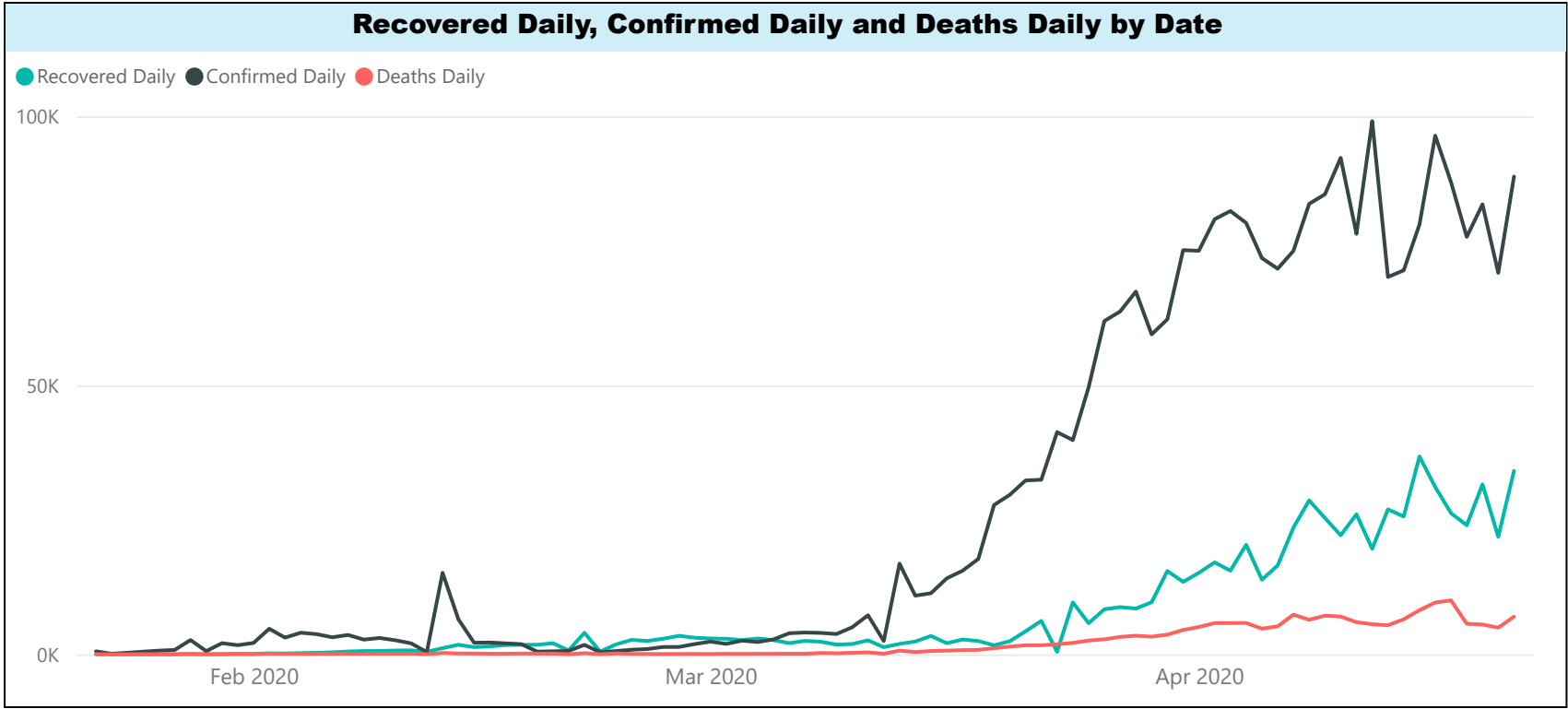
2.TRENDS AND FORECASTING



3. COUNTRY/REGION ANALYTICS

Country/Region Breakdown						Cumulative Confirmed Cases		
Country/Region	Confirmed Daily	Deaths Daily	Recovered Daily	CFR	RR	Average Confirmed Daily	Average Recoveries Daily	Average Deaths Daily
China	83853.0	4636	77799	5.53%	92.78%	921.46	854.93	50.95
Diamond Princess	712.0	13	644	1.83%	90.45%	7.82	7.08	0.14
Cambodia	122.0	0	110	0.00%	90.16%	1.34	1.21	0.00
Saint Lucia	15.0	0	13	0.00%	86.67%	0.16	0.14	0.00
Mauritania	7.0	1	6	14.29%	85.71%	0.08	0.07	0.01
Brunei	138.0	1	116	0.72%	84.06%	1.52	1.27	0.01
Vietnam	268.0	0	216	0.00%	80.60%	2.95	2.37	0.00
Burundi	5.0	1	4	20.00%	80.00%	0.05	0.04	0.01
Iceland	1778.0	10	1417	0.56%	79.70%	19.54	15.57	0.11
Korea, South	10683.0	237	8213	2.22%	76.88%	117.40	90.25	2.60
Thailand	2811.0	48	2108	1.71%	74.99%	30.89	23.16	0.53
Mauritius	328.0	9	243	2.74%	74.09%	3.60	2.67	0.10
Austria	14873.0	491	10971	3.30%	73.76%	163.44	120.56	5.40
Iran	84802.0	5297	60965	6.25%	71.89%	931.89	669.95	58.21
Central African Republic	14.0	0	10	0.00%	71.43%	0.15	0.11	0.00
Total	2561043.0	176983	679819	6.91%	26.54%	28,143.33	7,470.54	1,944.87

Cumulative Confirmed Cases	
US	0.82M
Spain	0.20M
Italy	0.18M
France	0.16M
Germany	0.15M
United Kingdom	0.13M
Turkey	0.10M
Iran	0.08M
China	0.08M
Russia	0.05M
Brazil	0.04M
Belgium	0.04M
Canada	0.04M
Netherlands	0.03M

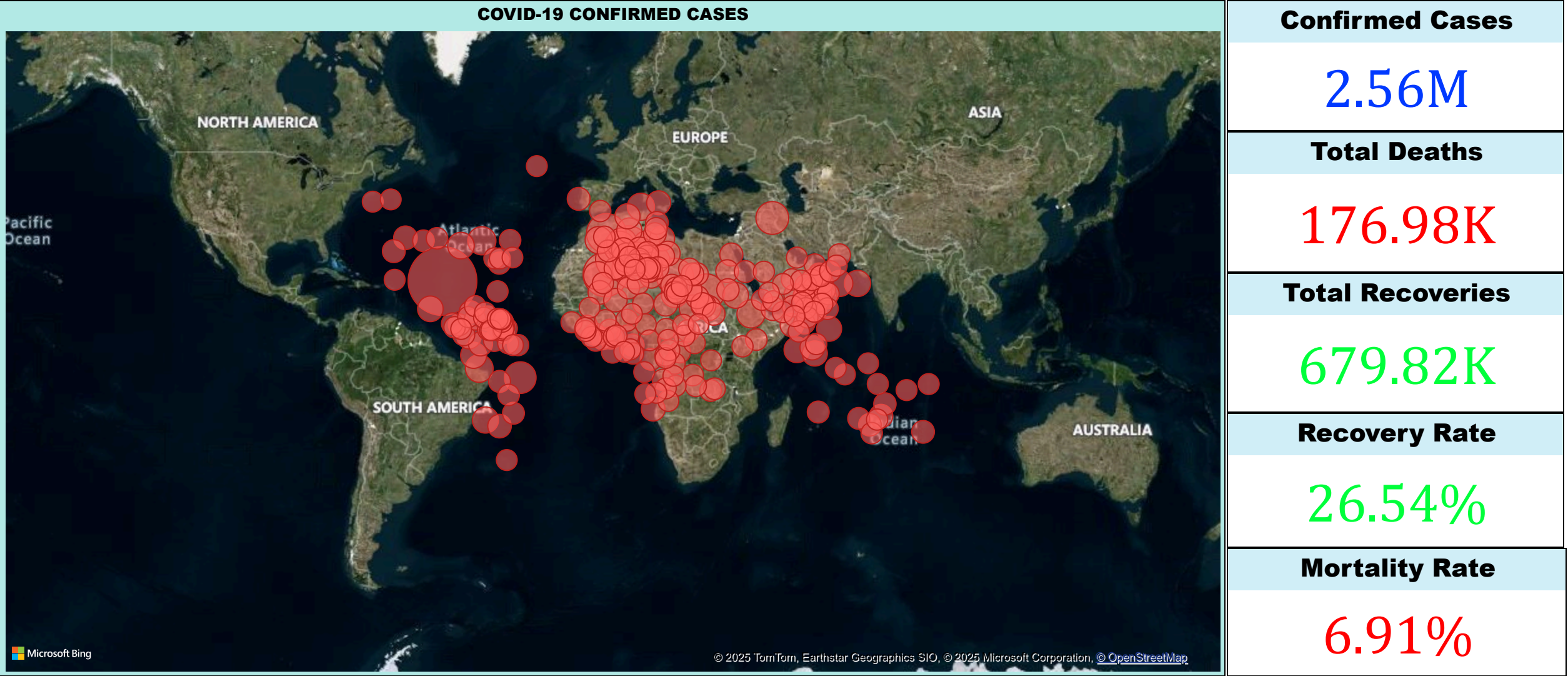


Average Confirmed Cases per Day28.14K

Average Recoveries per Day7.47K

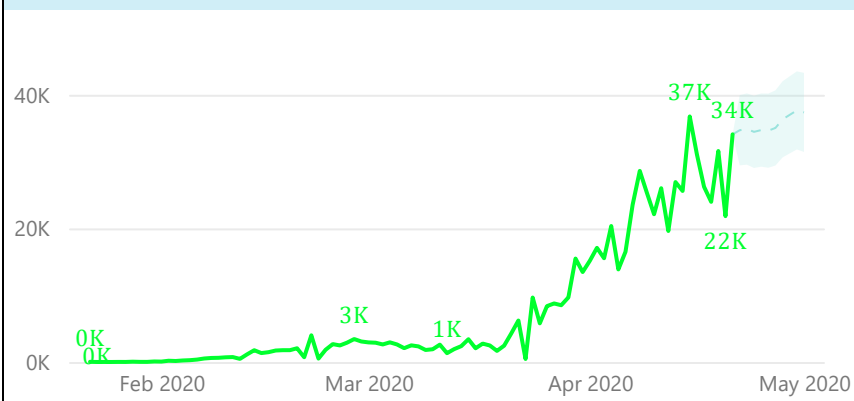
Average Deaths per day1.94K

1.GLOBAL SUMMARY AND MAP



2.TRENDS AND FORECASTING

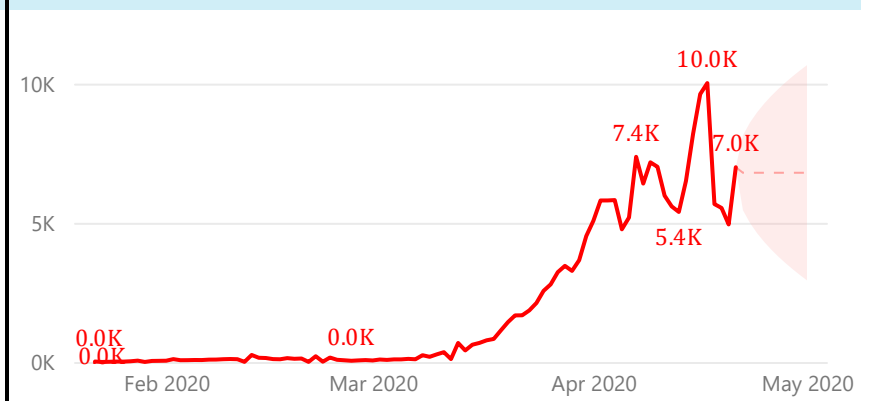
Recovered Cases by Date and Forec...



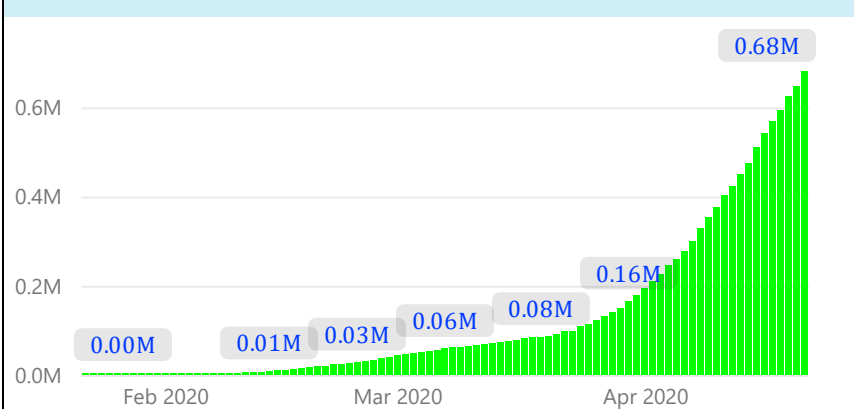
Confirmed Cases by Date and Forec...



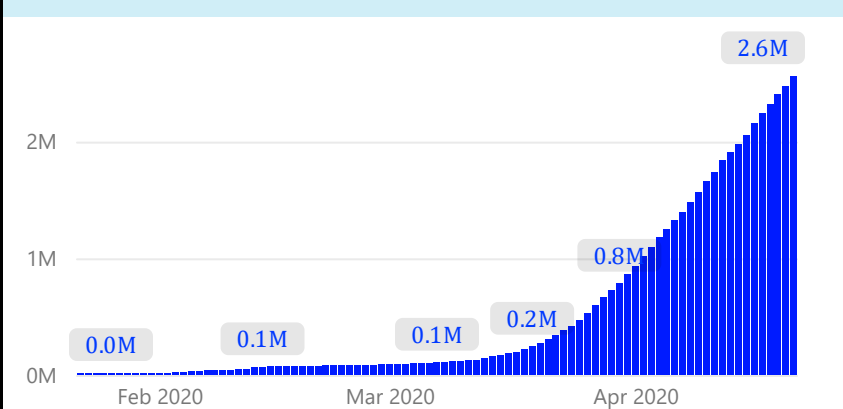
Deaths by Date and Forecast



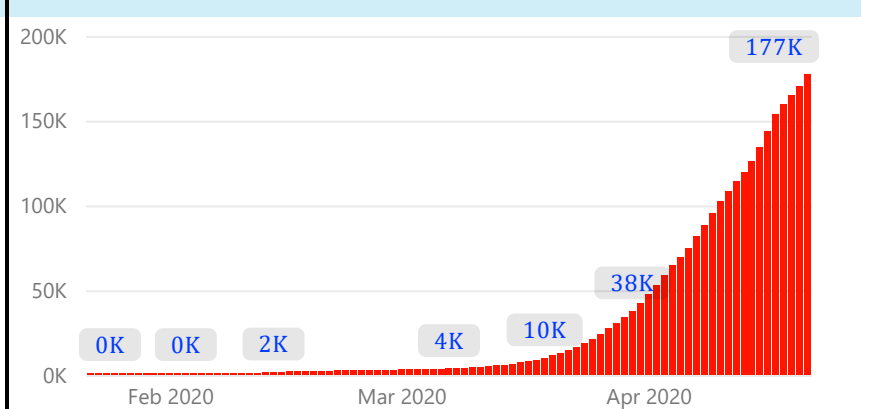
Cumulative Recovered Cases



Cumulative Confirmed Cases



Cumulative Deaths



Country/Region Breakdown

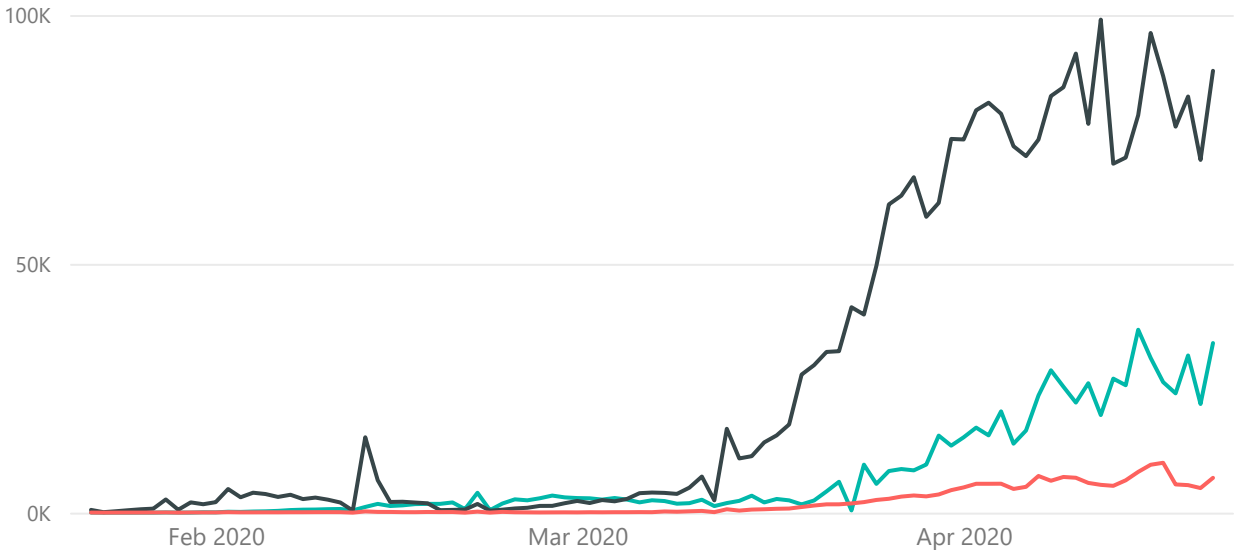
Country/Region	Confirmed Daily	Deaths Daily	Recovered Daily	CFR	RR	Average Confirmed Daily	Average Recoveries Daily	Average Deaths Daily
China	83853.0	4636	77799	5.53%	92.78%	921.46	854.93	50.95
Diamond Princess	712.0	13	644	1.83%	90.45%	7.82	7.08	0.14
Cambodia	122.0	0	110	0.00%	90.16%	1.34	1.21	0.00
Saint Lucia	15.0	0	13	0.00%	86.67%	0.16	0.14	0.00
Mauritania	7.0	1	6	14.29%	85.71%	0.08	0.07	0.01
Brunei	138.0	1	116	0.72%	84.06%	1.52	1.27	0.01
Vietnam	268.0	0	216	0.00%	80.60%	2.95	2.37	0.00
Burundi	5.0	1	4	20.00%	80.00%	0.05	0.04	0.01
Iceland	1778.0	10	1417	0.56%	79.70%	19.54	15.57	0.11
Korea, South	10683.0	237	8213	2.22%	76.88%	117.40	90.25	2.60
Thailand	2811.0	48	2108	1.71%	74.99%	30.89	23.16	0.53
Mauritius	328.0	9	243	2.74%	74.09%	3.60	2.67	0.10
Austria	14873.0	491	10971	3.30%	73.76%	163.44	120.56	5.40
Iran	84802.0	5297	60965	6.25%	71.89%	931.89	669.95	58.21
Central African Republic	14.0	0	10	0.00%	71.43%	0.15	0.11	0.00
Total	2561043.0	176983	679819	6.91%	26.54%	28,143.33	7,470.54	1,944.87

3

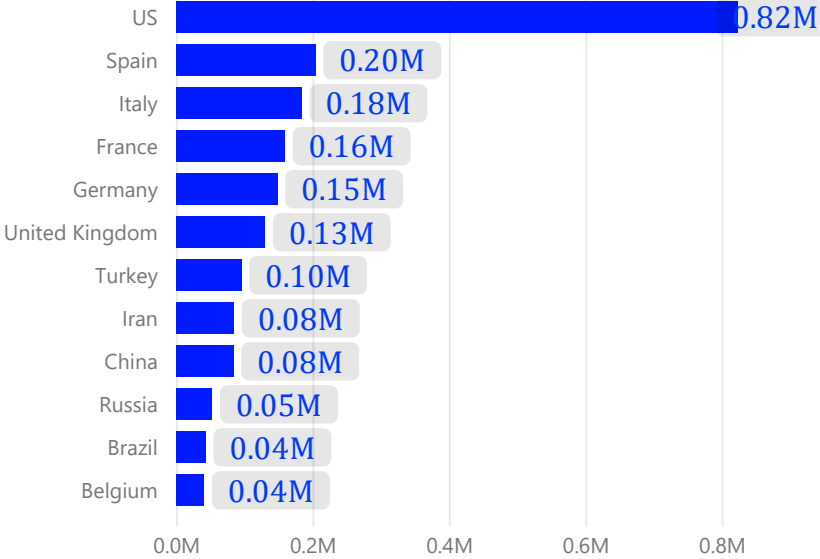
COUNTRY /
REGION
ANALYTICS

Recovered Daily, Confirmed Daily and Deaths Daily by Date

Recovered Daily Confirmed Daily Deaths Daily



Cumulative Confirmed Cases



Average Deaths per day

1.94K

Average Recoveries per Day

7.47K

Average Confirmed Cases per Day

28.14K