


Credit Card Transaction Report



Week_Start_Date

All

Total Revenue

56.5M

Total Interest

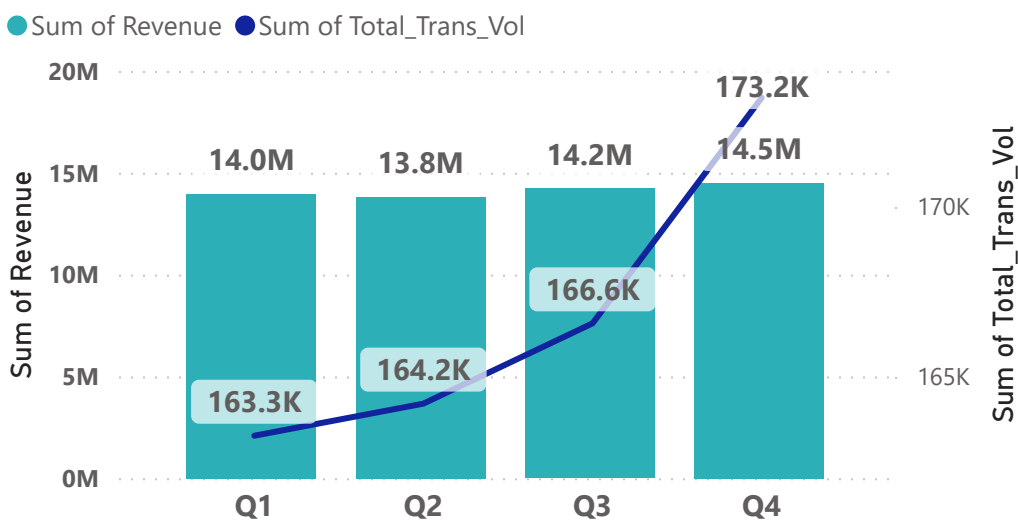
8.0M

Transaction Amt.

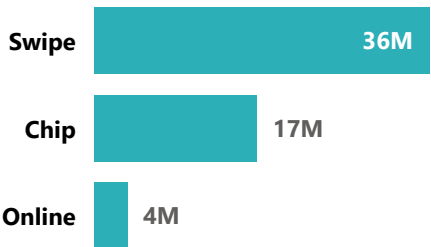
45.5M

Card_Category	Revenue	Total_Trans_Amt	Interest_Earned
Blue	4,71,88,611.62	3,78,40,749.00	66,14,172.62
Gold	25,33,682.16	20,91,362.00	3,84,755.16
Platinum	11,35,608.05	9,53,314.00	1,61,629.05
Silver	56,59,108.98	46,47,596.00	8,21,922.98
Total	5,65,17,010.81	4,55,33,021.00	79,82,479.81

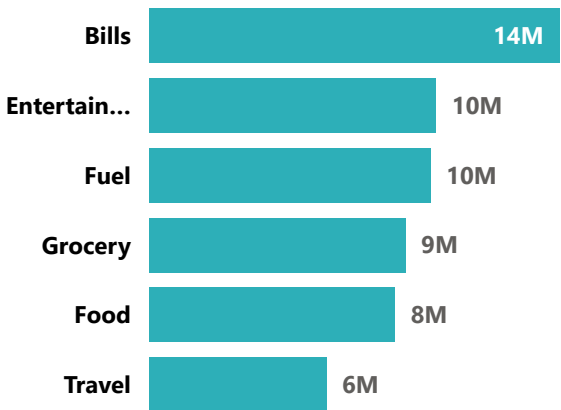
QTR Revenue and Total Trans. Count



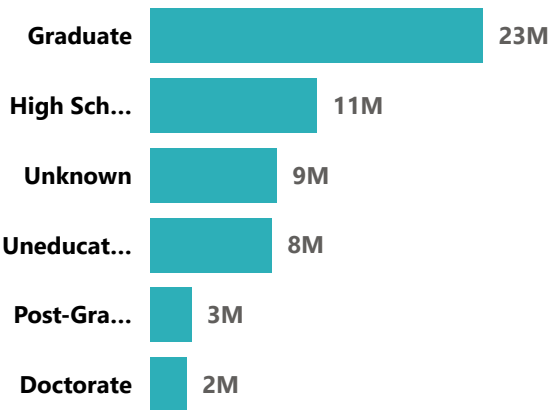
Revenue by Use Chip



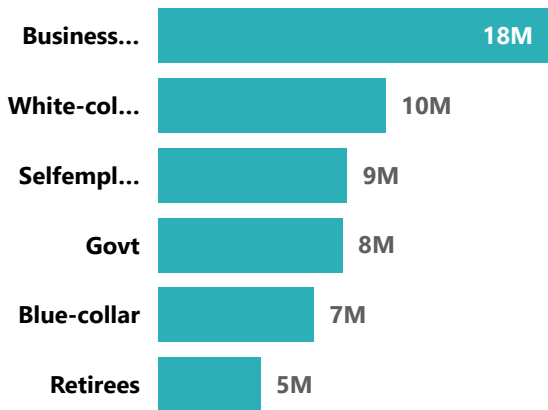
Revenue by Expense Type



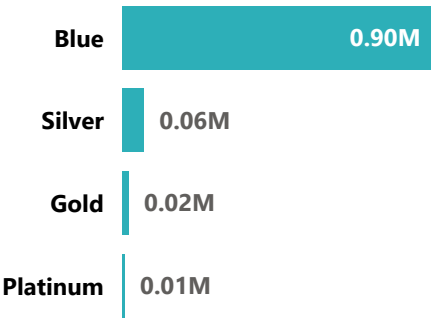
Revenue by Education



Revenue by Customer Job



Customer Acq. Cost



Credit Card Customer Report

Total Revenue

56.5M

Total Interest

8.0M

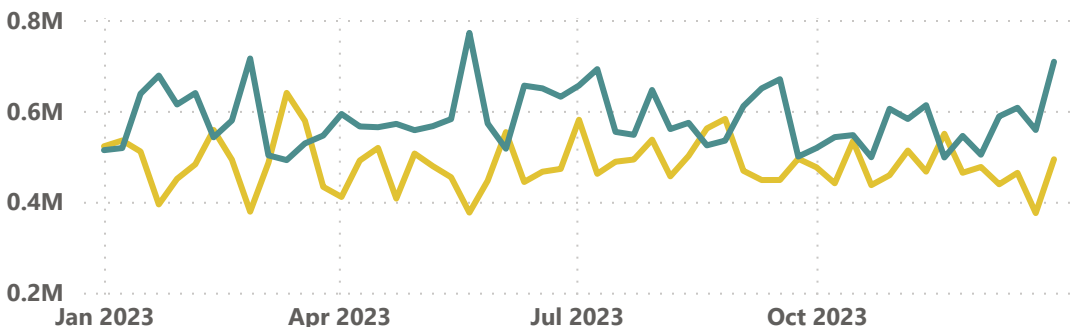
Income

588M


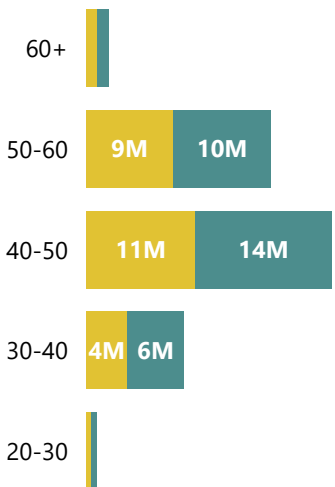
CSS

3.19

Revenue by Week



Revenue by Age Group



Week Dates Filter

All

Swipe

Online

Chip

Gold

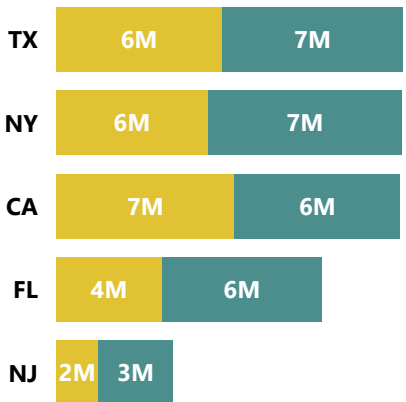
Silver

Blue

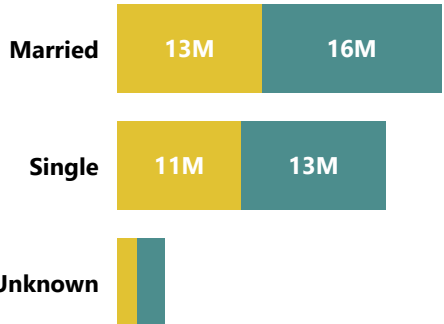
Platin...

Customer_Job	Revenue	Sum of Income	Interest_Earned
Blue-collar	70,40,606.42	7,35,16,911.00	9,67,751.42
Businessman	1,76,97,472.01	19,03,50,431.00	25,84,604.01
Govt	83,35,533.84	9,08,34,727.00	11,82,230.84
Total	5,65,17,010.81	58,75,99,783.00	79,82,479.81

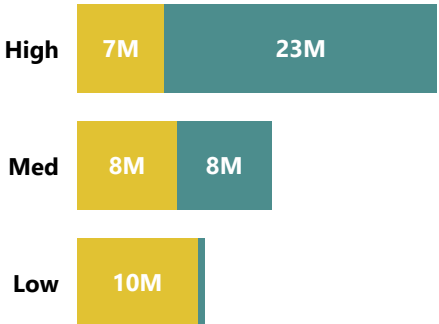
Top 5 States



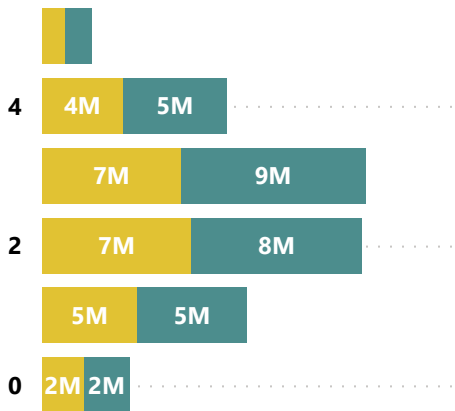
Revenue by Marital Status



Revenue by Income group



Revenue by Dependent



Revenue by Personal Loan

