

Credit Card Transaction Report

Revenue

57M

Amount

46M

Count

667K

Interest

8M

F

M

Q4

Q3

Q2

Q1

Week_Start_Date

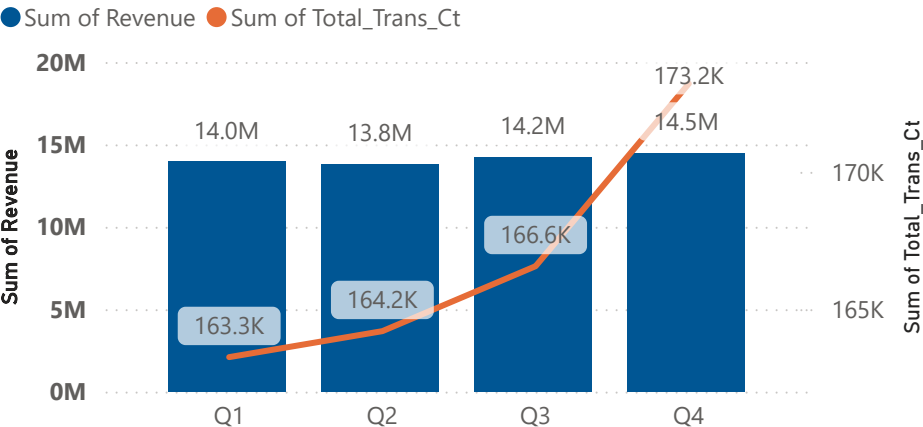
All

Low

Med

High

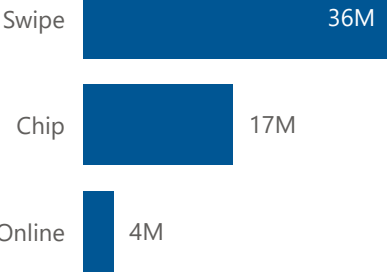
QTR Revenue and Sum of Total_Trans_Ct



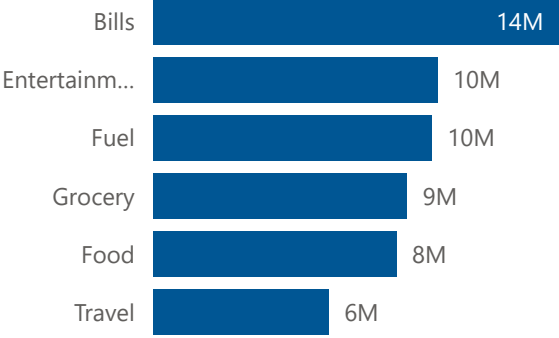
Card_Category Sum of Revenue Sum of Total_Trans_Amt Sum of Interest_Earned

Platinum	1135608	953314	161629
Gold	2533682	2091362	384755
Silver	5659109	4647596	821923
Blue	47188612	37840749	6614173
Total	56517011	45533021	7982480

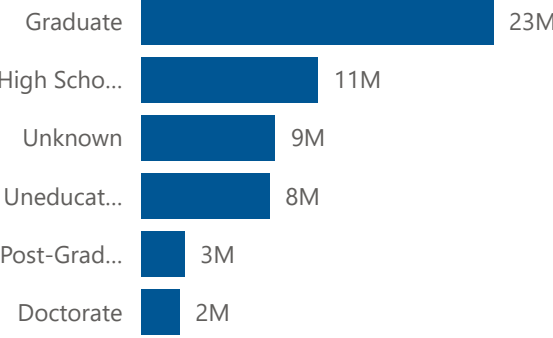
Sum of Revenue by Use_Chip



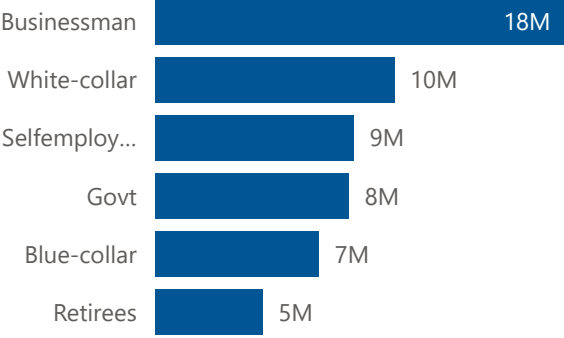
Sum of Revenue by Exp_Type



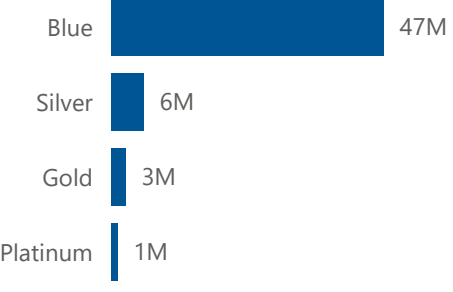
Sum of Revenue by Education_Level



Sum of Revenue by Customer_Job



Sum of Revenue by Card_Category





Credit Card Customer Report

Revenue

57M

Transaction Amt

46M

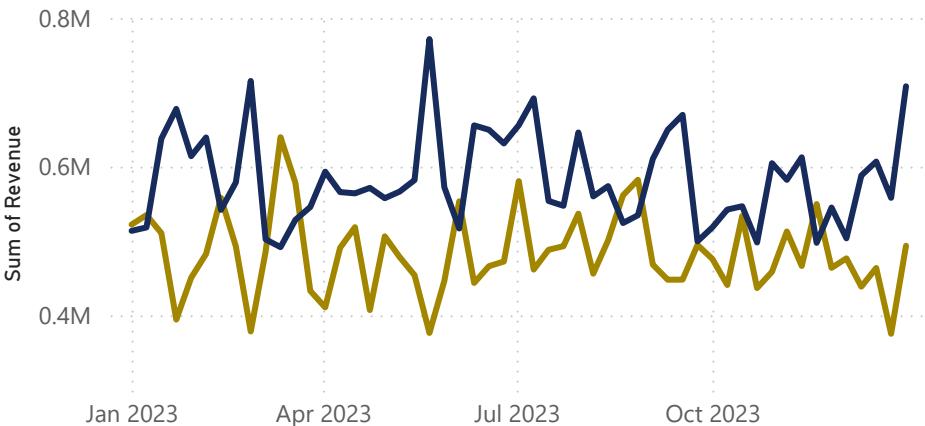
Income

588M

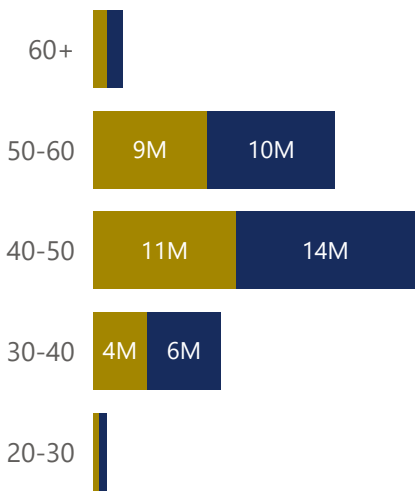
Customer SS

3.19

Revenue by Week



Revenue by Age Group



M
31M
F
26M

Q4

Q3

Q2

Q1

Week_Start_Date

All

Gold

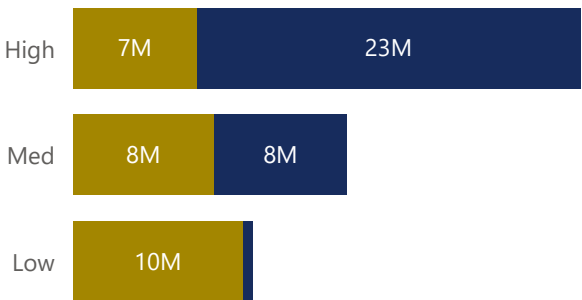
Silver

Blue

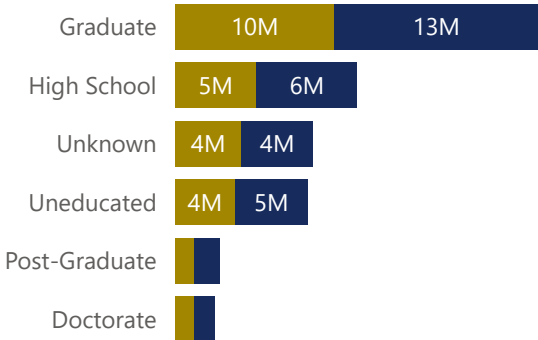
Platinum

Customer_Job	Sum of Revenue	Sum of Interest_Earned	Sum of Income
Blue-collar	7040606	967751	73516911
Businessman	17697472	2584604	190350431
Govt	8335534	1182231	90834727
Retirees	4617448	641692	49619308
Selfemployeed	8542826	1141510	77659931
White-collar	10283124	1464691	105618475
Total	56517011	7982480	587599783

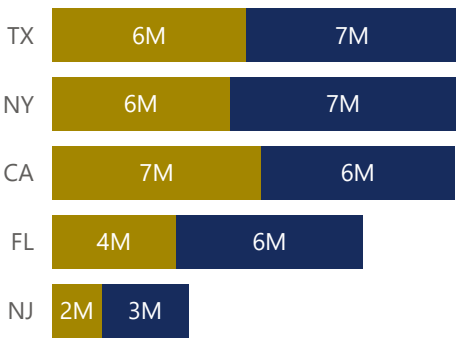
Revenue by Income Group



Education Level



Top 5 States



Revenue by Marital Status

