

13M

Revenue

10K

Sales Quantity

year

2017

2018

2019

2020

June 1

July 1

August 1

September 1

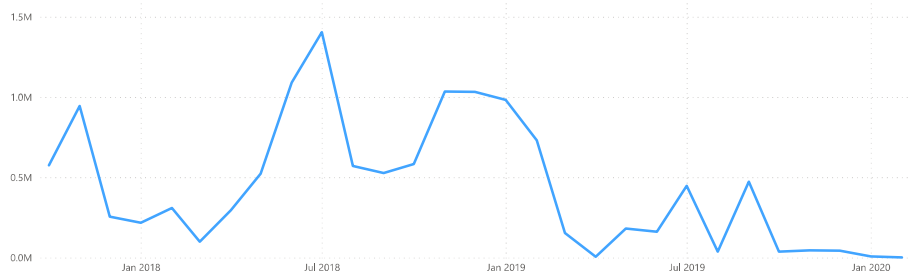
October 1

November 1

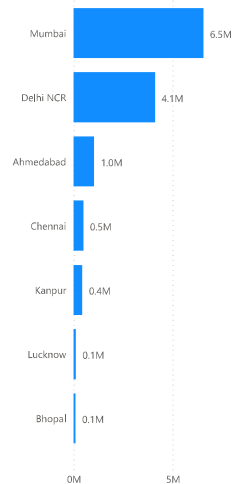
December 1

>

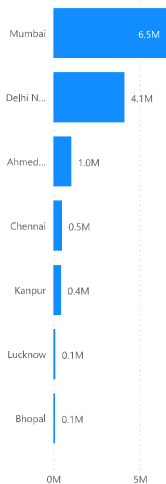
## Revenue Trend



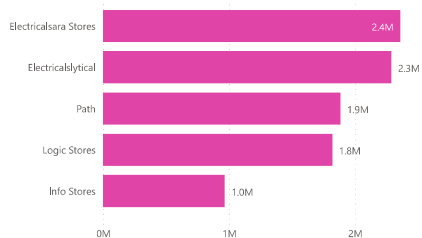
## Revenue by markets



## Sales by Market



## Top 5 Customer



## Top 5 Product

