

blinkit

India's Last Minute App

FILTER PANEL

Outlet Location

All

Outlet Size

All

Item Type

All



Clear all



\$1.20M
TOTAL SALES



\$141
AVG SALES



8523
NO OF ITEMS



3.92
AVG RATING



Total Sales

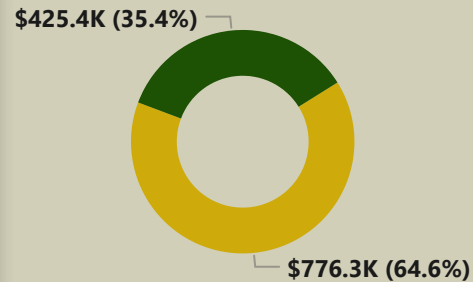
Avg Sales

No fo Items

Avg Rating


FAT CONTENT

Low Fat Regular

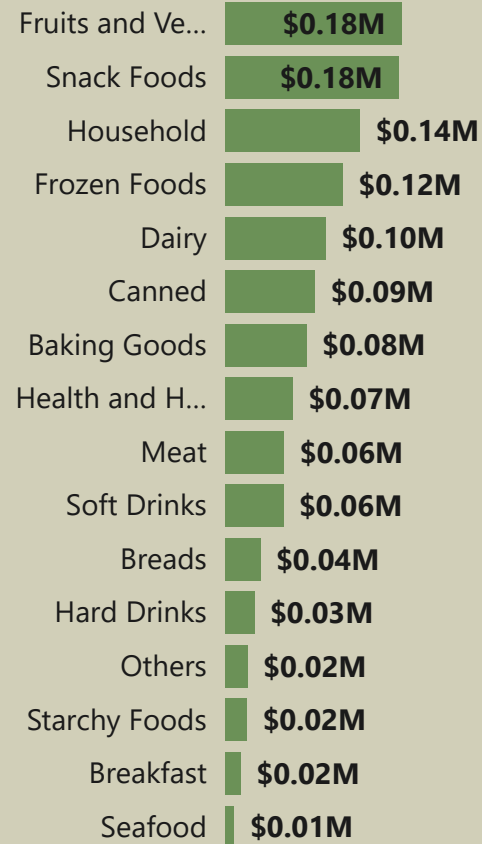


FAT CONTENT by OUTLET

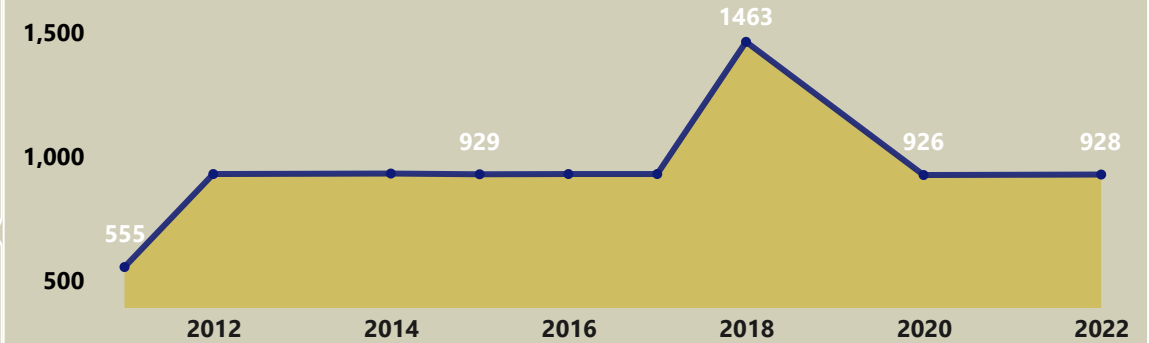
Low Fat Regular



ITEM TYPE

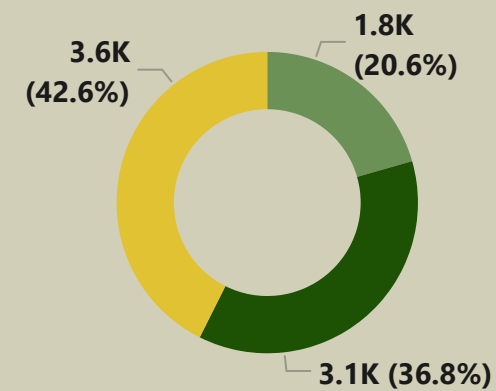


OUTLET ESTABLISHMENT

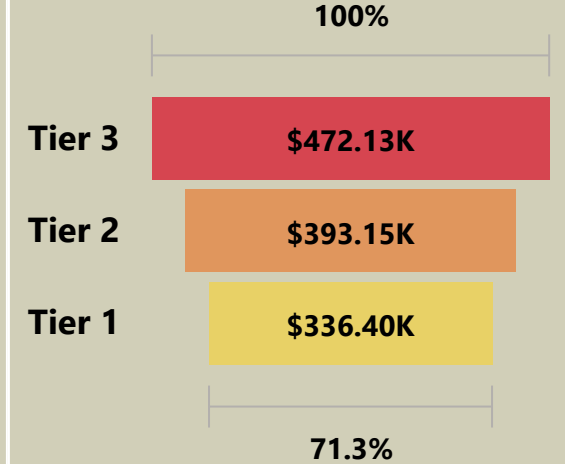


OUTLET SIZE

High Small Medium



OUTLET LOCATION



OUTLET TYPE

Outlet Type	Total Sales	No fo Items	Avg Sales	Avg Rating	Item Visibility
Grocery Store	\$1,51,939	1083	\$140	4	0.10
Supermarket Type2	\$1,31,478	928	\$142	4	0.06
Supermarket Type1	\$7,87,550	5577	\$141	4	0.06
Supermarket Type3	\$1,30,715	935	\$140	4	0.06