

Filter by city

All

Filter by room class

All

Revenue

2bn

↓ -0.82

RevPar

7.35K

↓ -0.82

DSRN

3K

↓ -0.82

Occupancy %

57.87%

↓ -0.82

ADR

12.70K

↓ -0.82

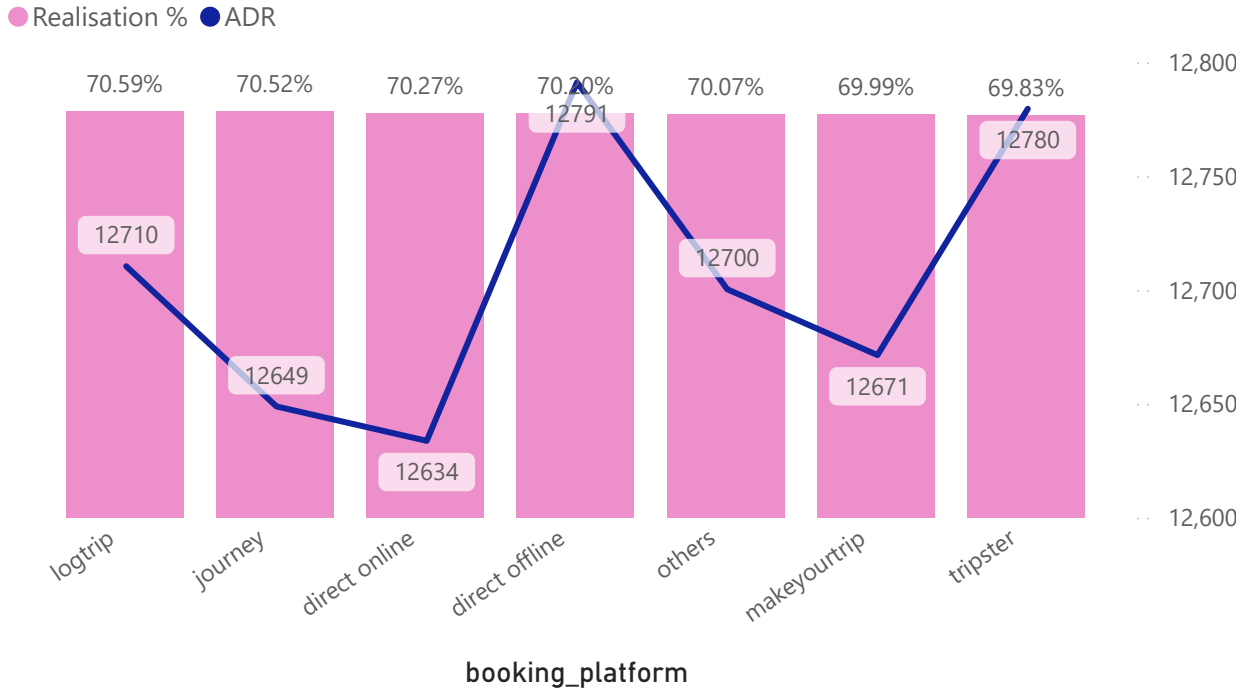
Realisation %

70.15%

↓ -0.82

day type	RevPAR	Occupancy %	ADR	Realisation %
Weekend	7,971.63	62.64%	12,725.49	70.59%
Weekday	7,101.15	55.99%	12,683.18	69.95%
Total	7,347.15	57.87%	12,696.12	70.15%

Realisation % and ADR by booking_platform



May 2022

June 2022

July 2022

W 19

W 20

W 21

W 22

W 23

W 24

W 25

W 26

W 27

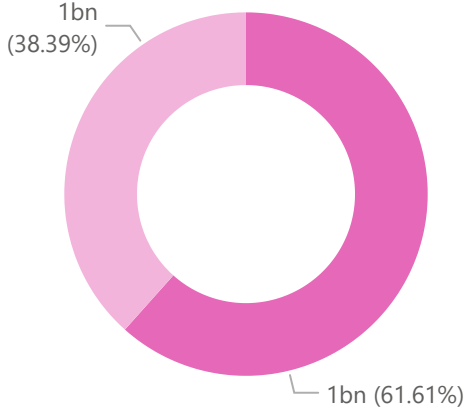
W 28

W 29

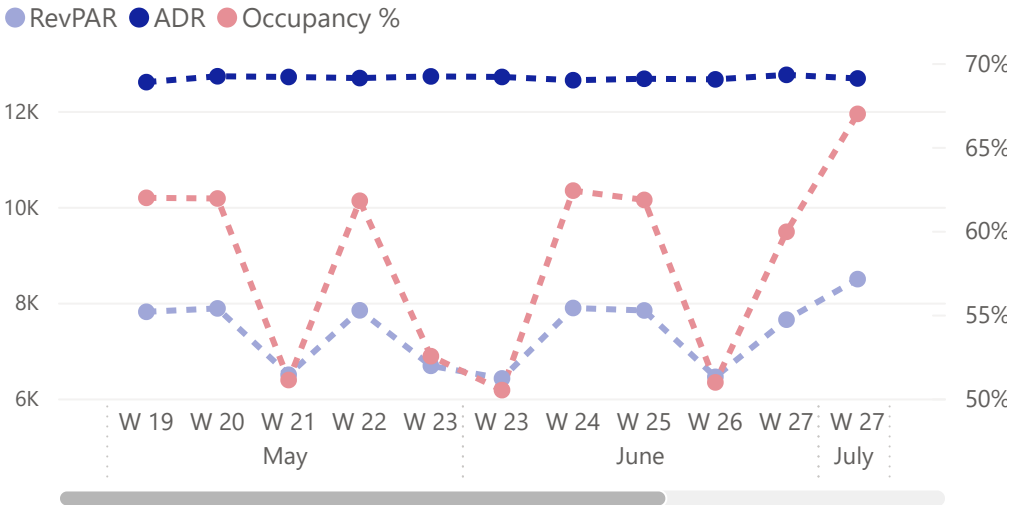
W 30

W 31

%Revenue by category



Trend By Key Metrics



Property Key Metrics

property_id	property_name	city	Revenue	RevPAR	Occupancy %	ADR	DSRN	DBRN	DURN	Realisation %	Average Rating	Can
16559	Atliq Exotica	Mumbai	117M	10,629	65.85%	16,141	121	80	56	70.39%	4.32	
17563	Atliq Palace	Mumbai	100M	10,592	66.13%	16,016	104	69	49	70.67%	4.29	
17559	Atliq Exotica	Mumbai	93M	10,107	66.09%	15,293	101	67	47	70.81%	4.32	
16563	Atliq Palace	Delhi	88M	8,269	66.25%	12,480	117	78	54	70.02%	4.27	
17560	Atliq City	Mumbai	87M	7,763	53.07%	14,629	123	65	45	69.51%	3.04	
19562	Atliq Bay	Bangalore	81M	9,312	65.66%	14,183	96	63	44	70.47%	4.28	
19560	Atliq City	Bangalore	81M	8,965	65.53%	13,680	99	65	45	69.00%	4.28	
17558	Atliq Grands	Mumbai	74M	7,953	53.60%	14,839	102	55	38	69.91%	3.05	
17561	Atliq Blu	Mumbai	73M	9,447	66.19%	14,271	85	56	39	70.14%	4.30	
19561	Atliq Blu	Bangalore	72M	6,774	53.25%	12,722	117	62	43	69.80%	3.08	
18562	Atliq Bay	Hyderabad	68M	6,216	65.81%	9,446	121	80	56	70.20%	4.31	
19563	Atliq Palace	Bangalore	68M	6,768	53.42%	12,670	110	59	41	69.50%	3.02	
17564	Atliq Seasons	Mumbai	65M	7,397	44.57%	16,597	97	43	31	70.59%	2.30	
18560	Atliq City	Hyderabad	60M	6,068	66.07%	9,185	109	72	51	70.91%	4.26	
19559	Atliq Exotica	Bangalore	59M	6,851	53.73%	12,751	95	51	36	70.76%	3.04	
16561	Atliq Blu	Delhi	57M	8,612	65.66%	13,115	73	48	33	69.85%	4.28	
16562	Atliq Bay	Delhi	56M	6,254	53.40%	11,712	98	52	36	69.34%	3.07	
18561	Atliq Blu	Hyderabad	55M	5,679	65.46%	8,676	107	70	49	70.36%	4.25	
16560	Atliq City	Delhi	54M	6,281	53.61%	11,714	95	51	36	71.20%	3.01	
19558	Atliq Grands	Bangalore	54M	5,527	44.33%	12,468	107	47	33	70.06%	2.37	
17562	Atliq Bay	Mumbai	51M	6,803	44.86%	15,167	83	37	26	69.60%	2.37	
18559	Atliq Exotica	Hyderabad	47M	4,061	44.57%	9,111	128	57	40	70.57%	2.33	
18558	Atliq Grands	Hyderabad	46M	5,514	53.38%	10,331	91	49	34	69.73%	3.06	
18563	Atliq Palace	Hyderabad	44M	5,014	52.89%	9,480	97	51	36	69.57%	3.07	
16558	Atliq Grands	Delhi	36M	7,525	65.81%	11,436	52	34	24	70.01%	4.25	
Total			1688M	7,337	57.79%	12,696	2,528	1,461	1,025	70.14%	3.62	

Revenue by week no and category

category ● Business ● Luxury

