

Credit Card Transaction Report

Revenue

56.5M

Total Interest

8.0M

Transaction
Amount

45.5M

Transaction
Count

667.2K

Q4

Q2

Q3

Q1

Week_Number

All

Gold

Silver

Blue

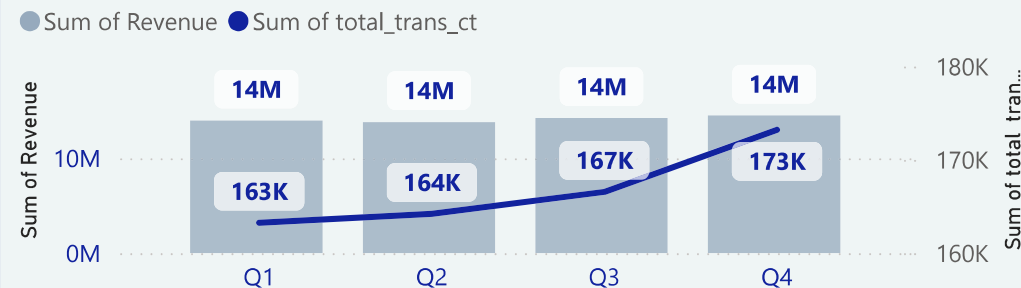
Platinum

F

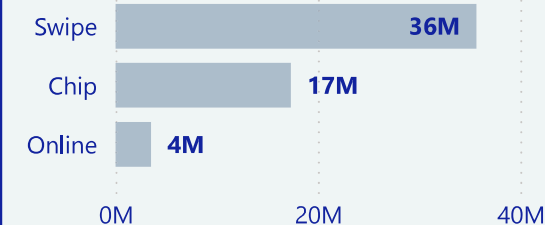
M

card_category	Revenue	Total_trans	Interest_earned
Blue	47188612	37840749	6614173
Silver	5659109	4647596	821923
Gold	2533682	2091362	384755
Platinum	1135608	953314	161629
Total	56517011	45533021	7982480

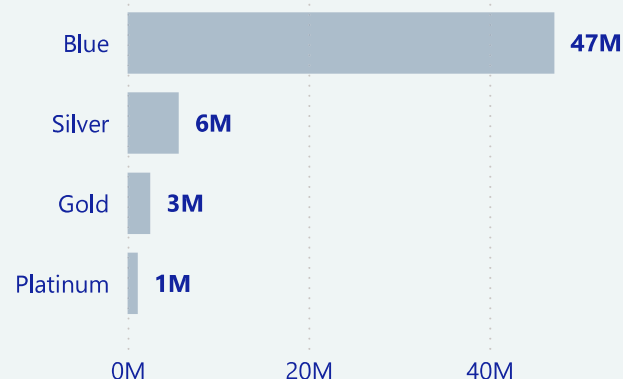
Qtr Revenue & Total trans. count



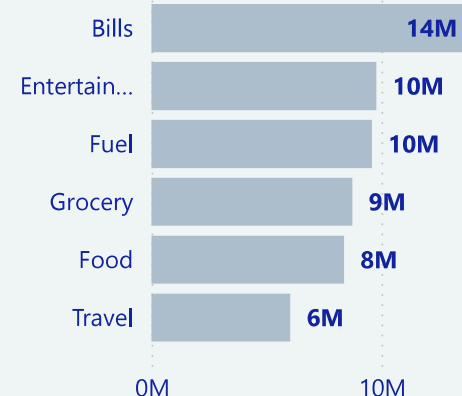
Revenue by Card Use



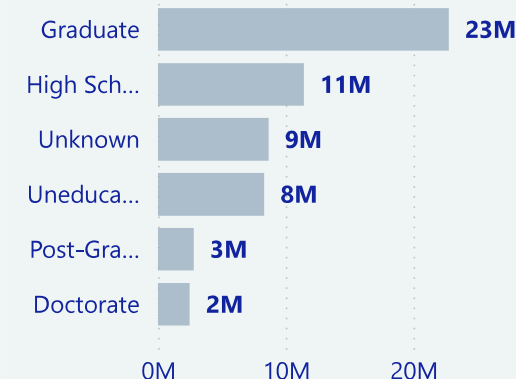
Revenue by Card Type



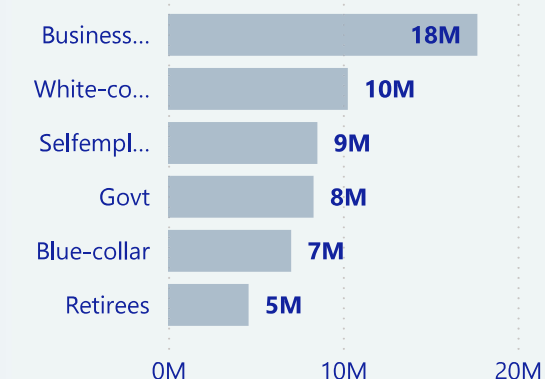
Revenue by exp_type



Revenue by Education



Revenue by Job_Type



Credit Card Customer Report

Revenue

56.5M

Total Interest

8.0M

Average
Income

57.1K

Transaction
Count

3.2

Q4

Q2

Q3

Q1

Week_Number

All

Gold

Silver

Blue

Platinum

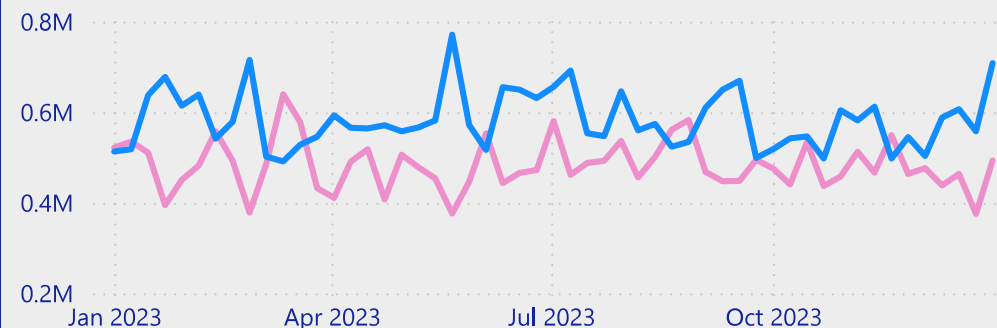
M

31M

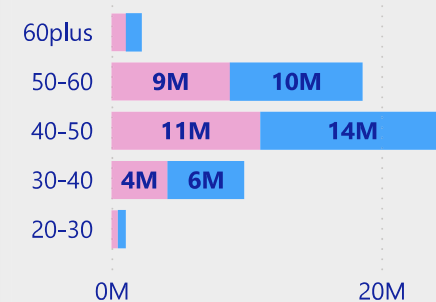
F

26M

Revenue by Week

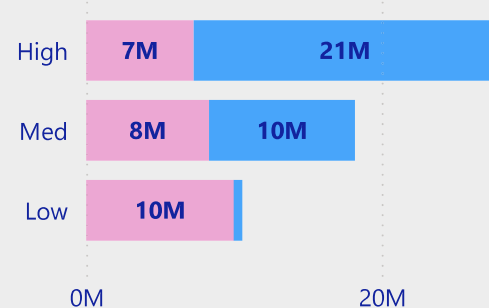


Revenue by Age Group

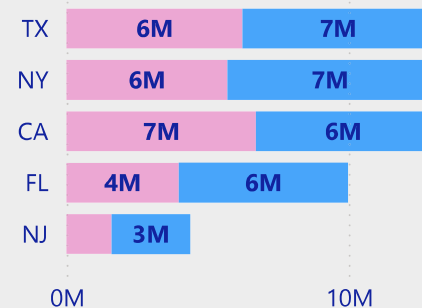


customer_job	Revenue	Interest_earned	Average of income
Blue-collar	7040606	967751	45776.41
Businessman	17697472	2584604	98372.32
Govt	8335534	1182231	58452.21
Retirees	4617448	641692	49323.37
Selfemployeed	8542826	1141510	29550.96
White-collar	10283124	1464691	67530.99

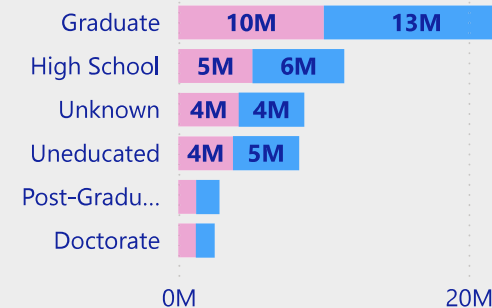
Revenue by Income



Top 5 States



Revenue by Education



Revenue by Marital Status

