

Expenses_2

Transportation:This density map portrays ..

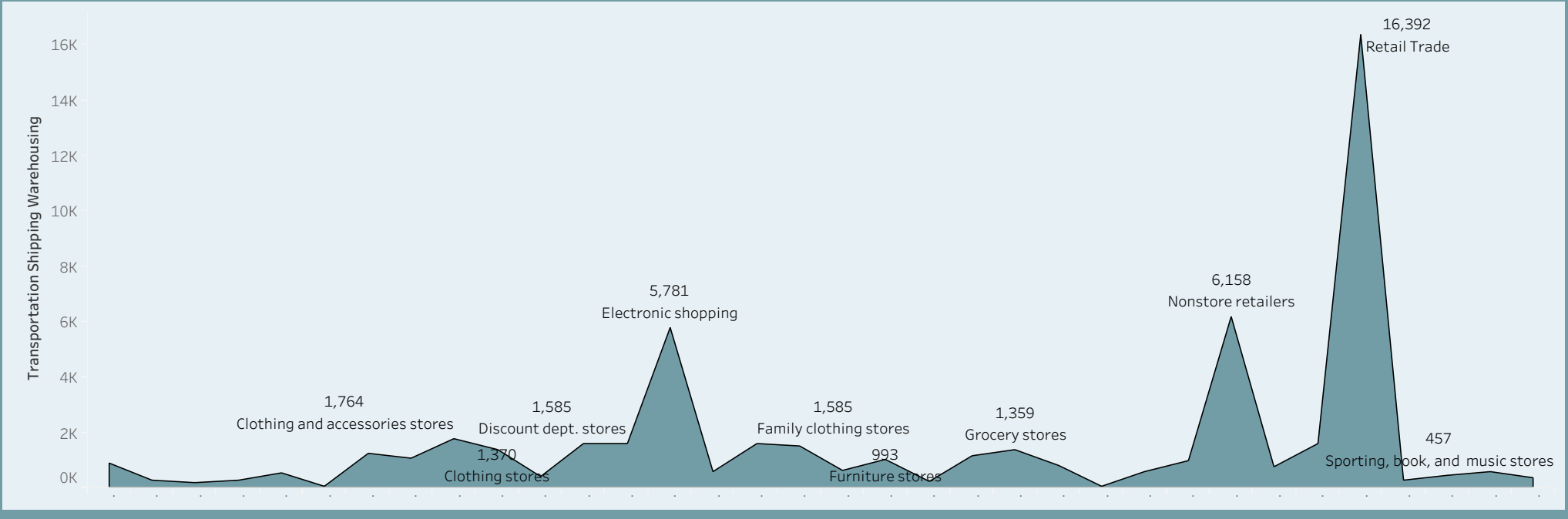
Taxes & Licenses: This pie chart illustrates t..

Employee Costs: This split bar chart provid..

Fuel: This pie chart illustrates the expen..

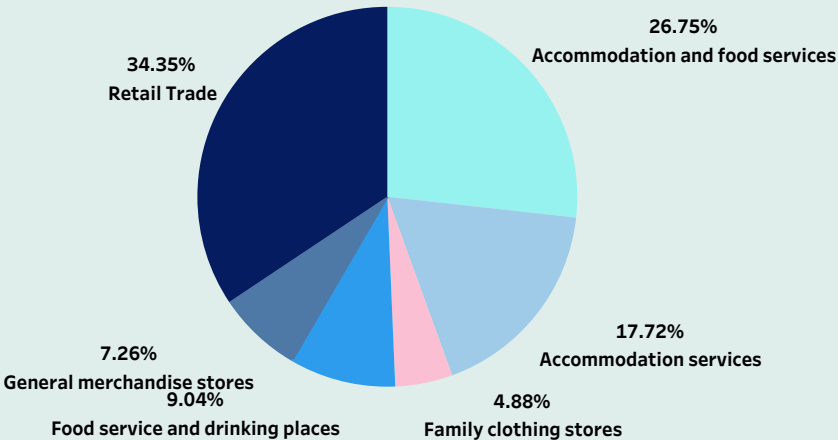
Expenses Yoy: This line chart presents the ex..

Maintenance: This line chart illustrates the i..



Expenses_2

Transportation:This density map portrays ..	Taxes & Licenses: This pie chart illustrates t..	Employee Costs: This split bar chart provid..	Fuel: This pie chart illustrates the expen..	Expenses Yoy: This line chart presents the ex..	Maintenance: This line chart illustrates the i..
---	--	---	--	---	--



Expenses_2

Transportation:This density map portrays ..

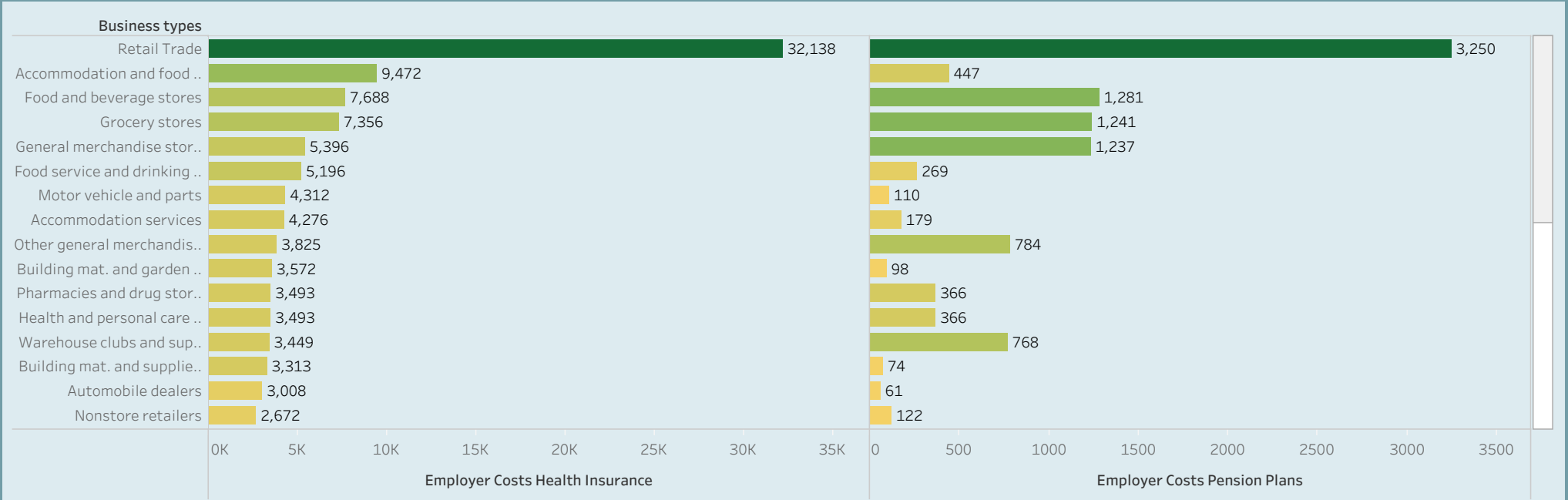
Taxes & Licenses: This pie chart illustrates t..

Employee Costs: This split bar chart provid..

Fuel: This pie chart illustrates the expen..

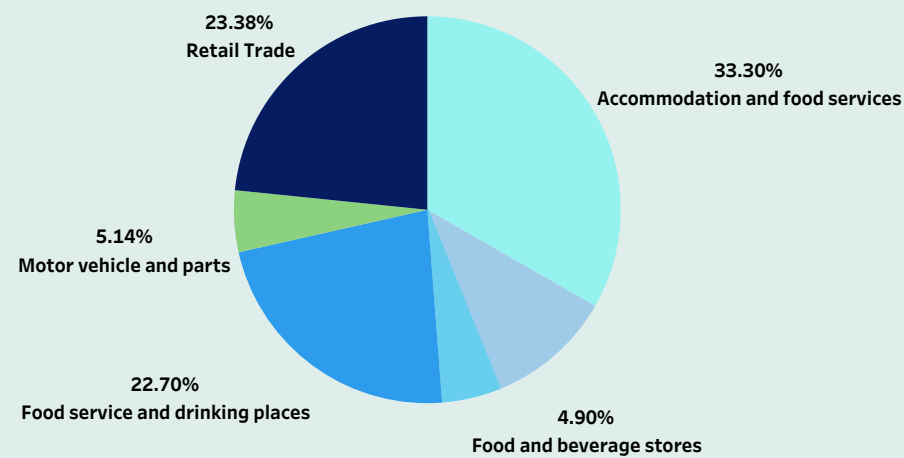
Expenses Yoy: This line chart presents the ex..

Maintenance: This line chart illustrates the i..



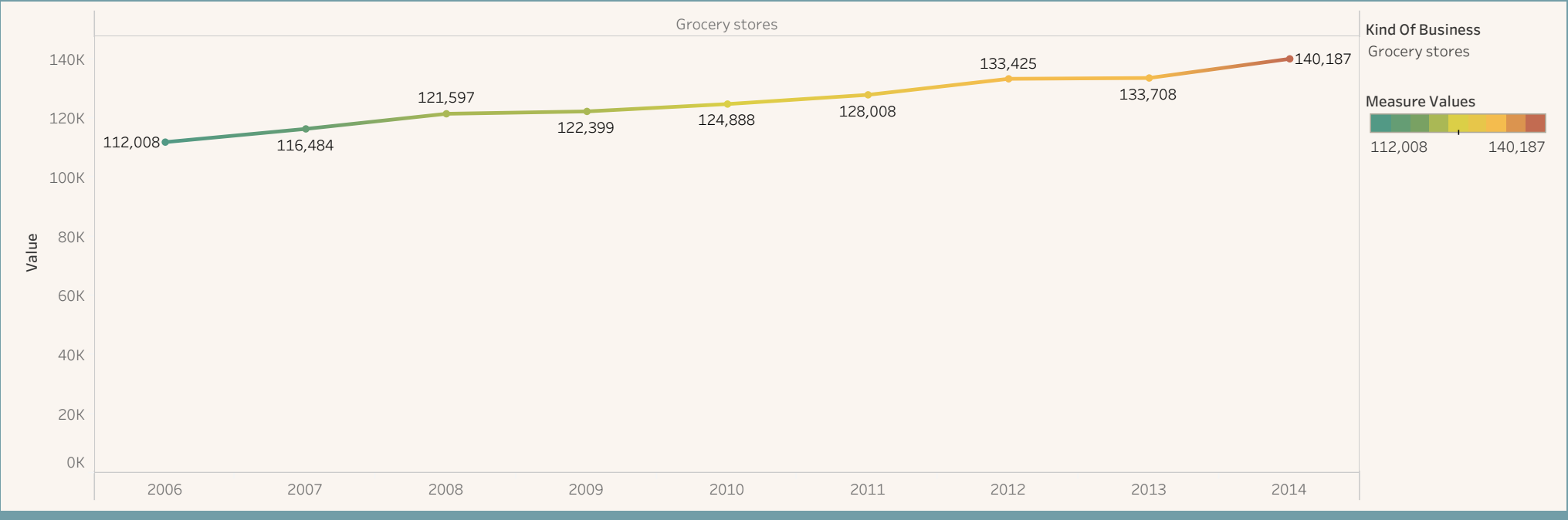
Expenses_2

Transportation:This density map portrays ..	Taxes & Licenses: This pie chart illustrates t..	Employee Costs: This split bar chart provid..	Fuel: This pie chart illustrates the expen..	Expenses Yoy: This line chart presents the ex..	Maintenance: This line chart illustrates the i..
---	--	---	--	---	--



Expenses_2

- Transportation:This density map portrays ..
- Taxes & Licenses: This pie chart illustrates t..
- Employee Costs: This split bar chart provid..
- Fuel: This pie chart illustrates the expen..
- Expenses Yoy: This line chart presents the ex..
- Maintenance: This line chart illustrates the i..



Expenses_2

Transportation: This density map portrays ..

Taxes & Licenses: This pie chart illustrates t..

Employee Costs: This split bar chart provid..

Fuel: This pie chart illustrates the expen..

Expenses Yoy: This line chart presents the ex..

Maintenance: This line chart illustrates the i..

