

Credit Card Transaction Analysis

Revenue
57M

Total Interest
8M

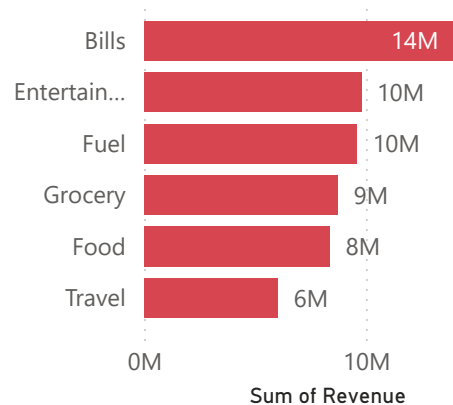
Amount
46M

Count
667K

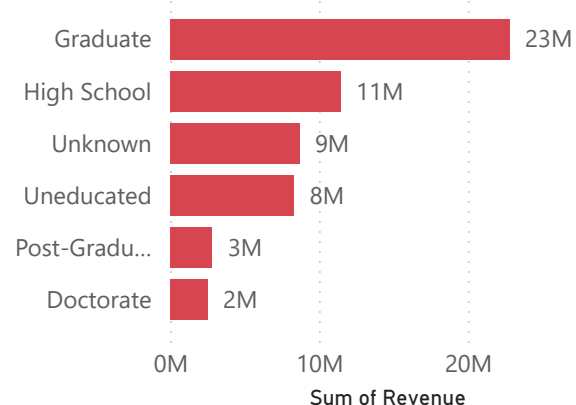
Card_Category	Sum of Revenue	Sum of Total_Trans_Amt	Sum of Interest_Earned
Diamond	4,71,88,611.62	37840749	66,14,172.62
Silver	56,59,108.98	4647596	8,21,922.98
Gold	25,33,682.16	2091362	3,84,755.16
Platinum	11,35,608.05	953314	1,61,629.05
Total	5,65,17,010.81	45533021	79,82,479.81



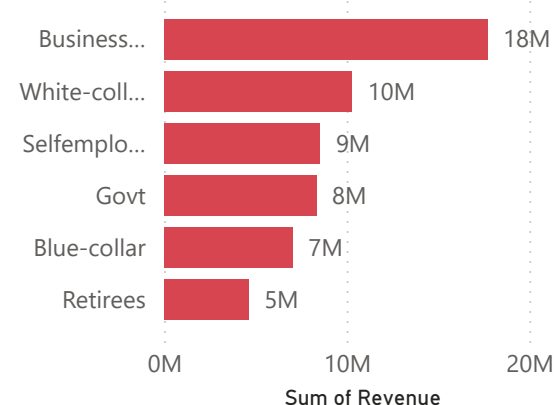
Revenue by Expenditure Type



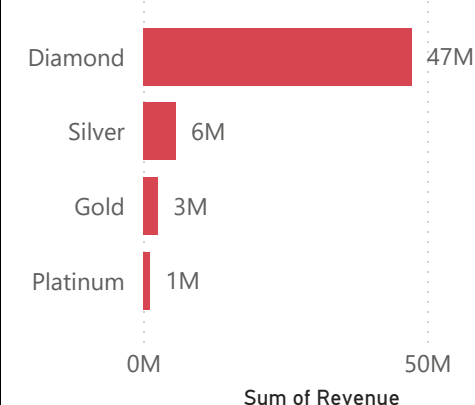
Revenue by Education level



Revenue by Customer Job



Revenue by Card category

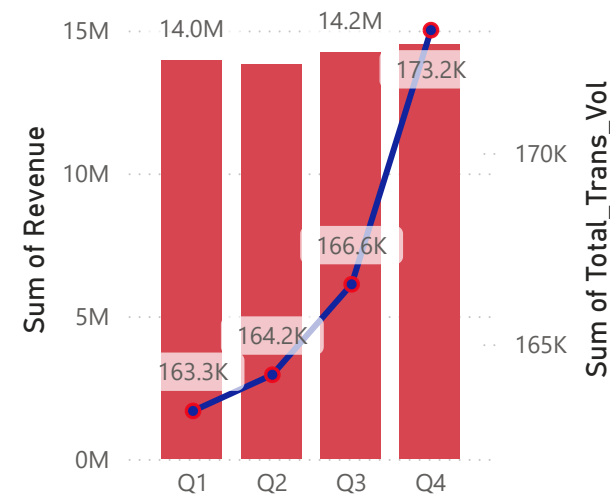


Week_Start_Date

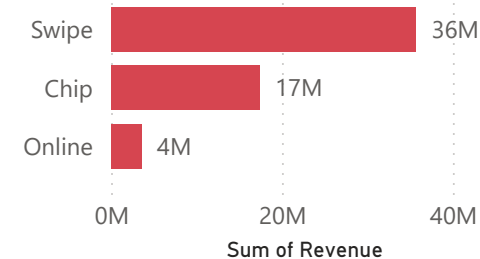
All

Qtr Revenue and Total Trans Count

Sum of Revenue Sum of Total_Trans_Vol



Revenue by Use Chip



Credit Card Customer Analysis

Revenue
57M

Total Interest
8M

Amount
46M

Count
667K

Week_Start_Date

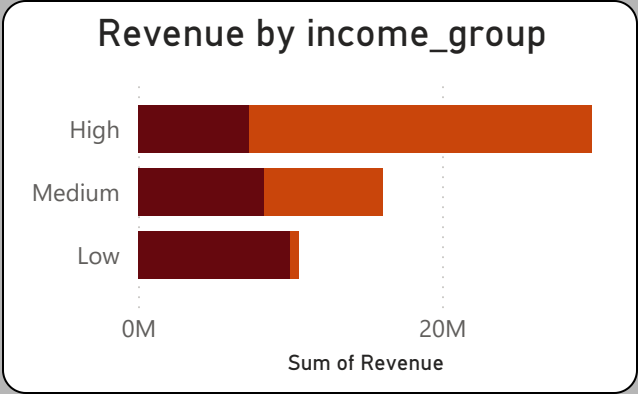
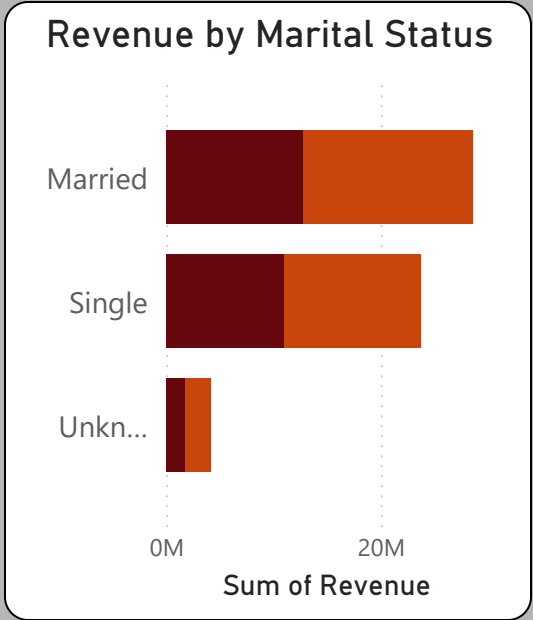
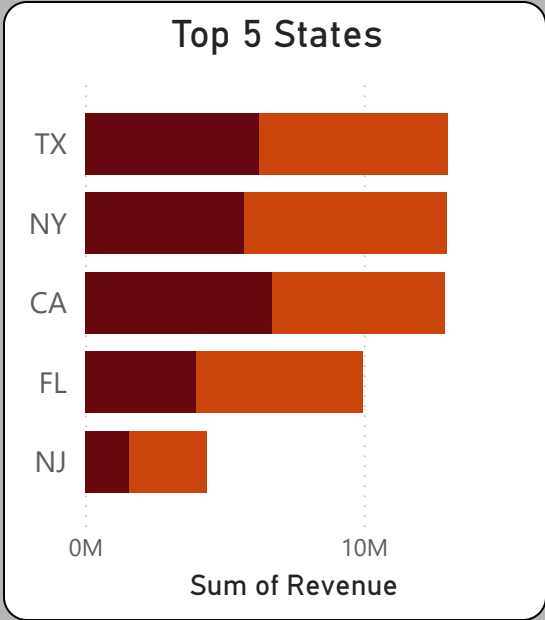
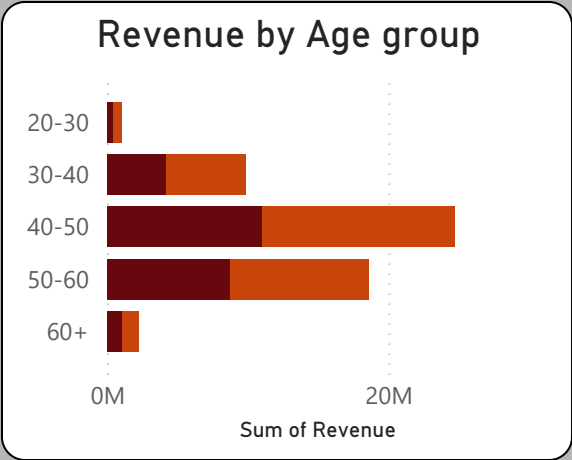
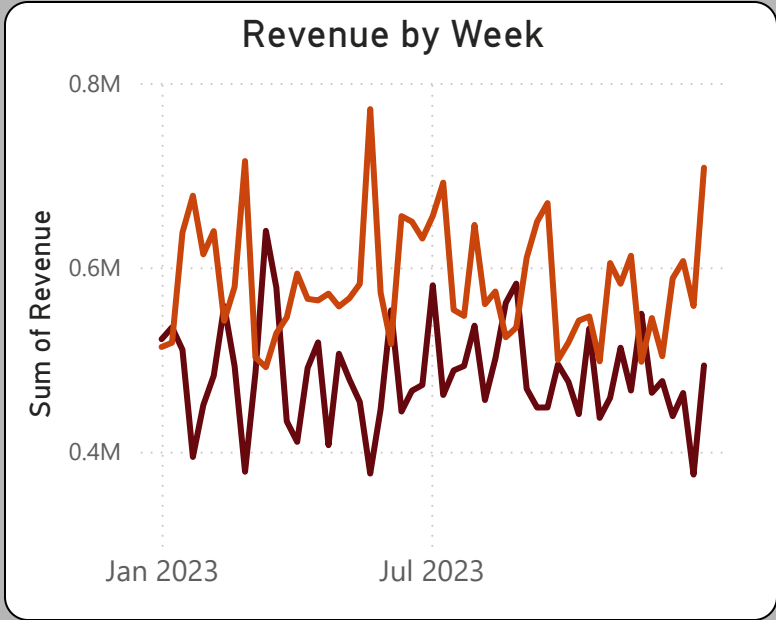
All

Gold Silver Diamond Platinum

F M

743M 743M

Swipe Online Chip



Card_Category	Sum of Revenue	Sum of Interest_Earned	Sum of Income
Diamond	4,71,88,611.62	66,14,172.62	488925015
Gold	25,33,682.16	3,84,755.16	27335142
Platinum	11,35,608.05	1,61,629.05	12669620
Silver	56,59,108.98	8,21,922.98	58670006
Total	5,65,17,010.81	79,82,479.81	587599783

