

Finance dashboard

Apr-22

Search



income By Date

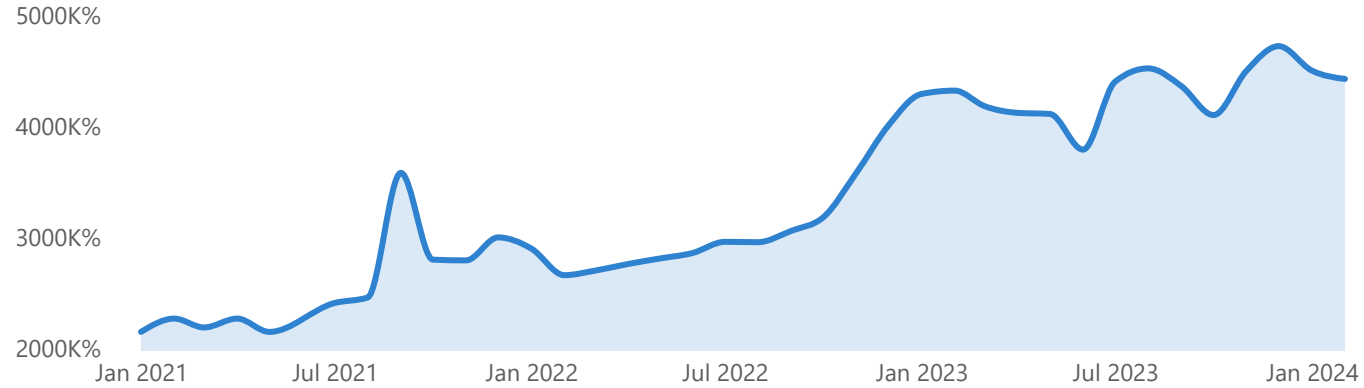
Select all

Expense

income

Saving

Target



Deselec...

2021

2022

2023

2024

157K

monthly_sales



2M

Savings



3M

Income



46%

Expense%



64%

savings%

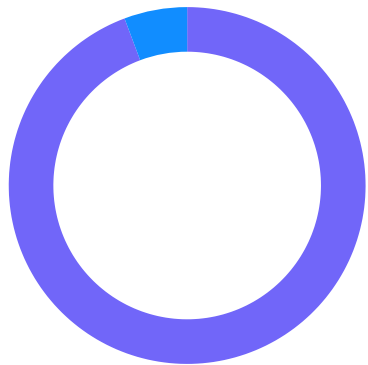


1M

Expense



Income

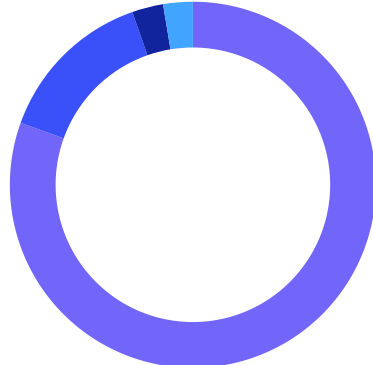


Component

Salary

Freelancig

Savings



Component

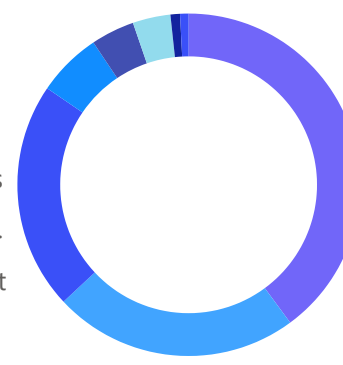
Liquid Cash

Mutual funds

Emergency ...

Fixed Deposit

Expense



Component

House Rent

Groceries ...

EMIs

Health

Leisure

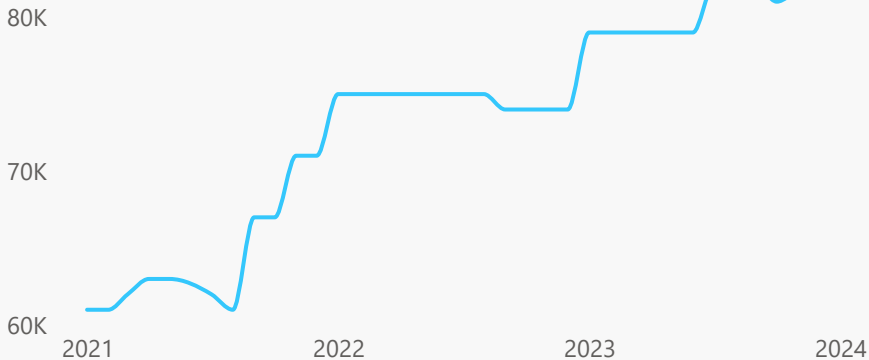
Shopping

Trevel

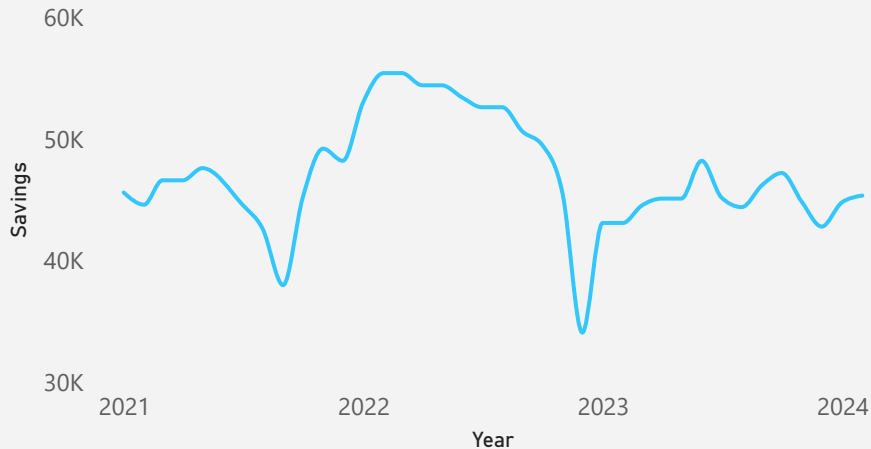
Other

Component	2021	2022	2023
Emergency Fund	₹ 18,000	₹ 15,000	
EMIs	₹ 42,200	₹ 78,000	₹ 1
Fixed Deposit	₹ 16,000	₹ 13,000	₹
Freelancig	₹ 25,000	₹ 56,000	₹
Groceries & Food	₹ 68,000	₹ 91,000	₹ 1
Health	₹ 11,000	₹ 22,000	₹
House Rent	₹ 1,22,000	₹ 1,52,000	₹ 1
Leisure	₹ 16,000	₹ 12,600	₹
Liquid Cash	₹ 3,97,800	₹ 5,05,900	₹ 4
Total	₹ 14,88,533	₹ 18,71,218	₹ 20

Income By Year



Savings by Year



Expense by Year

