

Madhav Ecommerce Sale Dashboard

State

All

Total Ammount

438K

Total Profit

37K

Total Quantity

5615

Avg Orders

121K

Quaters

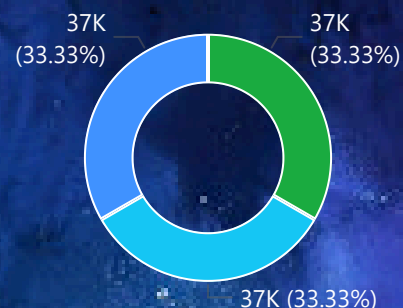
Qtr 1

Qtr 2

Qtr 3

Qtr 4

Sum of Profit by Month



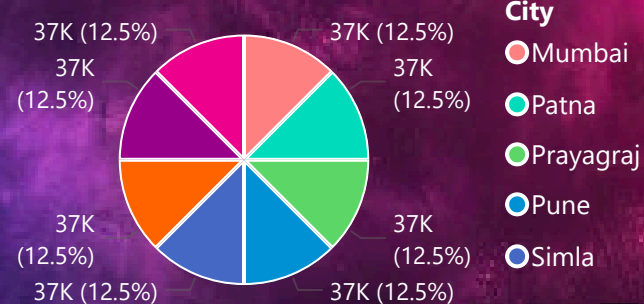
Order Date Month

October

November

December

Sum of Profit by City



City

Mumbai


Patna

Prayagraj

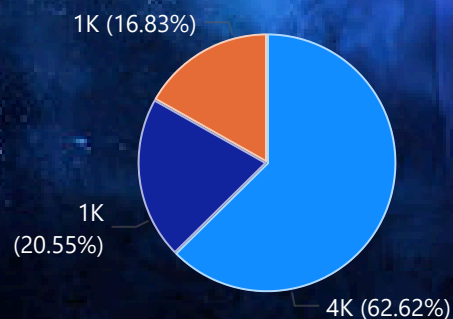
Pune

Simla

Sum of Amount by State



Sum of Quantity by Category



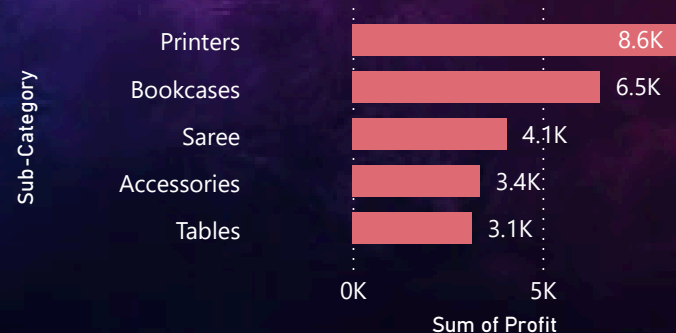
Category

Clothing

Electronics

Furniture

Sum of Profit by Sub-Category



Sub-Category

Printers

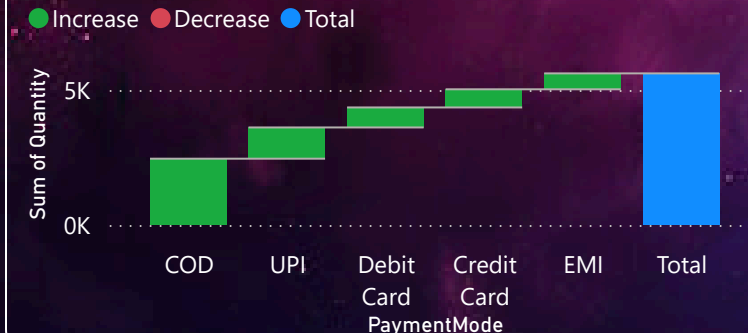
Bookcases

Saree

Accessories

Tables

Sum of Quantity by PaymentMode



Increase Decrease Total

Sum of Quantity

COD

UPI

Debit Card

Credit Card

EMI

Total

PaymentMode