

ROAD ACCIDENT ANALYSIS

Weather Conditions
All

Road Surface
All

Total CY Casualties

195.74K
-11.89%

Total CY Accidents

144.42K
-11.70%

CY Fatal Casualties

2.86K
-33.29%

CY Serious Casualties


27.05K
-16.18%

CY Slight Casualties

165.84K
-10.65%

Casualties by Vehicle Type


 Agriculture
399

 Bike
15610

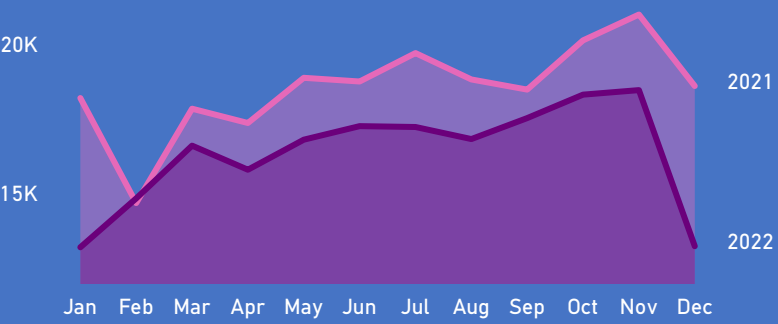
 Bus
6573

 Car
155804

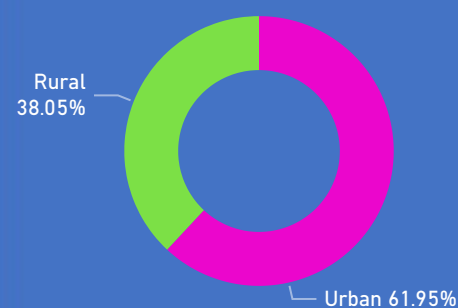
 Others
1446

 Van
15905

CY Casualties vs Previous Casualties Monthly Trend



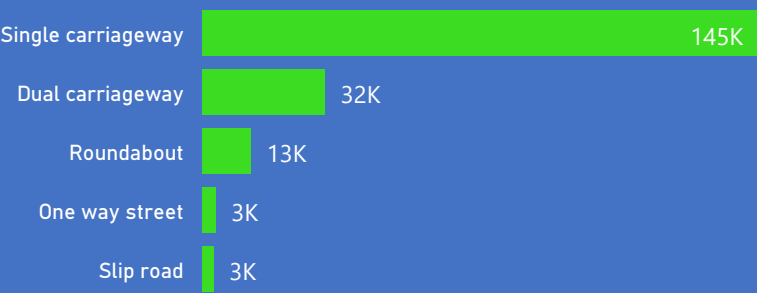
CY Casualties by Urban/Rural



Casualties by Location



CY Casualties by Road_Type



Casualties by Light Condition

