



# InfoTech Presence Insights

Apr 22

May 22

Jun 22

4/1/2022

6/19/2022

65.4%

Attendance %

9.1%

WFH %

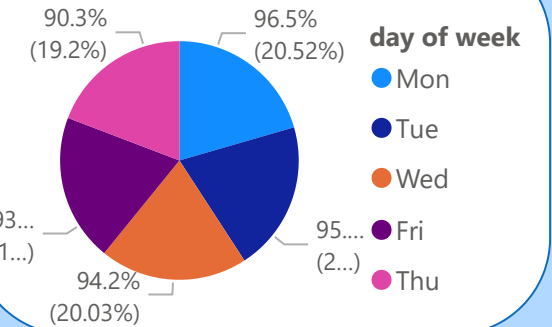
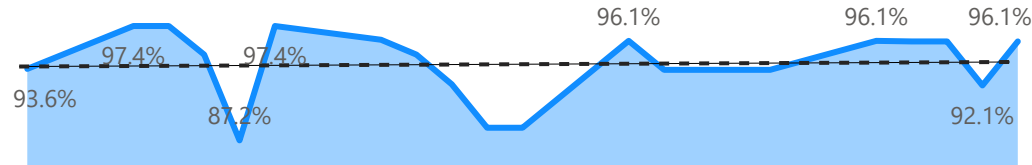
0.3%

SL %

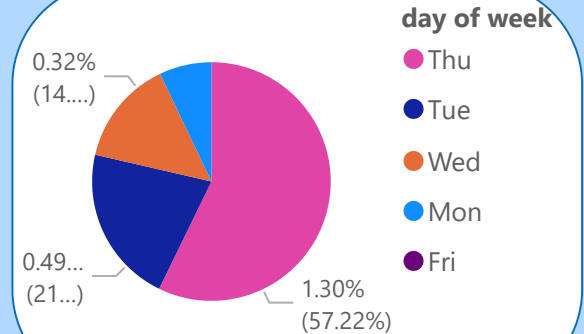
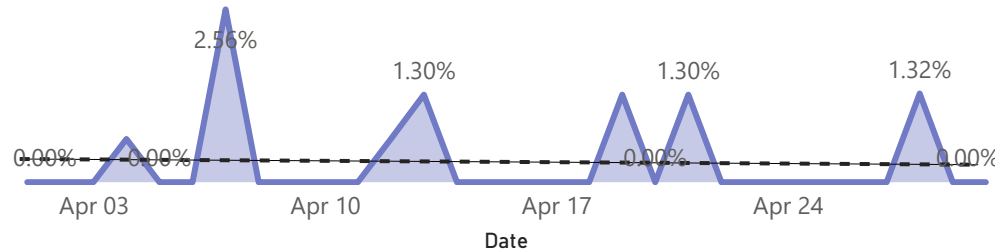
| Employee ID  | Attendance % | Present Days | WFH %       |
|--------------|--------------|--------------|-------------|
| Atq -426     | 31.3%        | 5            | 20.0%       |
| Atq -485     | 36.7%        | 11           | 100.0%      |
| Atq -404     | 50.0%        | 15           | 0.0%        |
| Atq -398     | 55.0%        | 33           | 9.1%        |
| Atq -331     | 56.7%        | 17           | 11.8%       |
| Atq -349     | 56.7%        | 17           | 0.0%        |
| Atq -393     | 57.4%        | 27           | 11.1%       |
| Atq -335     | 60.0%        | 36           | 2.8%        |
| Atq -403     | 60.0%        | 18           | 0.0%        |
| Atq -426     | 60.0%        | 18           | 0.0%        |
| <b>Total</b> | <b>65.4%</b> | <b>1525</b>  | <b>9.1%</b> |

| Employee ID  | Date                      | First Value |
|--------------|---------------------------|-------------|
| Atq -331     | Friday, April 01, 2022    | HPL         |
| Atq -331     | Saturday, April 02, 2022  |             |
| Atq -331     | Sunday, April 03, 2022    |             |
| Atq -331     | Monday, April 04, 2022    | WFH         |
| Atq -331     | Tuesday, April 05, 2022   | WFH         |
| Atq -331     | Wednesday, April 06, 2022 | PL          |
| Atq -331     | Thursday, April 07, 2022  | P           |
| <b>Total</b> |                           |             |

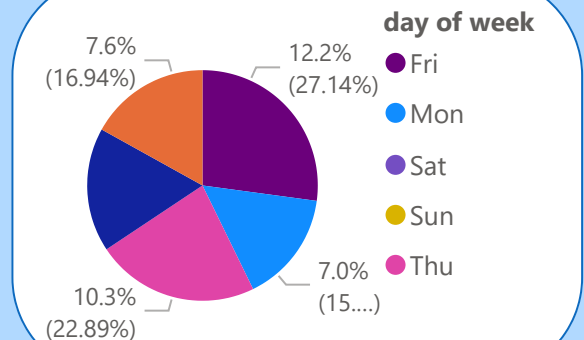
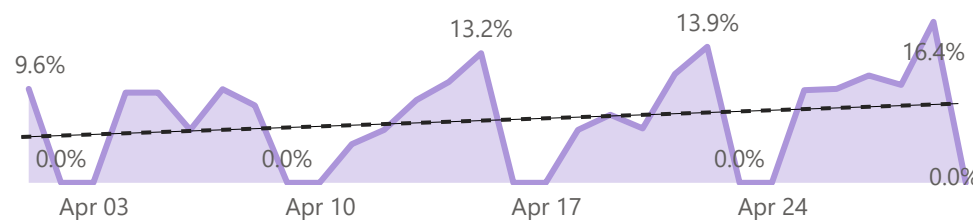
% of Attendance over time



% of SL over time



% of WFH over time



SL - Sick Leave, WFH - Work From Home