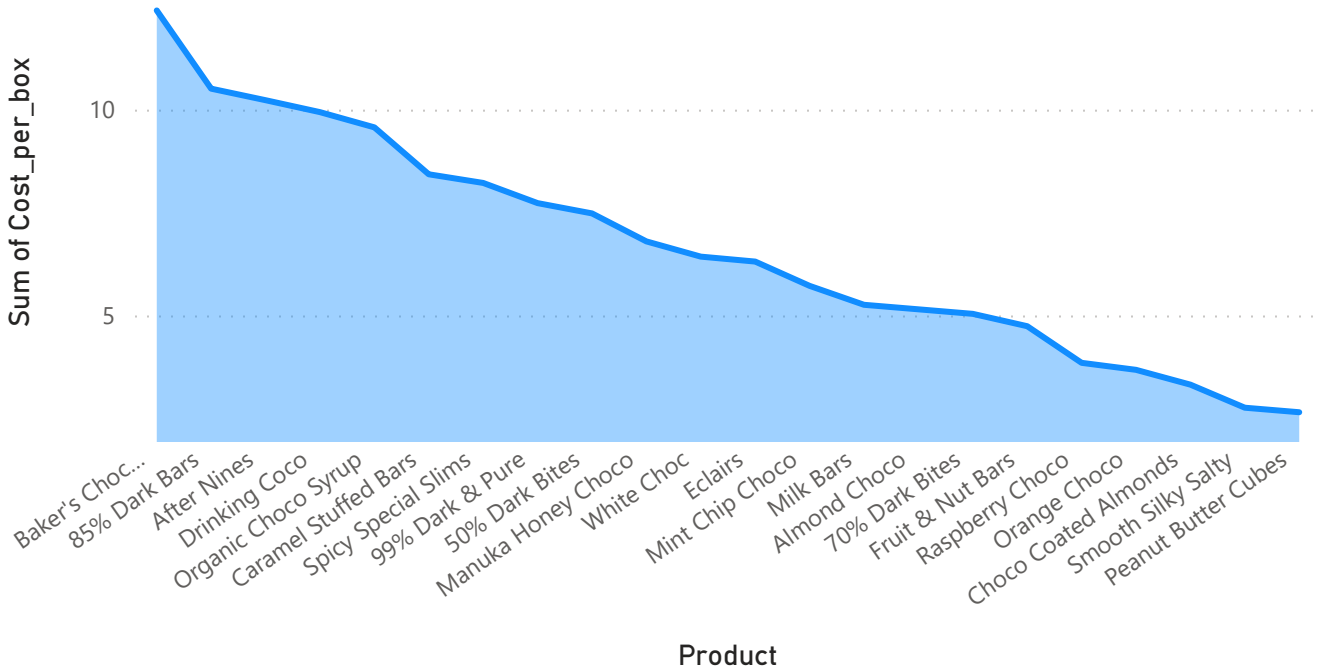
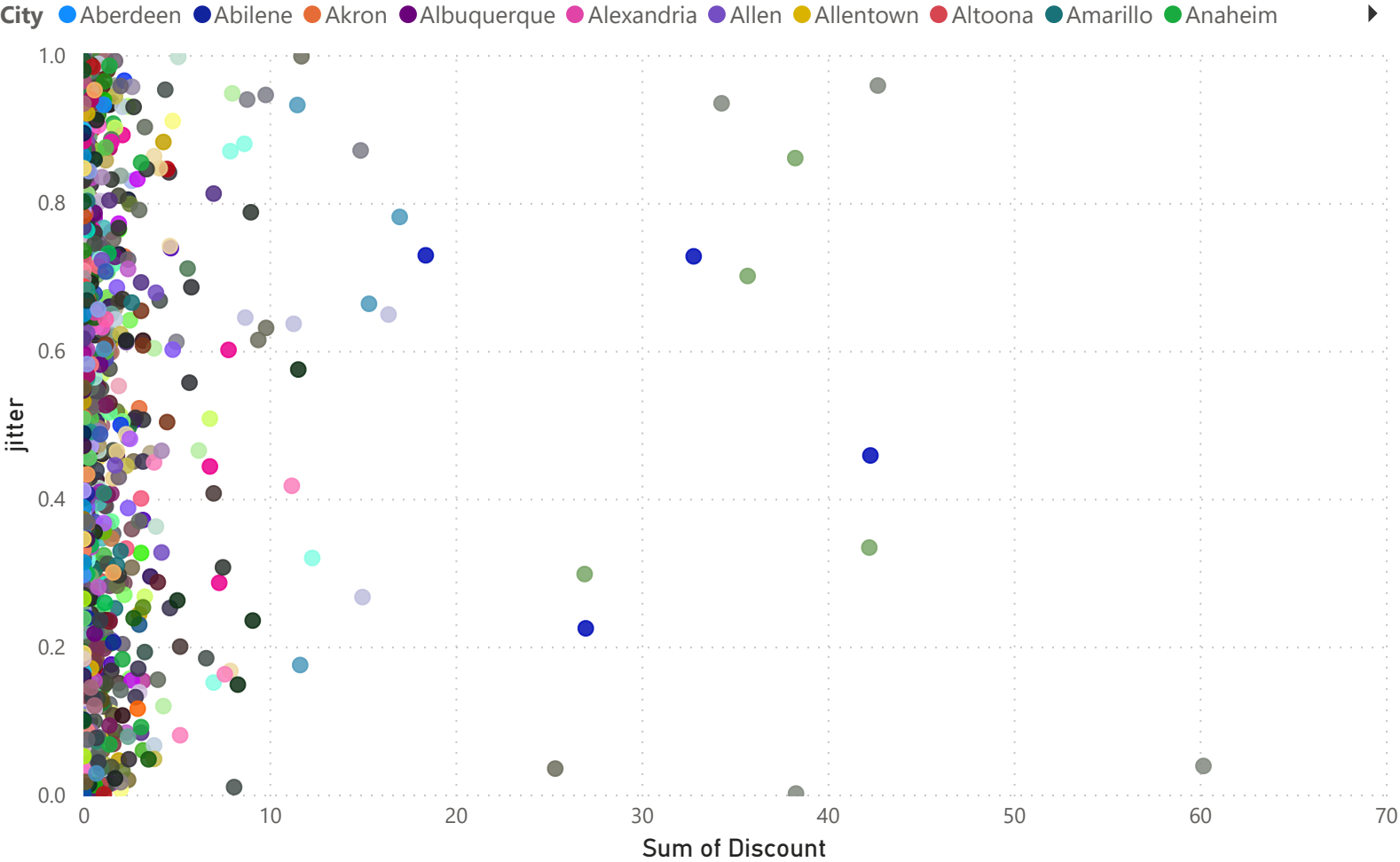


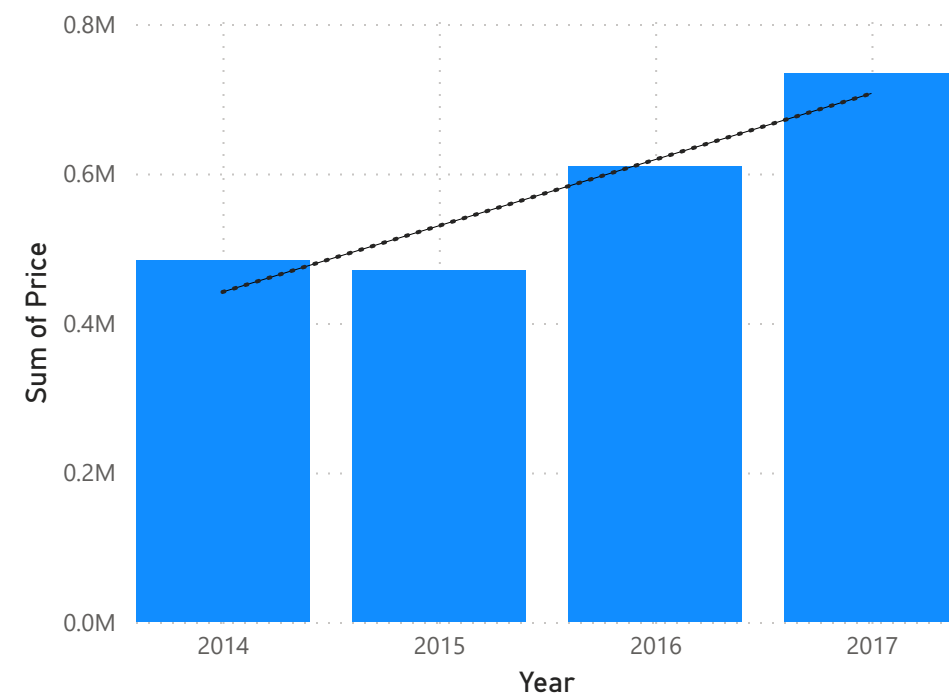
Sum of Cost\_per\_box by Product



Sum of Discount and jitter by Year and City



Sum of Price by Year



# Region Sum of Price



West	✗	7,25,457.82
South	↓	3,91,721.91
East	✗	6,78,781.24
Central	↓	5,01,239.89
Total		22,97,200.86

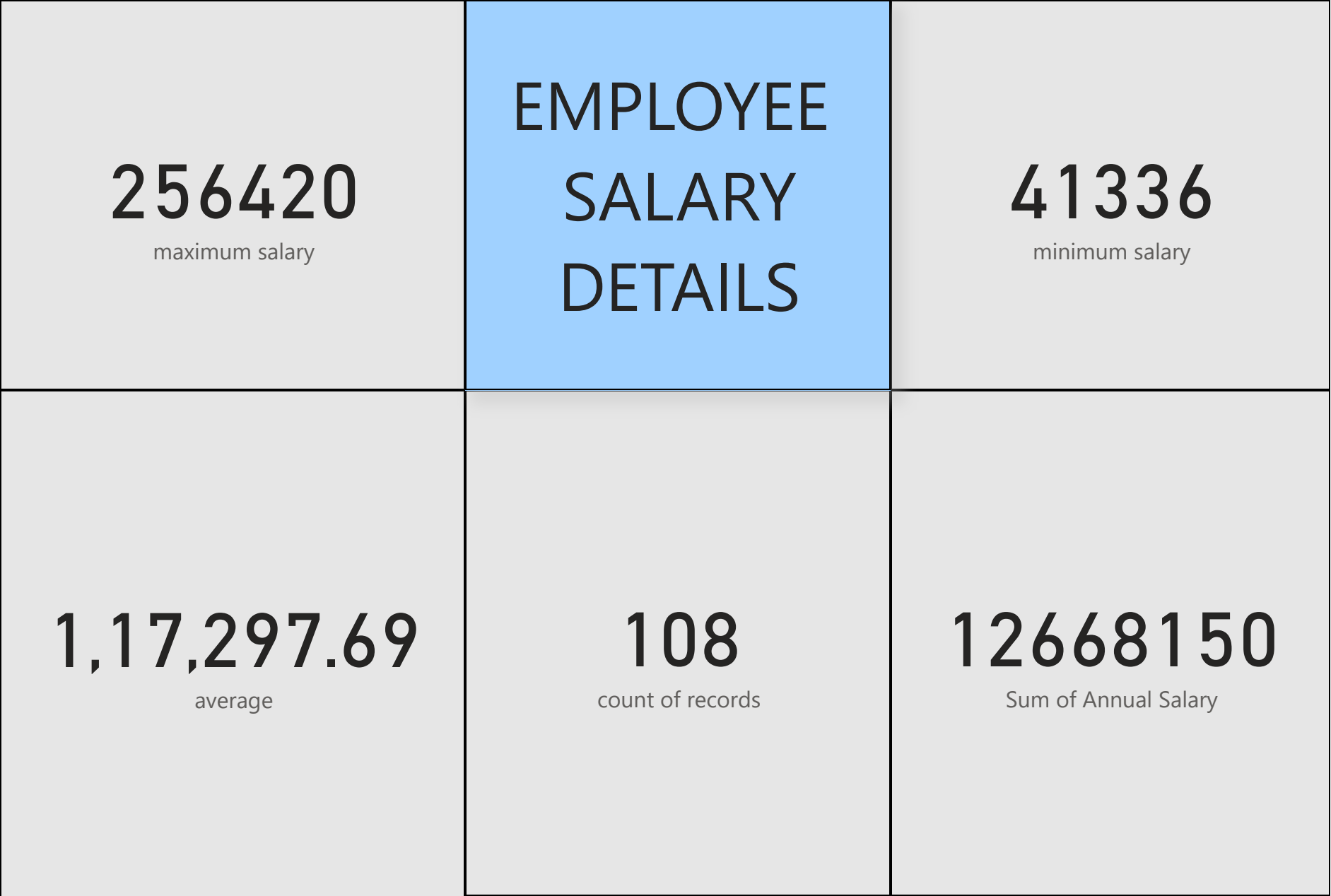
< >


# Region Sum of Price

Central	5,01,239.89
East	6,78,781.24
South	3,91,721.91
West	7,25,457.82
<b>Total</b>	<b>22,97,200.86</b>

< >

Full Name	Sum of Annual Salary
Abha Agarwal	109851
Achala Mediratta	97078
Ajay Kumar	55499
Aman Singh	69803
Amarjeet Kaur	167199
Amelia Salazar	119634
Amir Singh	122350
Anil Kant Mishra	231141
Anil Kumar Rathore	95409
Anil Singh Negi	120341
Anjali Pancholy	77203
Arvind Kaushik	151703
Asha Chandra	49998
Ashok Kumar	99989
Baldev Raj	48906
Baskar Sellaiya	146140
Bhagyalaxmi	86858
Blessy	186503
Darshna	114441
Dharmendra M. Nandanwar	64057
Dharmendra Sharma	59100
Dinesh Singh Chahal	199808
Govind Singh	74691
Harpal Shashikant Dave	166331
Harpal Singh	152239
Hem Chander	102043
Hemendra Singh	113135
Hussain	249270
Indraj Meena	189702
Jacob Manohar A.P.	119746
Total	12668150



 **Tip:** To make multiple edits fast, pause visual queries. You'll spend less time waiting for visuals to load. [Learn more](#)

Pause visuals

Don't show again



 Select or drag fields to populate this visual

