

BANK LOAN REPORT | SUMMARY



Summary

Overview

Details

STATE

All

GRADE

All

PURPOSE

All

Total Loan Applications

38.6K

MTD

4.3K

MOM

6.9%

Total Funded Amount

\$435.8M

MTD

\$54.0M

MOM

13.0%

Total Amount Received

\$473.1M

MTD

\$58.1M

MOM

15.8%

Avg Interest Rate

12.0%

MTD

12.4%

MOM

3.5%

Avg DTI

13.3%

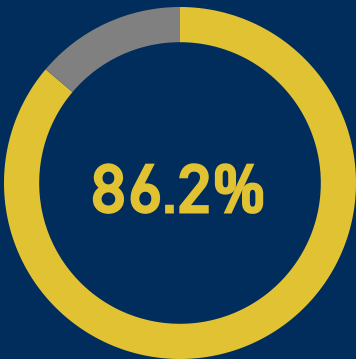
MTD

13.7%

MOM

2.7%

GOOD LOAN ISSUED



Good Loan Applications

33.2K

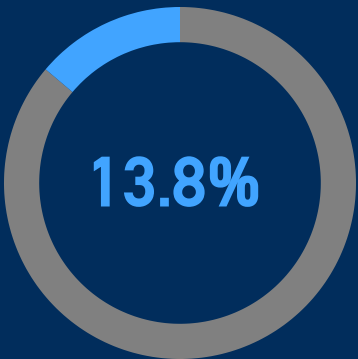
Good Loan Funded Amount

\$370.2M

Good Loan Received Amount

\$435.8M

BAD LOAN ISSUED



Bad Loan Applications

5.3K

Bad Loan Funded Amount

\$65.5M

Bad Loan Received Amount

\$37.3M

LOAN STATUS

Loan Status	Total Loan Applications	Total Funded Amount	Total Amount Received	MTD Funded Amount	MTD Received Amount	Average Interest Rate	Average DTI
Fully Paid	32145	\$35,13,58,350	\$41,15,86,256	\$4,13,02,025	\$4,78,15,851	11.64%	13.17%
Charged Off	5333	\$6,55,32,225	\$3,72,84,763	\$87,32,775	\$53,24,211	13.88%	14.00%
Current	1098	\$1,88,66,500	\$2,41,99,914	\$39,46,625	\$49,34,318	15.10%	14.72%
Grand Total	38576	\$43,57,57,075	\$47,30,70,933	\$5,39,81,425	\$5,80,74,380	12.05%	13.33%

BANK LOAN REPORT | OVERVIEW



Summary

Overview

Details

SELECT MEASURE

Total Loan Applicati... ▾

STATE

All ▾

GRADE

All ▾

Good vs Bad Loan

All ▾

Total Loan Applications

38.6K

MTD

4.3K

MOM

6.9%

Total Funded Amount

\$435.8M

MTD

\$54.0M

MOM

13.0%

Total Amount Received

\$473.1M

MTD

\$58.1M

MOM

15.8%

Avg Interest Rate

12.0%

MTD

12.4%

MOM

3.5%

Avg DTI

13.3%

MTD

13.7%

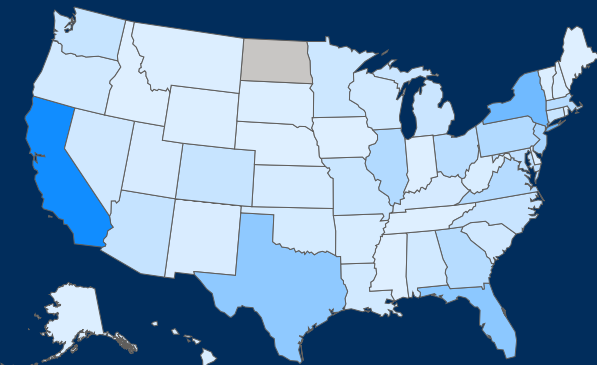
MOM

2.7%

Total Loan Applications by month

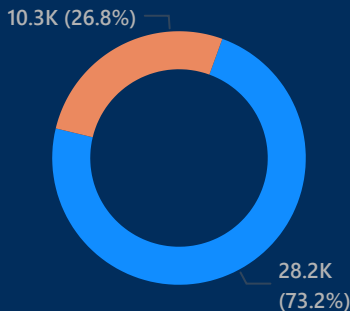


Total Loan Applications by State

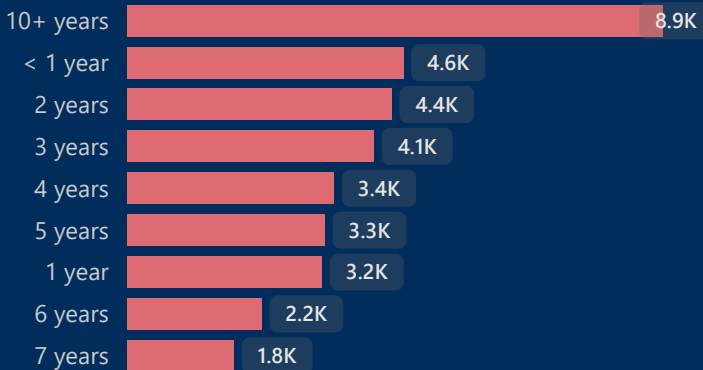


Total Loan Applications by Term

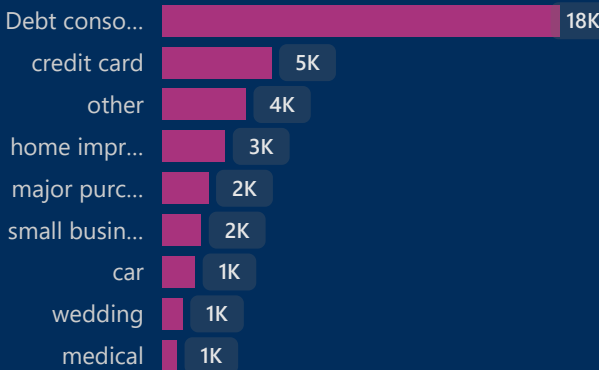
36 months 60 months



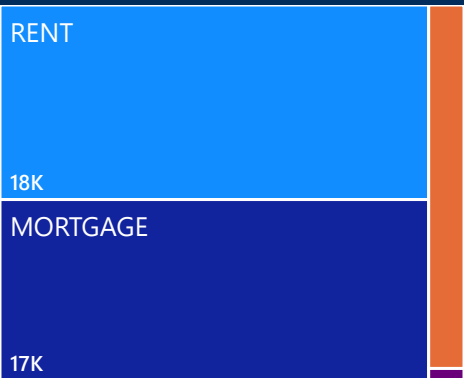
Total Loan Applications by Employee Length



Total Loan Applications by Purpose



Total Loan Applications by Home Ownership



BANK LOAN REPORT | DETAILS



Summary

Overview

Details

SELECT MEASURE

Total Funded Amount

STATE

All

GRADE

All

Good vs Bad Loan

All

Total Loan Applications

38.6K

MTD

4.3K

MOM

6.9%

Total Funded Amount

\$435.8M

MTD

\$54.0M

MOM

13.0%

Total Amount Received

\$473.1M

MTD

\$58.1M

MOM

15.8%

Avg Interest Rate

12.0%

MTD

12.4%

MOM

3.5%

Avg DTI

13.3%

MTD

13.7%

MOM

2.7%

Id	Purpose	Home Ownership	Grade	Sub Grade	Issue Date	Funded Amount	Int Rate	Installment	Amount Received
127213	Debt consolidation	MORTGAGE	A	A1	07 September 2021	\$2,000	0.07	61.87	\$2,219
130986	Debt consolidation	RENT	A	A1	07 October 2021	\$2,100	0.07	64.96	\$2,338
153022	home improvement	MORTGAGE	A	A1	07 November 2021	\$3,000	0.07	92.80	\$3,339
186499	other	MORTGAGE	A	A1	07 December 2021	\$1,000	0.07	30.94	\$1,111
196559	other	MORTGAGE	A	A1	08 January 2021	\$3,000	0.07	92.80	\$3,335
206181	car	RENT	A	A1	08 January 2021	\$3,500	0.07	108.27	\$3,863
220023	other	RENT	A	A1	08 January 2021	\$1,850	0.07	57.23	\$2,053
244029	Debt consolidation	MORTGAGE	A	A1	08 January 2021	\$800	0.07	24.84	\$813
251682	Debt consolidation	RENT	A	A1	08 February 2021	\$3,000	0.07	93.14	\$3,353
273445	vacation	OWN	A	A1	08 March 2021	\$2,000	0.07	62.10	\$2,012
281836	other	MORTGAGE	A	A1	08 March 2021	\$3,000	0.07	93.14	\$3,275
311591	credit card	RENT	A	A1	08 March 2021	\$725	0.07	22.51	\$777
332132	other	OWN	A	A1	08 April 2021	\$2,000	0.07	62.10	\$2,235
341833	wedding	OWN	A	A1	08 April 2021	\$1,000	0.07	31.05	\$1,118
347485	Debt consolidation	RENT	A	A1	08 May 2021	\$1,500	0.07	36.48	\$1,189
348006	medical	RENT	A	A1	08 May 2021	\$3,200	0.07	99.35	\$3,550
348208	medical	OWN	A	A1	08 May 2021	\$3,000	0.07	93.14	\$3,353
350262	moving	RENT	A	A1	08 June 2021	\$1,000	0.07	31.05	\$1,118
355680	other	OWN	A	A1	08 September 2021	\$1,000	0.07	31.05	\$1,118