

Cucumber Report

Sep 14, 2023, 11:54:59 AM

Start : Sep 14, 11:53:49.506 AM

End : Sep 14, 11:54:58.593 AM

Duration : 1 m 9.087 s

Features

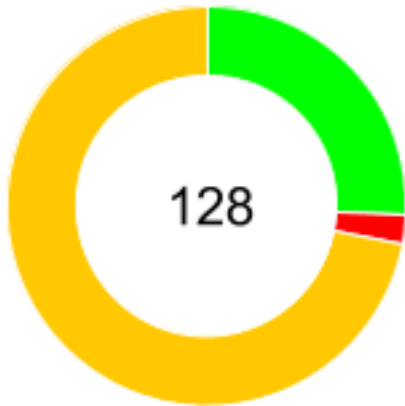
Scenarios

Steps

PASSED - 0
FAILED - 1
SKIPPED - 0

PASSED - 1
FAILED - 3
SKIPPED - 0

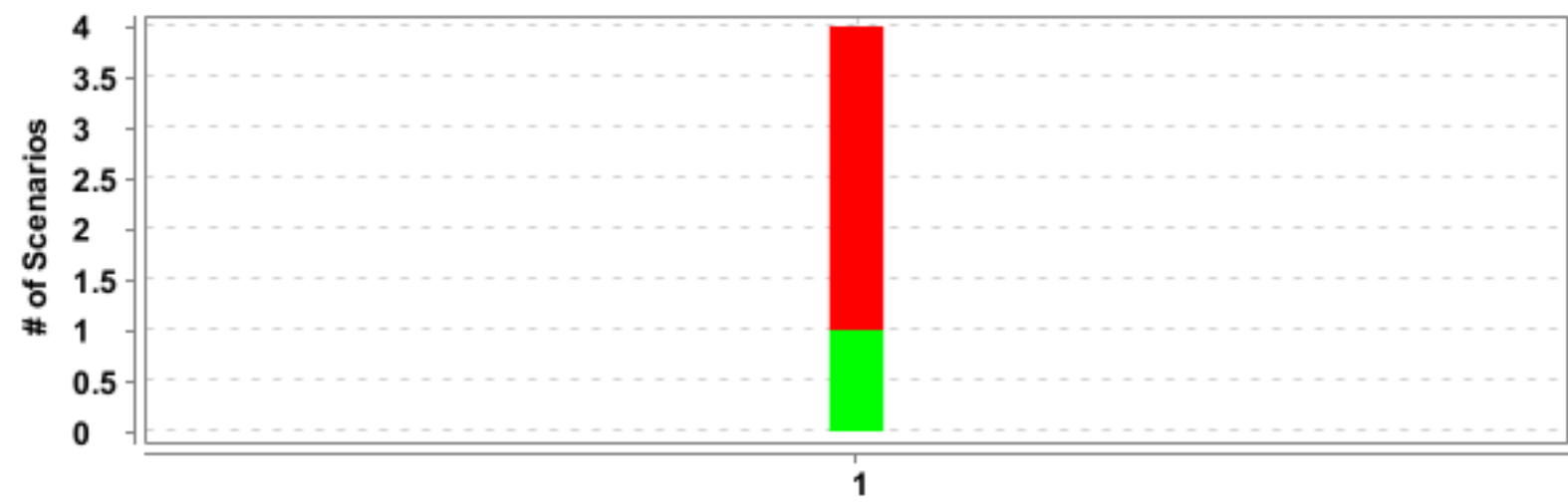
PASSED - 33
FAILED - 3
SKIPPED - 92



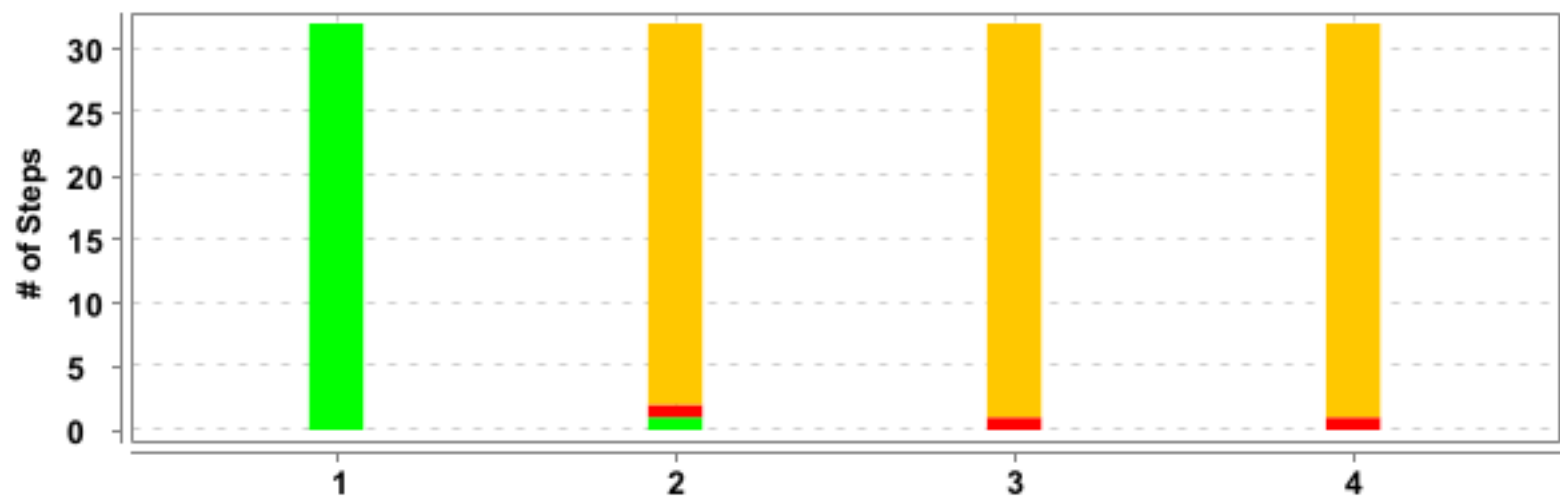
Feature		Scenario				Step			
Name	Duration	T	P	F	S	T	P	F	S
<u>Claim submit</u>	1 m 9.087 s	4	1	3	0	128	33	3	92

#	Feature Name	Scenario Name
1	<u>Claim submit</u>	<u>Submit a claim</u>
2		<u>Submit a claim</u>
3		<u>Submit a claim</u>

TAG	Scenario				Feature			
Name	T	P	F	S	T	P	F	S
@submitAClaim	4	1	3	0	1	0	1	0


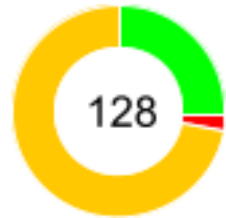


#	Feature Name	T	P	F	S	Duration
1	<u>Claim submit</u>	4	1	3	0	1 m 9.087 s



#	Feature Name	Scenario Name	T	P	F	S	Duration
1	<u>Claim submit</u>	<u>Submit a claim</u>	32	32	0	0	55.801 s
2		<u>Submit a claim</u>	32	1	1	30	11.179 s
3		<u>Submit a claim</u>	32	0	1	31	1.280 s
4		<u>Submit a claim</u>	32	0	1	31	0.795 s

Claim submit

<div>FAILED</div> <div>DURATION - 1 m 9.087 s</div>		<div>Scenarios</div> <div>Total - 4</div> <div>Pass - 1</div> <div>Fail - 3</div> <div>Skip - 0</div>	<div></div>	<div>Steps</div> <div>Total - 128</div> <div>Pass - 33</div> <div>Fail - 3</div> <div>Skip - 92</div>	<div></div>
<div>/ 11:53:49.506 AM // 11:54:58.593 AM /</div>					

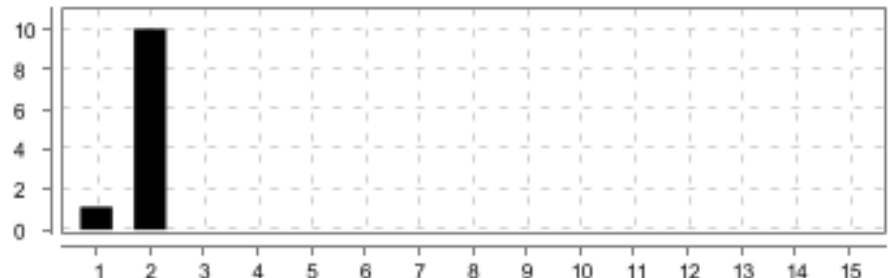

Submit a claim

<div>PASSED</div> <div>DURATION - 55.801 s</div>	<div></div>	<div>Steps</div> <div>Total - 32</div> <div>Pass - 32</div> <div>Fail - 0</div> <div>Skip - 0</div>	<div></div>
<div>/ 11:53:49.512 AM // 11:54:45.313 AM /</div>			
<div>Claim submit</div>			
<div>@submitAClaim</div>			

#	Step / Hook Details	Status	Duration
1	Given I am in Orange HRM web page	PASSED	7.661 s
2	Given I set the user name field with "Admin"	PASSED	0.528 s
3	And I set the password field with "admin123"	PASSED	0.050 s
4	When I click on the login button	PASSED	2.039 s
5	Then I must be in the Home Page	PASSED	1.549 s
6	When I click on the claim button	PASSED	2.313 s
7	Then I must be in the claim page	PASSED	0.019 s
8	When I click on submit claim button	PASSED	1.708 s
9	Then I must be in the submit claim page	PASSED	0.019 s
10	When I select the event "Accommodation" for the claim	PASSED	1.073 s
11	When I select the currency "Afghanistan Afghani" for the claim	PASSED	1.093 s
12	And I give some remarks like "I need the claim for my accommodation as I'm new here"	PASSED	1.082 s
13	And I click on the create claim button	PASSED	1.045 s
14	Then I must be in the add expenses page	PASSED	3.275 s
15	When I click on Add Expense	PASSED	2.047 s

#	Step / Hook Details	Status	Duration
16	And I select the expense type as "Accommodation"	PASSED	1.067 s
17	And I click on the calendar icon	PASSED	0.042 s
18	And I select the date as today	PASSED	1.034 s
19	And I give the total amount of expense "24"	PASSED	1.045 s
20	And I add a note like "Was a need"	PASSED	1.047 s
21	And I click on Save the expense	PASSED	1.044 s
22	When I click on Add Expense	PASSED	2.937 s
23	And I select the expense type as "Planned Surgery"	PASSED	1.074 s
24	And I click on the calendar icon	PASSED	0.032 s
25	And I select the date as today	PASSED	1.031 s
26	And I give the total amount of expense "23"	PASSED	1.047 s
27	And I add a note like "Had to get attended"	PASSED	1.056 s
28	And I click on Save the expense	PASSED	1.042 s
29	And I click on submit claim	PASSED	3.040 s
30	When I save my claim information and total expense	PASSED	1.065 s
31	And I click on my claims button	PASSED	1.556 s
32	Then The claim information and total expense must be correct	PASSED	11.128 s

Submit a claim

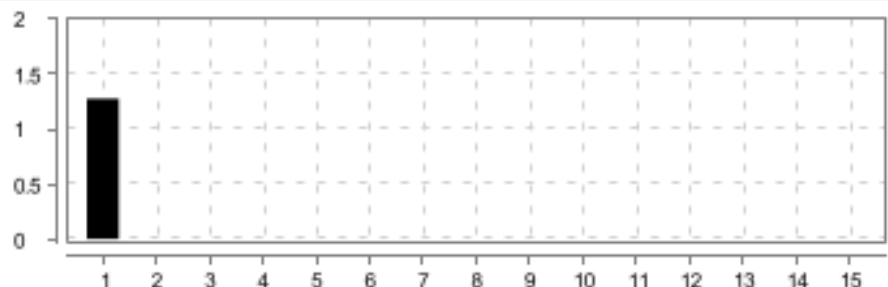
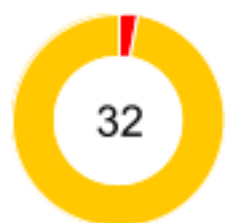
FAILED	DURATION - 11.179 s		Steps Total - 32 Pass - 1 Fail - 1 Skip - 30	
/ 11:54:45.322 AM // 11:54:56.501 AM /				
Claim submit				
@submitAclaim				

#	Step / Hook Details	Status	Duration
1	Given I am in Orange HRM web page	PASSED	1.147 s
2	Given I set the user name field with "Admin"	FAILED	10.027 s
	org.openqa.selenium.NoSuchElementException: no such element: Unable to locate element: {"method":"css selector","selector":"*[name='username']"} (Session info: chrome=116.0.5845.188) For documentation on this error, please visit: https://www.selenium.dev/documentation/webdriver/troubleshooting/errors#no-such-element-exception Build info: version: '4.11.0', revision: '040bc5406b'		

#	Step / Hook Details	Status	Duration
	<p>System info: os.name: 'Windows 10', os.arch: 'amd64', os.version: '10.0', java.version: '20.0.2' Driver info: org.openqa.selenium.chrome. ChromeDriver Command: [20fe73b01f2e8a223b74d74b520ea3ef, findElement {using=name, value=username}] Capabilities {acceptInsecureCerts: false, browserName: chrome, browserVersion: 116.0.5845.188, chrome: {chromedriverVersion: 116.0.5845.96 (1a3918166880..., userDataDir: C:\Users\PC\AppData\Local\T...}, fedcm:accounts: true, goog:chromeOptions: {debuggerAddress: localhost:51158}, networkConnectionEnabled: false, pageLoadStrategy: normal, platformName: windows, proxy: Proxy(), se:cdp: ws://localhost:51158/devtoo..., se:cdpVersion: 116.0.5845.188, setWindowRect: true, strictFileInteractability: false, timeouts: {implicit: 0, pageLoad: 300000, script: 30000}, unhandledPromptBehavior: dismiss and notify, webauthn:extension:credBlob: true, webauthn:extension:largeBlob: true, webauthn:extension:minPinLength: true, webauthn:extension:prf: true, webauthn:virtualAuthenticators: true} Session ID: 20fe73b01f2e8a223b74d74b520ea3ef</p> <p>at java.base/jdk.internal.reflect.DirectConstructorHandleAccessor.newInstance(DirectConstructorHandleAccessor.java:67) at java.base/java.lang.reflect.Constructor.newInstanceWithCaller(Constructor.java:500) at java.base/java.lang.reflect.Constructor.newInstance(Constructor.java:484) at org.openqa.selenium.remote.codec.w3c.W3CHttpResponseCodec.createException(W3CHttpResponseCodec.java:200) at org.openqa.selenium.remote.codec.w3c.W3CHttpResponseCodec.decode(W3CHttpResponseCodec.java:133) at org.openqa.selenium.remote.codec.w3c.W3CHttpResponseCodec.decode(W3CHttpResponseCodec.java:52) at org.openqa.selenium.remote.HttpCommandExecutor.execute(HttpCommandExecutor.java:191) at org.openqa.selenium.remote.service.DriverCommandExecutor.invokeExecute(DriverCommandExecutor.java:196) at org.openqa.selenium.remote.service.DriverCommandExecutor.execute(DriverCommandExecutor.java:171) at org.openqa.selenium.remote.RemoteWebDriver.execute(RemoteWebDriver.java:518) at org.openqa.selenium.remote.ElementLocation\$ElementFinder\$2.findElement(ElementLocation.java:165) at org.openqa.selenium.remote.ElementLocation.findElement(ElementLocation.java:59) at org.openqa.selenium.remote.RemoteWebDriver.findElement(RemoteWebDriver.java:355) at org.openqa.selenium.remote.RemoteWebDriver.findElement(RemoteWebDriver.java:349) at org.openqa.selenium.support.pagefactory.DefaultElementLocator.findElement(DefaultElementLocator.java:68) at org.openqa.selenium.support.pagefactory.internal.LocatingElementHandler.invoke(LocatingElementHandler.java:38) at jdk.proxy2/jdk.proxy2.\$Proxy23.sendKeys(Unknown Source) at pages.LoginPage.setUserNameTextBox(LoginPage.java:34) at stepDefinitions.LoginSteps.setUserName(LoginSteps.java:17) at ?.I set the user name field with "Admin"(file:///C:/Users/PC/Documents/Proyecto%20Final%20Certificacion%20II/Proyecto_Final_Certificacion_II/src/test/resources/Claim.feature:8) * Not displayable characters are replaced by '?'. </p>		
3	And I set the password field with "admin123"	SKIPPED	0.000 s
4	When I click on the login button	SKIPPED	0.000 s
5	Then I must be in the Home Page	SKIPPED	0.000 s
6	When I click on the claim button	SKIPPED	0.000 s
7	Then I must be in the claim page	SKIPPED	0.000 s
8	When I click on submit claim button	SKIPPED	0.000 s
9	Then I must be in the submit claim page	SKIPPED	0.000 s
10	When I select the event "Medical Reimbursement" for the claim	SKIPPED	0.000 s

#	Step / Hook Details	Status	Duration
11	When I select the currency "Albanian Lek" for the claim	SKIPPED	0.000 s
12	And I give some remarks like "I am in need of medical consult"	SKIPPED	0.000 s
13	And I click on the create claim button	SKIPPED	0.000 s
14	Then I must be in the add expenses page	SKIPPED	0.000 s
15	When I click on Add Expense	SKIPPED	0.000 s
16	And I select the expense type as "Fuel Allowance"	SKIPPED	0.000 s
17	And I click on the calendar icon	SKIPPED	0.000 s
18	And I select the date as today	SKIPPED	0.000 s
19	And I give the total amount of expense "56"	SKIPPED	0.000 s
20	And I add a note like "Ran out of gas"	SKIPPED	0.000 s
21	And I click on Save the expense	SKIPPED	0.000 s
22	When I click on Add Expense	SKIPPED	0.000 s
23	And I select the expense type as "Transport"	SKIPPED	0.000 s
24	And I click on the calendar icon	SKIPPED	0.000 s
25	And I select the date as today	SKIPPED	0.000 s
26	And I give the total amount of expense "78"	SKIPPED	0.001 s
27	And I add a note like "Needed to get to the nearest town"	SKIPPED	0.000 s
28	And I click on Save the expense	SKIPPED	0.000 s
29	And I click on submit claim	SKIPPED	0.000 s
30	When I save my claim information and total expense	SKIPPED	0.000 s
31	And I click on my claims button	SKIPPED	0.000 s
32	Then The claim information and total expense must be correct	SKIPPED	0.000 s

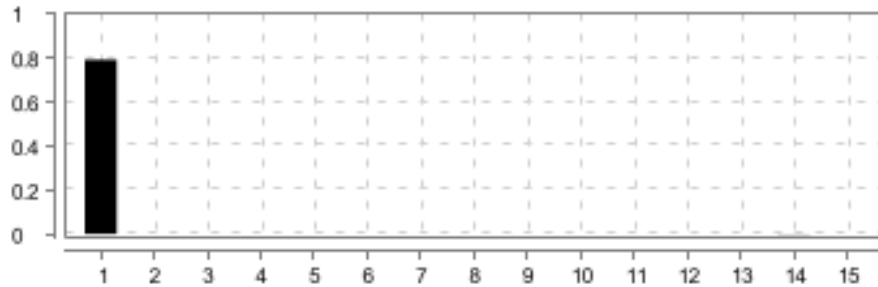
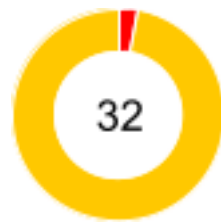
Submit a claim

FAILED	DURATION - 1.280 s		<div>Steps</div> <div>Total - 32</div> <div>Pass - 0</div> <div>Fail - 1</div> <div>Skip - 31</div>	
/ 11:54:56.511 AM // 11:54:57.791 AM /				
Claim submit				
@submitAClaim				

#	Step / Hook Details	Status	Duration
1	<p>Given I am in Orange HRM web page</p> <pre>org.openqa.selenium.WebDriverException: unknown error: failed to change window state to 'normal', current state is 'maximized' (Session info: chrome=116.0.5845.188) Build info: version: '4.11.0', revision: '040bc5406b' System info: os.name: 'Windows 10', os.arch: 'amd64', os.version: '10.0', java.version: '20.0.2' Driver info: org.openqa.selenium.chrome.ChromeDriver Command: [20fe73b01f2e8a223b74d74b520ea3ef, maximizeCurrentWindow {}] Capabilities {acceptInsecureCerts: false, browserName: chrome, browserVersion: 116.0.5845.188, chrome: {chromedriverVersion: 116.0.5845.96 (1a3918166880..., userDataDir: C:\Users\PC\AppData\Local\T...}, fedcm:accounts: true, goog:chromeOptions: {debuggerAddress: localhost:51158}, networkConnectionEnabled: false, pageLoadStrategy: normal, platformName: windows, proxy: Proxy(), se.cdp: ws://localhost:51158/devtoo..., se.cdpVersion: 116.0.5845.188, setWindowRect: true, strictFileInteractability: false, timeouts: {implicit: 0, pageLoad: 300000, script: 30000}, unhandledPromptBehavior: dismiss and notify, webauthn:extension:credBlob: true, webauthn:extension:largeBlob: true, webauthn:extension:minPinLength: true, webauthn:extension:prf: true, webauthn:virtualAuthenticators: true} Session ID: 20fe73b01f2e8a223b74d74b520ea3ef at java.base/jdk.internal.reflect.DirectConstructorHandleAccessor.newInstance(DirectConstructorHandleAccessor.java:67) at java.base/java.lang.reflect.Constructor.newInstanceWithCaller(Constructor.java:500) at java.base/java.lang.reflect.Constructor.newInstance(Constructor.java:484) at org.openqa.selenium.remote.codec.w3c.W3CHttpResponseCodec.createException(W3CHttpResponseCodec.java:200) at org.openqa.selenium.remote.codec.w3c.W3CHttpResponseCodec.decode(W3CHttpResponseCodec.java:133) at org.openqa.selenium.remote.codec.w3c.W3CHttpResponseCodec.decode(W3CHttpResponseCodec.java:52) at org.openqa.selenium.remote.HttpCommandExecutor.execute(HttpCommandExecutor.java:191) at org.openqa.selenium.remote.service.DriverCommandExecutor.invokeExecute(DriverCommandExecutor.java:196) at org.openqa.selenium.remote.service.DriverCommandExecutor.execute(DriverCommandExecutor.java:171) at org.openqa.selenium.remote.RemoteWebDriver.execute(RemoteWebDriver.java:518) at org.openqa.selenium.remote.RemoteWebDriver.execute(RemoteWebDriver.java:591) at org.openqa.selenium.remote.RemoteWebDriver.execute(RemoteWebDriver.java:595) at org.openqa.selenium.remote.RemoteWebDriver\$RemoteWebDriverOptions\$RemoteWindow.maximize(RemoteWebDriver.java:978) at stepDefinitions.CommonSteps.goToOrangeHRMPage(CommonSteps.java:11) at ?.I am in Orange HRM web page(file:///C:/Users/PC/Documents/Proyecto%20Final%20Certificacion%20II/Proyecto_Final_Certificacion_II/src/test/resources/Claim.feature:4) * Not displayable characters are replaced by '?'. </pre>	FAILED	1.277 s
2	Given I set the user name field with "Admin"	SKIPPED	0.000 s
3	And I set the password field with "admin123"	SKIPPED	0.000 s
4	When I click on the login button	SKIPPED	0.000 s
5	Then I must be in the Home Page	SKIPPED	0.000 s
6	When I click on the claim button	SKIPPED	0.000 s
7	Then I must be in the claim page	SKIPPED	0.000 s
8	When I click on submit claim button	SKIPPED	0.000 s
9	Then I must be in the submit claim page	SKIPPED	0.000 s
10	When I select the event "Travel Allowance" for the claim	SKIPPED	0.000 s
11	When I select the currency "Algerian Dinar" for the claim	SKIPPED	0.000 s
12	And I give some remarks like "My family has planned a trip to Bosnia"	SKIPPED	0.000 s

#	Step / Hook Details	Status	Duration
13	And I click on the create claim button	SKIPPED	0.000 s
14	Then I must be in the add expenses page	SKIPPED	0.000 s
15	When I click on Add Expense	SKIPPED	0.000 s
16	And I select the expense type as "Transport"	SKIPPED	0.000 s
17	And I click on the calendar icon	SKIPPED	0.000 s
18	And I select the date as today	SKIPPED	0.000 s
19	And I give the total amount of expense "78"	SKIPPED	0.000 s
20	And I add a note like "Needed to get to the nearest town"	SKIPPED	0.000 s
21	And I click on Save the expense	SKIPPED	0.000 s
22	When I click on Add Expense	SKIPPED	0.000 s
23	And I select the expense type as "Fuel Allowance"	SKIPPED	0.001 s
24	And I click on the calendar icon	SKIPPED	0.000 s
25	And I select the date as today	SKIPPED	0.000 s
26	And I give the total amount of expense "56"	SKIPPED	0.000 s
27	And I add a note like "Ran out of gas"	SKIPPED	0.000 s
28	And I click on Save the expense	SKIPPED	0.000 s
29	And I click on submit claim	SKIPPED	0.000 s
30	When I save my claim information and total expense	SKIPPED	0.000 s
31	And I click on my claims button	SKIPPED	0.000 s
32	Then The claim information and total expense must be correct	SKIPPED	0.000 s

Submit a claim

<div>FAILED</div> <div>DURATION - 0.795 s</div>		<div></div>	<div>Steps</div> <div>Total - 32</div> <div>Pass - 0</div> <div>Fail - 1</div> <div>Skip - 31</div>	<div></div>
<div>/ 11:54:57.798 AM // 11:54:58.593 AM /</div>				
<div>Claim submit</div>				
<div>@submitAClaim</div>				

#	Step / Hook Details	Status	Duration
1	Given I am in Orange HRM web page	FAILED	0.792 s

#	Step / Hook Details	Status	Duration
	<p>org.openqa.selenium.NoSuchWindowException: no such window: target window already closed from unknown error: web view not found (Session info: chrome=116.0.5845.188) Build info: version: '4.11.0', revision: '040bc5406b' System info: os.name: 'Windows 10', os.arch: 'amd64', os.version: '10.0', java.version: '20.0.2' Driver info: org.openqa.selenium.chrome.ChromeDriver Command: [20fe73b01f2e8a223b74d74b520ea3ef, maximizeCurrentWindow {}] Capabilities {acceptInsecureCerts: false, browserName: chrome, browserVersion: 116.0.5845.188, chrome: {chromedriverVersion: 116.0.5845.96 (1a3918166880..., userDataDir: C:\Users\PC\AppData\LocalT...}, fedcm:accounts: true, goog:chromeOptions: {debuggerAddress: localhost:51158}, networkConnectionEnabled: false, pageLoadStrategy: normal, platformName: windows, proxy: Proxy(), se:cdp: ws://localhost:51158/devtoo..., se:cdpVersion: 116.0.5845.188, setWindowRect: true, strictFileInteractability: false, timeouts: {implicit: 0, pageLoad: 300000, script: 30000}, unhandledPromptBehavior: dismiss and notify, webauthn:extension:credBlob: true, webauthn:extension:largeBlob: true, webauthn:extension:minPinLength: true, webauthn:extension:prf: true, webauthn:virtualAuthenticators: true} Session ID: 20fe73b01f2e8a223b74d74b520ea3ef</p> <p>at java.base/jdk.internal.reflect.DirectConstructorHandleAccessor.newInstance(DirectConstructorHandleAccessor.java:67) at java.base/java.lang.reflect.Constructor.newInstanceWithCaller(Constructor.java:500) at java.base/java.lang.reflect.Constructor.newInstance(Constructor.java:484) at org.openqa.selenium.remote.codec.w3c.W3CHttpResponseCodec.createException(W3CHttpResponseCodec.java:200) at org.openqa.selenium.remote.codec.w3c.W3CHttpResponseCodec.decode(W3CHttpResponseCodec.java:133) at org.openqa.selenium.remote.codec.w3c.W3CHttpResponseCodec.decode(W3CHttpResponseCodec.java:52) at org.openqa.selenium.remote.HttpCommandExecutor.execute(HttpCommandExecutor.java:191) at org.openqa.selenium.remote.service.DriverCommandExecutor.invokeExecute(DriverCommandExecutor.java:196) at org.openqa.selenium.remote.service.DriverCommandExecutor.execute(DriverCommandExecutor.java:171) at org.openqa.selenium.remote.RemoteWebDriver.execute(RemoteWebDriver.java:518) at org.openqa.selenium.remote.RemoteWebDriver.execute(RemoteWebDriver.java:591) at org.openqa.selenium.remote.RemoteWebDriver.execute(RemoteWebDriver.java:595) at org.openqa.selenium.remote.RemoteWebDriver\$RemoteWebDriverOptions\$RemoteWindow.maximize(RemoteWebDriver.java:978) at stepDefinitions.CommonSteps.goToOrangeHRMPPage(CommonSteps.java:11) at ?.I am in Orange HRM web page(file:///C:/Users/PC/Documents/Proyecto%20Final%20Certificacion%20II/Proyecto_Final_Certificacion_II/src/test/resources/Claim.feature:4)</p> <p>* Not displayable characters are replaced by '?'. </p>		
2	Given I set the user name field with "Admin"	SKIPPED	0.000 s
3	And I set the password field with "admin123"	SKIPPED	0.000 s
4	When I click on the login button	SKIPPED	0.000 s
5	Then I must be in the Home Page	SKIPPED	0.000 s
6	When I click on the claim button	SKIPPED	0.000 s
7	Then I must be in the claim page	SKIPPED	0.000 s
8	When I click on submit claim button	SKIPPED	0.000 s
9	Then I must be in the submit claim page	SKIPPED	0.000 s
10	When I select the event "Travel Allowance" for the claim	SKIPPED	0.000 s
11	When I select the currency "Algerian Dinar" for the claim	SKIPPED	0.000 s
12	And I give some remarks like "My family has planned a trip to Bosnia"	SKIPPED	0.000 s
13	And I click on the create claim button	SKIPPED	0.000 s

#	Step / Hook Details	Status	Duration
14	Then I must be in the add expenses page	SKIPPED	0.001 s
15	When I click on Add Expense	SKIPPED	0.000 s
16	And I select the expense type as "Planned Surgery"	SKIPPED	0.000 s
17	And I click on the calendar icon	SKIPPED	0.000 s
18	And I select the date as today	SKIPPED	0.000 s
19	And I give the total amount of expense "23"	SKIPPED	0.000 s
20	And I add a note like "Had to get attended"	SKIPPED	0.000 s
21	And I click on Save the expense	SKIPPED	0.000 s
22	When I click on Add Expense	SKIPPED	0.000 s
23	And I select the expense type as "Accommodation"	SKIPPED	0.000 s
24	And I click on the calendar icon	SKIPPED	0.000 s
25	And I select the date as today	SKIPPED	0.001 s
26	And I give the total amount of expense "24"	SKIPPED	0.000 s
27	And I add a note like "Was a need"	SKIPPED	0.000 s
28	And I click on Save the expense	SKIPPED	0.000 s
29	And I click on submit claim	SKIPPED	0.000 s
30	When I save my claim information and total expense	SKIPPED	0.000 s
31	And I click on my claims button	SKIPPED	0.000 s
32	Then The claim information and total expense must be correct	SKIPPED	0.000 s