

HR ANALYTICS DASHBOARD

Total Employee

1470

Attrition

237

Attrition Rate

16.12%

Active Employees

1233

Average Age

37

Associates
Degree

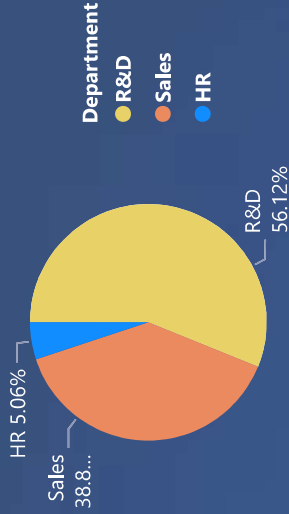
Bachelor's
Degree

Doctoral
Degree

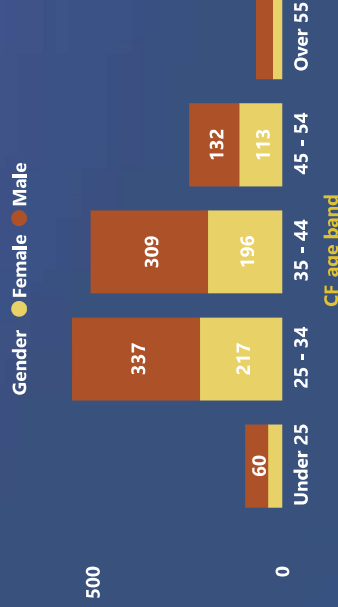
High School

Master's
Degree

Department wise Attrition



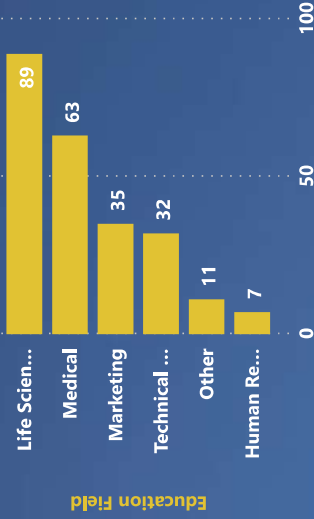
No of employee as per Age Group



Job Satisfaction Ratings

Job Role	1	2	3	4	Total
Healthcare Representative	26	38	129	172	365
Human Resources	10	32	39	52	133
Laboratory Technician	56	96	225	320	697
Manager	21	42	81	132	276
Manufacturing Director	26	64	147	152	389
Research Director	15	32	81	88	216
Research Scientist	54	106	270	380	810
Sales Executive	69	108	273	448	898
Sales Representative	12	42	81	92	227

Education Wise Attrition



Attrition Rate by Gender for different Age

Under 25 25-34 35-44 45-54 Over 55

