

HR ANALYTICS DASHBOARD

Associates
Degree

Bachelor's
Degree

Doctoral
Degree

High School

Master's
Degree

Total Employee

572

Attrition

99

Attrition Rate

17.31%

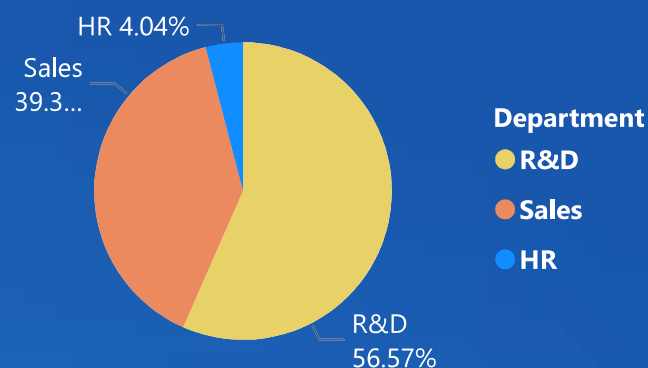
Active Employees

473

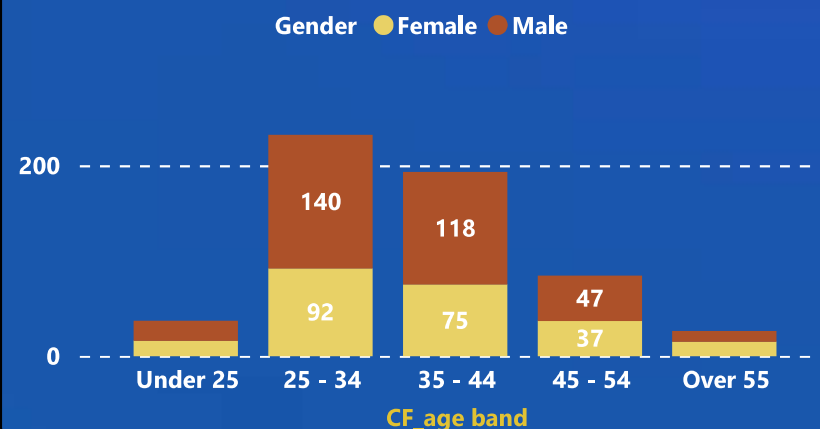
Average Age

36

Department wise Attrition



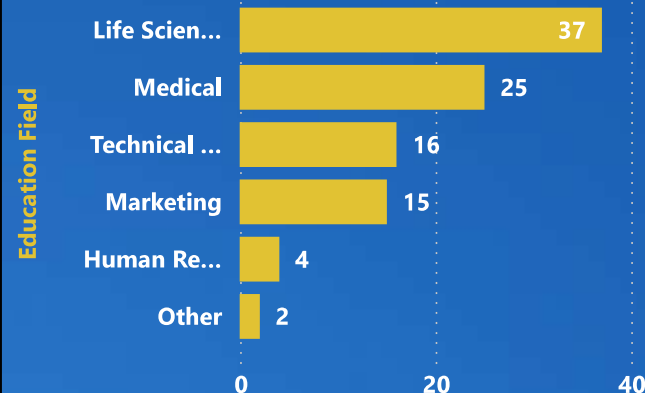
No of employee as per Age Group



Job Satisfaction Ratings

Job Role	1	2	3	4	Total
Healthcare Representative	11	14	36	72	133
Human Resources	5	14	12	24	55
Laboratory Technician	24	46	81	120	271
Manager	8	22	27	48	105
Manufacturing Director	8	34	51	48	141
Research Director	8	8	30	32	78
Research Scientist	21	58	114	136	329
Sales Executive	30	42	105	136	313
Sales Representative	3	18	27	44	92

Education Wise Attrition



Attrition Rate by Gender for different Age

